

FY 2007 LEGISLATIVE CAPITAL PLAN ANALYSIS

Commission on Government Forecasting and Accountability

April 2006 703 Stratton Building Springfield, Illinois 62706

Commission on Government Forecasting and Accountability

COMMISSION CO-CHAIRMEN

Senator Jeffrey M. Schoenberg Representative Terry R. Parke

SENATE HOUSE

Don Harmon Christine Radogno Steven Rauschenberger David Syverson Donne Trotter Mark H. Beaubien, Jr.
Frank Mautino
Robert Molaro
Richard Myers
Elaine Nekritz

EXECUTIVE DIRECTOR

Dan R. Long

DEPUTY DIRECTOR
Trevor J. Clatfelter

REVENUE MANAGER
Jim Muschinske

AUTHOR OF REPORT Lynnae Kapp

EXECUTIVE SECRETARY Donna K. Belknap

TABLE OF CONTENTS

FY 2007 Legislative Capital Plan Analysis

	PAGE
INTRODUCTION EXECUTIVE SUMMARY	i ii
EAECUTIVE SUMMART	11
FY 2007 RECOMMENDED CAPITAL APPROPRIATIONS	1
CAPITAL PROJECTS BY AGENCY	2
Agriculture	3
Capital Development Board	3
Central Management Services	3
Commerce and Economic Opportunity	3
Environmental Protection Agency	4
Illinois Finance Authority	4
Board of Higher Education	4
Military Affairs	5
Natural Resources	5
State Police	5
Transportation	6
FY 2007 BUDGET BOOK REVIEW	7
Topics:	7
Debt Responsibility and Transparency	7
School Construction Update	9
Metropolitan Pier and Exposition Authority	11
Illinois State Toll Highway Authority	13
State Debt:	15
Authorization	15
Bond Sales	17
Debt Outstanding	18
Debt Service	19
Appropriations	23

APPENDICES

Appendix I: Pension Obligation Bond Payment Changes

Appendix II: FY 2007 New Appropriations Appendix III: FY 2007 Reappropriations

INDEX OF CHARTS AND TABLES

		<u>PAGE</u>
Table 1	FY 2006 Capital Program Appropriations	1
Table 2	FY 2007 Capital Program Requested Appropriations	1
Table 3	FY 2007 Capital Development Board: Requested Appropriations	2
Table 4	General Obligations Authorization Levels	15
Table 5	Build Illinois Authorization Levels	15
Table 6	Status of G.O. and Build Illinois Bonds	16
Table 7	General Obligation Debt Service by Fund	20
Table 8	Pension Obligation Bond Debt Service	21
Chart 1	State-Supported Bond Sales	17
Chart 2	State-Supported Principal Outstanding	18
Chart 3	General Obligation Debt Service	19
Chart 4	State-Issued Revenue Debt Service	22
Chart 5	General Obligation Appropriations	23
Chart 6	FY 2007 G.O. Appropriations: By Bond Fund	24
Chart 7	FY 2007 G.O. Appropriations: New vs. Reappropriations	25
Chart 8	New Appropriations vs. Reappropriations of Combined Bond Funds	26

INTRODUCTION

State statute requires the Office of Management and Budget to prepare and submit an assessment of the State's capital needs both current and five years forward (20 ILCS 3010/1). This is presented as part of the Governor's Budget. The Commission on Government Forecasting and Accountability, in turn, is statutorily required to submit a 5-year capital plan analysis based on this information by the first Wednesday of April each year (25 ILCS 155/3).

The Capital Plan Analysis is divided into two sections. The first part of the report uses the Governor's five-year capital expenditure plan, which lists projects to be funded from the FY 2007 appropriation request. This analysis is based on what is contained in the expenditure plan of the budget book and the Office of Management and Budget's proposed legislation. It is used as a basis for looking at the Governor's project priorities and should provide insight into what can be expected to occur if the Governor's budget recommendation is approved.

The second part of the report looks at how the Governor's FY 2007 recommended capital plan would affect the State's bonded indebtedness. It details the General Obligation and Build Illinois bond authorization available, the level of proposed bond sales, future debt issuance, and annual debt service. This report also shows the Governor's recommended appropriations for State capital needs. Although the FY 2003 Pension Obligation Bonds are not a part of the Capital Budget, they will be noted throughout the report since they impact the State's debt.

EXECUTIVE SUMMARY

- Current General Obligation (G.O) bond authorization is \$16.927 billion, with approximately \$2.619 billion unissued since January 31, 2006, while approximately \$686.8 million of Build Illinois' \$3.806 billion bond authorization remains unissued.
- The FY 2007 budget request for the capital program includes new appropriations of \$3.701 billion and reappropriations of \$7.884 billion. New appropriations represent 31.9% of the \$11.585 billion requested for FY 2007.
- The \$351 million in School Construction Funds proposed by the Governor would be part of a two-year plan, which includes a \$149 million supplemental in FY 2006. Authorization would have to be increased for the sale of additional bonds for school construction and an additional funding source may be needed.
- The Governor has proposed a 6-year \$3.3 billion Road Program, of which \$2.3 billion would be paid for by G.O. Transportation A bond sales, starting with a \$250 million supplemental in FY 2006 and a \$600 million appropriation in FY 2007. Also proposed is a 4-year \$425 million Mass Transportation program paid for from Transportation B bond funds, with a \$100 million FY 2006 supplemental and a \$102.2 million FY 2007 appropriation. Authorization would have to be increased for these programs.
- To date, the State has sold \$625 million in G.O. bonds for FY 2006 with an expected \$300 million sale in April for a total of \$925 million. Build Illinois bond sales will equal approximately \$200 million in FY 2006 with the first sale of \$65 million in March. The Governor's Capital Plan projects G.O. bond sales in FY 2007 of \$982 million and Build Illinois bond sales of \$275 million.
- As of January 31, 2006, the State had \$18.3 billion in General Obligation principal debt outstanding, estimated to be \$20.3 billion by the end of FY 2006. The Office of Management and Budget projects G.O. principal outstanding for FY 2007 to be approximately \$19.7 billion. State-Issued Revenue Bonds, which include Build Illinois and Civic Center bonds, have \$2.4 billion in outstanding debt for FY 2006, which will decrease to \$2.3 billion in FY 2007.
- Debt service for the G.O. portion of the capital program is expected to increase from an estimated \$1.153 billion in FY 2006 to \$1.193 billion in FY 2007. This is an increase of \$40 million or 3.5% in debt service payments. With Pension Obligation bond debt service included, FY 2006 payments will be \$1.649 billion and FY 2007 payments will be \$1.689 billion, an increase of \$40 million, or 2.4%.
- New appropriations from G.O. bond funds would total \$1.289 billion, the highest being for Transportation A (\$600.0 million) and School Construction (\$351.0 million). Transportation B would receive \$102.2 million, Capital Facilities \$65.1 million, and Coal and Other Energy Development \$7 million. There would be no new appropriations for Anti-Pollution projects.

FY 2007 RECOMMENDED CAPITAL APPROPRIATIONS

This section of the report is based on the Governor's five-year capital expenditure plan. Instead of using the Capital Budget released by the Governor's Office, the Commission used appropriations from the legislation introduced to implement the plan (HB 5740 and SB 3100 as introduced are identical). The capital projects are paid from several sources, such as bond funds, various revenue funds, and Federal/Trust funds. Bond funds used for FY 2007 include: Build Illinois, Capital Development, School Construction, Anti-Pollution, Coal Development and Transportation A and B funds. Table 2 shows the FY 2007 budget request for the capital program, which includes new appropriations of \$3.701 billion and reappropriations of \$7.884 billion, for a total of \$11.585 billion. The following tables breakout the amount of appropriations by fund type for FY 2006 and FY 2007:

TABLE 1: FY 2006 CAPITAL PROGRAM APPROPRIATIONS (\$ Millions)			
	NEW		
FUND TYPE	<i>APPROPRIATIONS</i>	REAPPROPRIATIONS	TOTAL
Bond	1,413.0	2,478.1	3,891.1
Revenue	2,172.5	3,097.2	5,269.7
Federal/Trust	175.4	349.7	525.1
TOTAL	3,760.9	5,925.0	9,685.9

FY 2006 figures per the Governor's FY 2007 Capital Plan.

TABLE 2: FY 2007 CAPITAL PROGRAM REQUESTED APPROPRIATIONS (\$ Millions)				
	NEW			
FUND TYPE	APPROPRIATIONS	REAPPROPRIATIONS	TOTAL	
Bond 1,288.9		3,334.9	4,623.8	
Revenue 2,251.6		4,131.8	6.383.4	
Federal/Trust 160.4		417.1	577.5	
TOTAL	3,700.9	7,883.8	11,584.7	

Source: HB 5740 and SB 3100

The current FY 2006 new appropriations of \$3.761 billion represent 38.8% of the \$9.686 billion total capital appropriation request. Approximately \$3.701 billion, or 31.9%, of the \$11.585 billion requested for FY 2007 represents new appropriations for renovation or construction projects.

There have been no new appropriations requested from the General Revenue Fund since FY 2004.

The budget request for appropriations to the Capital Development Board (CDB) for capital projects, including new appropriations and reappropriations, totals \$1.088 billion from the following funds:

TABLE 3: FY 2007 CAPITAL DEVELOPMENT BOARD REQUESTED APPROPRIATIONS (\$ Millions)			
FUND TYPE	NEW APPROPRIATIONS	REAPPROPRIATIONS	TOTAL
Capital Development	\$0.3	\$514.2	\$514.5
School Construction	351.0	89.7	440.7
Build Illinois Bond	0.0	129.1	129.1
Asbestos Abatement	0.0	1.5	1.5
Tobacco Settlement	0.0	2.3	2.3
TOTAL	\$351.3	\$736.8	\$1,088.1

Approximately \$351.3 million, or 32.3%, of the \$1.088 billion requested for the CDB for FY 2007 represents new appropriations for the renovation or construction of facilities. The only new appropriations for the CDB are from the Capital Development Fund (\$0.3 million), and the School Construction Fund (\$351 million). The remainder of the Governor's request of new appropriations would be appropriated to specific agencies. In FY 2006 actual appropriations for CDB equaled \$692.5 million, including \$355.7 million in new appropriations.

CAPITAL PROJECTS BY AGENCY

The projects in this section are only those for which a <u>new appropriation</u> is being sought (reappropriations are not listed). For a complete list of new appropriations and reappropriations, per introduced HB 5740 and SB 3100, see Appendices II and III, respectively. Below are selected new capital projects receiving bond fund proceeds, listed by agency. Due to the changes in format of the Capital Budget presented by the Office of Management and Budget, the appropriations as they are to be spent over the five-year plan are not available. Therefore, the amounts presented (listed in \$1.0 million increments) will be the <u>total</u> required appropriations through FY 2011, in one lump sum. Some of the appropriation requests for these projects represent the entire cost of the project; for others, however, only a portion of the total amount recommended will be spent in FY 2007.

Agriculture

The Governor's capital budget request of \$0.8 million from the Agriculture Premium Fund is for various maintenance, repairs and construction projects at both the Springfield and DuQuoin State Fairgrounds.

Capital Development Board (CDB)

The Governor is requesting \$351.0 million in School Construction Funds for grants to schools and \$0.3 million in Capital Development funds for improving energy efficiency for the Capital Development Board. The \$351 million in School Construction Funds proposed by the Governor would be part of a two-year plan, which includes a \$149 million supplemental in FY 2006. Authorization would have to be increased for the sale of additional bonds for school construction and an additional funding source may be needed. For more information on the School Construction Program and its funding, see pages 10-11.

Central Management Services (CMS)

The Governor's recommendation of \$23.0 million in new appropriations for CMS comes entirely from the Capital Development Fund, with the main projects listed below:

	FY 2007
PROGRAMS (\$ millions)	Total thru FY 2011
Timekeeping and Payroll System	\$10.0
• Information Technology infrastructure, including hardware/equipment	nt 10.0
 Renovating State-owned property 	2.0
• Expand/renovate Bio-Safety Laboratory for Dept. of Public Health	1.0

Commerce and Economic Opportunity (DCEO)

The \$103.0 million in new appropriations for DCEO comes primarily from the Build Illinois Bond Fund (\$92.0 million), while the remaining appropriations come from the Coal Development Fund (\$7.0 million) and the Port Development Revolving Loan Fund (\$4.0 million).

	FY 2007
PROGRAMS (\$ millions)	Total thru FY 2011
Statewide: Prime Sites grants for economic development infrastructu	ire \$25.0
• Statewide: grants for Illinois Renewable Fuels Development	25.0
• Statewide: grants for Brownfield sites	15.0
 Illinois Science and Technology Park 	15.0
 Argonne National Lab: Advanced Protein Crystallization Facility 	7.0
 Statewide: Coal Demonstration Program 	5.0
• Statewide: Port Development Revolving Loan Program grants	4.0
Fermi National Accelerator Lab	3.0
• Statewide: for the development of other forms of energy	2.0
• IL Institute of Technology: Biomedical Research Complex	2.0

Environmental Protection Agency (EPA)

The Environmental Protection Agency would receive a total \$244.6 million, of which \$223.0 million would come from the Water Revolving Fund and \$21.6 million from the Build Illinois Bond Fund for the following programs:

	FY 2007
PROGRAMS (\$ millions)	Total thru FY 2011
 Statewide: Water Pollution Control Revolving Loan Program 	\$160.0
Statewide: Drinking Water Loan Program	63.0
• Statewide: grants to State agencies for environment and natural resource	es 16.6
• Statewide: River Edge Redevelopment Zones (brownfields redevelopment	ent) 5.0

Illinois Finance Authority

The Illinois Finance Authority would receive \$500,000 for loans to fire departments and protection districts from the Fire Truck Revolving Loan Fund.

Board of Higher Education (BHE)

The FY 2007 capital plan budget submitted by the Governor recommends \$80.0 million in new capital appropriations to BHE, \$50.0 million from the Build Illinois Bond Fund and \$30.0 million from CDF. The composition of BHE's capital budget is slightly different from that of the other State agencies. Portions of higher education's maintenance projects are funded through a Capital renewal program for repairs and maintenance, which allocates amounts statewide to the various State universities and the Illinois Community College Board (ICCB). The Enhanced Construction Program for ICCB, which will receive \$50.0 million, is an initiative to upgrade or replace temporary facilities that have outlived their useful life. The remaining \$30.0 million will go in lump sums to the ICCB and various State universities for miscellaneous capital improvements, in the amounts shown below:

	FY 2007
PROGRAMS (\$ millions)	Total thru FY 2011
• Statewide: Illinois Community College Board: construction program	\$50.0
Statewide: Illinois Community College Board	9.1
 University of Illinois, Urbana-Champaign 	6.2
 University of Illinois, Chicago 	4.2
 Southern Illinois University, Carbondale 	2.4
Northern Illinois University	1.7
Illinois State University	1.5
Western Illinois University	1.2
• Southern Illinois University, Edwardsville	1.1
Eastern Illinois University	0.8
Northeastern Illinois University	0.6
Chicago State University	0.5
 University of Illinois, Springfield 	0.3
 Governors State University 	0.3

Military Affairs (DMA)

The Governor is requesting \$0.2 million for the Department of Military Affairs from the Illinois National Guard Armory Construction Fund for land acquisition and to construct parking facilities statewide.

Natural Resources

The Department of Natural Resources would receive almost \$83.0 million in new appropriations under the Governor's capital plan, from various bond, federal/state trust funds and revenue funds. This amount includes \$10.0 million from the Capital Development Fund, \$7.4 million in federal/state trust funds, and an additional \$65.6 million from specific natural resource-related funds, such as: the Park & Conservation Fund, Wildlife & Fish Fund, State Boating Act Fund, Natural Areas Acquisition Fund, Open Space Land Acquisition & Development Fund, and Land & Water Recreation Fund, to name a few. Some of the big-ticket programs are listed below:

	FY 2007
PROGRAMS (\$ millions)	Total thru FY 2011
 Natural Areas and Open Space Land Acquisition 	\$28.0
 Dedicated Hunting and Fishing lands 	15.0
 Illinois River Basin Conservation Reserve Enhancement Program 	10.0
 Abandoned Mines (State & Federal) 	7.5
 Outdoor Recreation Programs 	6.2
 Parks and Trails (bike, recreational, snowmobile, & off-highway vehi 	icles) 6.2
• Wildlife Conservation and Restoration (State & Federal)	4.5

State Police

The Governor is requesting \$1.8 million for the State Police from the CDF to pay for additions to the Chicago Forensic Laboratory and to the CODIS Laboratory in Springfield.

Transportation (IDOT)

The Governor has requested \$2.813 billion in new appropriations for IDOT from various funds. Appropriations include \$600.0 million in Transportation Series "A" Bond Funds and \$102.2 million from Transportation "B" Bond Funds. The State Construction Account Fund and the Road Fund would be appropriated in the amounts of \$235.0 million and \$1.694 billion, respectively. Federal Funds would make up approximately \$153.0 million of funding, while \$28.5 million would come from such funds as the Grade Crossing Protection Fund, State Rail Freight Loan Repayment Fund, and the Rail Freight Loan Repayment Fund.

The Governor has proposed a 6-year \$3.3 billion Road Program, of which \$2.3 billion would be paid for by G.O. Transportation A bond sales, starting with a \$250 million supplemental in FY 2006 and a \$600 million appropriation in FY 2007. Also proposed is a 4-year \$425 million Mass Transportation program paid for from Transportation B bond funds, with a \$100 million FY 2006 supplemental and a \$102.2 million FY 2007 appropriation. Authorization would have to be increased for these programs.

	FY 2007
PROGRAMS (\$ millions)	Total thru FY 2011
 Statewide: transportation-related construction 	\$2,424.2
 Federal/Local: financial assistance to airports 	139.2
• Statewide: Formal Contracts (A) & (B)-Maintenance, Traffic &	
Physical Research	38.3
Statewide road apportionments	35.8
 Grade Crossing protections/separations 	24.8
 Federal/State grants for mass transit 	116.0
 Township bridges 	15.0
• Rail: freight and high speed (State & Federal)	3.7
 Disposal of hazardous materials 	1.2
 Permanent Improvements to IDOT facilities 	6.0
Motorist Damage to Highway structures	5.5
 Pavement Preservation projects 	3.0

FY 2007 BUDGET BOOK REVIEW: TOPICS

Debt Responsibility and Transparency

P.A. 93-0839 (SB 2206) set limits on debt and creates greater transparency through disclosure of bond deals from the Governor's Office of Management and Budget. Limitations are put on the following aspects of issuance:

<u>Bond limit</u> - No bonds may be issued if, in the next fiscal year after the issuance the amount of debt service on all then outstanding bonds would exceed 7% of the aggregate appropriations (excluding transfers out) from the general funds and the Road Fund for the fiscal year immediately prior to the fiscal year of issuance, unless consented in writing by the Comptroller and Treasurer.

The FY 2006 G. O. Debt Limit equals a maximum FY 2007 debt service of \$1.88 billion. As of the January 2006 G.O. bond sale, FY 2007 debt service is \$1.649 billion. This is a level of 6.13% using our debt limit equation. To reach the FY 2006 limit, the debt service (for FY 2007) on total additional FY 2006 bond sales must be less than or equal to approximately \$233.5 million. The total bond sale amount available for FY 2006 will fluctuate depending on the market interest rate at the time of sale. If the interest rate remains around 5.0%, it would be possible to sell around \$2.625 billion in bonds before reaching the debt limit, although the legislative authorization level to sell such an amount would have to be raised. The 7% limit may be surpassed if the Comptroller and Treasurer each consent in writing.

Cost of issuance limitations - Up to 0.5% cost of issuance shall include underwriter's fees and discounts, but not bond insurance, and is authorized provided that no salaries of State employees or other State office operating expenses shall be paid out of non-appropriated proceeds. The Office of Management and Budget is required to make detailed cost of issuance summaries available on its website and to the legislative leaders and staff, and to submit copies of all contracts for costs of issuance to CGFA. The Office of Management and Budget shall not contract with anyone who pays a contingent fee to a third party for promoting their selection and must wait 2 calendar years before contracting with a party who made a false certification of contingent fees.

Capitalized Interest –Removes the provision that allowed for capitalized interest.

<u>Payment and Maturity</u> - Bonds must be offered for sale with equal principal or mandatory redemption amounts, the first maturity occurring within the fiscal year in which the bonds are offered or within the next succeeding fiscal year, and maturing or subject to mandatory redemption each fiscal year thereafter up to 25 years in maturity (maturity was 30 years).

<u>Competitive and Negotiated Sales</u> - No more than 75% of bond sales, based on total principal amount, may be sold by negotiated sale within each fiscal year.

<u>Refunding bonds</u> - All bonds in an issue that include refunding bonds must mature no later than the final maturity date of the bonds being refunded. No refunding bonds shall be sold unless the net present value of debt service savings is 3% or more of the principal amount of the refunding bonds to be issued. The refunding principal maturing and redemption amounts due shall be greater than or equal to the principal maturing and redemption amounts of the bonds they are refunding.

<u>"Truth in borrowing disclosures"</u> are now required upon bond issuance, including principal and interest payments to be paid on the bonds over the full stated term and total principal and interest to be made each fiscal year on all other outstanding bonds issued over the full stated terms of those bonds. Since the beginning of FY 2005, the Office of Management and Budget has provided the Commission on Government Forecasting and Accountability the above disclosures and has posted these on the Office of Management and Budget's website.

<u>Certificates of Participation</u> - The State shall not enter into any third-party vendor or other arrangement relating to the issuance of certificates of participation (COPs) or other forms of financing relating to the rental or purchase of office or other space, buildings, or land unless otherwise authorized by law.

The following table shows that the Office of Management and Budget has followed the debt responsibility measures since the law was passed. In FY 2005, 32.6% of G.O. bonds and 37.5% of Build Illinois bonds were sold competitively. In FY 2006 OMB plans on selling a total of \$925 million in G.O. bonds. With the competitive September bond sale of \$300 million, the amount of competitive G.O. bond sales would be 32.4%, which is above the required minimum of 25%.

Debt Responsibility Measures						
FY 2005	Cost of Issuance Limit 0.50%	Capitalized Interest	Maximum 25 yr. Maturity	Negotiated or Competitive Sale	Level principal	Annual maturity or mandatory redemption
G.O. September 2004- \$285 million	0.28%	no	√	Competitive	V	V
G.O. November 2004- \$275 million	0.35%	no	√	Negotiated	$\sqrt{}$	V
Build IL February 2005- \$75 million	0.37%	no	√	Competitive	$\sqrt{}$	V
G.O. April 2005- \$315 million	0.36%	no	√	Negotiated	$\sqrt{}$	V
Build IL June 2005 - \$125 million	0.42%	no	√	Negotiated	\checkmark	V
FY 2006						
G.O. September 2005 - \$300 million	0.33%	no	√	Competitive	\checkmark	√
G.O. January 2006 \$325 million	0.34%	no	V	Negotiated	V	V

School Construction Update

The School Construction Grant Program received no new appropriations in FY 2005, and will receive \$18.0 million in FY 2006, although the Governor is also requesting a \$149.0 million supplemental for FY 2006. The Governor's proposed FY 2007 capital plan would appropriate \$351.0 million in FY 2007. Applications requesting grants continue to come in to the State Board of Education unsolicited.

Applications per Fiscal Year	1998	1999	2000	2001	2002	2003	2004	2005	2006
Applications Received	57	197	157	166	204	94	48	92	29
Applications Entitled*	53	161	131	148	97 [®]	8^{\dagger}	7^{\dagger}	4^{\dagger}	2^{\dagger}

^{*&}quot;Entitlement signifies that a district has demonstrated a need and is eligible for a grant should sufficient funds be appropriated." (Source: Illinois State Board of Education)

Public Act 92-0598, which was signed into law at the end of FY 2002, increased School Construction authorization by \$930 million. FY 2003 and FY 2004 appropriations of \$500 million each, allowed for the funding of 87% of the entitled FY 2002 projects. Of the 97 entitled applications in FY 2002, 24 projects remain on the list (Chicago gets 20% of total funding spent) and have not received funding. The School Construction Fund receives a portion of general obligation bond sale proceeds, which are sold as needed for the approved construction projects. Grant amounts to schools for construction projects and costs are paid out of this fund.

Appropriation from School Construction Fund by Fiscal Year										
(Millions)	1998		2000*	2001	2002	2003	2004	2005	2006°	2007
(Willions)	1990	1999*	2000	2001	2002	2003	2004	2003	2000	est.
Appropriation	\$30	\$260	\$500	\$500	\$740	\$500	\$500	\$0	\$167	\$351

^{*}Adjusted to amounts appropriated only for the \$3.05 billion School Construction program.

Note: FY 2006 and 2007 estimates are from the Governor's FY 2007 Capital Plan.

Debt service on School Construction bonds is paid for by transfers from the School Infrastructure Fund. This fund receives transfers from the General Revenue Fund in the amount of \$60 million a year (approximately 75% of the additional liquor tax increase from IL FIRST), \$60 million a year from the cigarette tax (\$5 million a month from the cigarette tax increase enacted in FY 2002 which began April 1, 2003), and $1/7^{th}$ of the 7% Telecommunications Excise tax from the School Reform Act. The telecom revenues fell to under \$100 million in FY 2003 and have not recovered. Whenever this amount falls under the 1999 level of \$101 million, GRF backfills the

[®]There were 191 applications entitled in 2002, but approximately ½ were not able to secure their local share and were moved into the 2003/2004 cycles.

[†] FY 2003 through 2006 entitlements are suspended except for emergency situations. This amount denotes estimated emergency situations.

[°]FY 2006 appropriations are \$18 million. The FY 2006 amount shown would include the Governor's requested supplemental of \$149 million.

amount needed. Backfill amounts from GRF have occurred in FY 2004 (\$11.8 million), FY 2005 (\$2 million), and will occur in FY 2006. As the annual liquor and cigarette tax revenues deposited into the School Infrastructure Fund are set amounts, the telecommunications tax revenues become the main factor in determining if revenues will cover School Construction debt service.

	School Infrastructure Fund									
(\$ in Millions)	1998	1999	2000	2001	2002	2003	2004	2005	2006^{\dagger}	2007^{\dagger}
Telecom Tax Liquor Tax/ GRF	\$35.2	\$101.5 	\$108.5 \$30.0	\$114.9 \$60.0	\$110.4 \$0.0*	\$89.7 \$0.0*	\$79.1 \$71.8	\$79.9 \$62.0	\$76.9 \$65.3	\$76.9 \$60.0
Cigarette Tax						\$15.0	\$60.0	\$60.0	\$60.0	\$60.0
TOTAL	\$35.2	\$101.5	\$138.5	\$174.9	\$110.4	\$104.7	\$210.9	\$199.9	\$202.2	\$196.9

Note: Commission on Government Forecasting and Accountability estimates.

Funds are transferred monthly from the School Infrastructure Fund to the General Obligation Bond Retirement and Interest Fund to pay for the school construction portion of debt service. The following table shows the debt service on school construction bonds tied to transfers from the School Infrastructure Fund.

Transfer	from Sc	hool Inf	frastruct	ure Fun	d to G.	O. Bond 1	Retireme	nt & Inte	rest Fund	
(\$ in Millions)	1998	1999	2000	2001	2002	2003	2004	2005	2006	2007^{\dagger}
Transfer Amount	N/A	\$7.0	\$21.2	\$49.4	\$73.2	\$129.5	\$155.2	\$196.7	\$225.9	235.0

Sources: Office of Management and Budget and Office of the Comptroller.

CGFA estimates \$196.9 million in revenues and \$235.0 million in debt service for FY 2007. Since performance of the telecommunications tax is not expected to improve, the State may have to dip into the General Revenue Fund to pay the shortage in debt service. Since School Construction bonds are general obligations of the State they would normally be paid from the General Revenue Fund, but over the years, whenever the School Construction Program has been expanded, the State has added specific revenue streams to help pay for the increase in funding.

The Governor is requesting a \$351.0 million School Construction Program for FY 2007, plus a \$149.0 million supplemental for FY 2006. Authorization would have to be increased for any additional School Construction funding. If increases are approved, the twenty-four FY 2002 projects would receive money first since they have actually been entitled. Applications for FY 2003 and after will have to go through the entitlement process before funds are appropriated.

^{*}The liquor tax transfer was suspended for FY 2002 and FY 2003 as part of the budget agreement.

[†] The FY 2006 and FY 2007 are CGFA estimates.

[†]The FY 2006 and FY 2007 amounts are CGFA estimates.

Metropolitan Pier and Exposition Authority (MPEA)

There are two categories of bonds sold by the MPEA. The McCormick Place Dedicated State Tax Revenue bonds get transfers from the Build IL Fund for annual debt service (portions of State's sales tax, hotel tax and vehicle use tax). The McCormick Place Expansion Bonds are paid for from Chicago-related taxes: the airport departure tax, automobile renting tax, hotel tax, and local restaurant sales tax. In the event that the funds for Expansion Bonds are not sufficient, a backup pledge of sales tax revenue from the Build Illinois Fund may be used, up to a certain amount as stated in the sales tax acts (see table on following page).

The funds available from the backup pledge of sales tax on the Expansion Project bonds have only been used in a borrowing situation and have been paid back, \$18 million in FY 2004 and \$28 million in FY 2005. But the MPEA foresees a need to use a portion of this pledge for debt service in FY 2006—they would borrow approximately \$38 million in FY 2006 and pay back \$34 million.

McCormick Place Expansion Bonds						
Back-up Maximum (in millions)					
FY 2003	\$99.0					
FY 2004	\$103.0					
FY 2005	\$108.0					
FY 2006	\$113.0					
FY 2007	\$119.0					
FY 2008	\$126.0					
FY 2009	\$132.0					
FY 2010	\$139.0					
FY 2011	\$146.0					
FY 2012	\$153.0					
FY 2013	\$161.0					
FY 2014	\$170.0					
FY 2015	\$179.0					
FY 2016	\$189.0					
FY 2017	\$199.0					
FY 2018	\$210.0					
FY 2019	\$221.0					
FY 2020	\$233.0					
FY 2021	\$246.0					
FY 2022	\$260.0					
FY 2023-2042	\$275.0					

Constraints on revenues again in FY 2005 cut down on surpluses and affected funds available to pay debt service. The Authority tax fund balance has been drawn down from \$29.6 million at June 30, 2001, to approximately \$5.7 million at June 30, 2005. The Authority tapped \$30 million from their rolling reserve fund to help pay the almost \$127 million in debt service (for both Dedicated and Expansion bonds) in FY 2005, leaving only a \$3 million balance in that fund.

Total Debt service for Dedicated and Expansion bonds for the next four years is as follows:

FY 2006	\$133.6 million
FY 2007	\$139.5 million
FY 2008	\$157.6 million
FY 2009	\$163.5 million

Expansion bond debt service increases each your through FY 2023, and the fear is that tax collections will not recover at the needed pace for the annual increases in debt service, and the State backup pledge will have to be tapped. Debt service will level off in FY 2023, and at some point in the future tax collections should come back and the Authority could try to pay back amounts borrowed from the State (normally surplus revenues would be used for capital maintenance). The MPEA is working with the Office of Management and Budget and the legislature to possibly restructure future MPEA debt to resolve this problem.

Total Authority assets decreased by \$119 million from FY 2003 to FY 2004, with the total net deficit increasing by \$124 million. Although some operating expenses were cut by reworking a Navy Pier catering contract and laying off 70 of the 737 McCormick Place and Navy Pier employees, revenues were down \$86 million in FY 2004 due to a decline in attendance, loss of shows and investment losses. Calendar year 2005 was a slow year for shows, but the 2006 schedule looks to increase space booked to a level higher than 2001, but not quite up to the level in 2000.

Illinois State Toll Highway Authority

The Illinois State Toll Highway Authority's new 10-year plan includes the first restructuring of tolls since 1983. Under the 10-year plan, ninety percent of the 274-mile Tollway would be reconstructed and resurfaced using continually reinforced concrete. Most of the roads that need to be rebuilt would also be widened to add capacity. Another priority would be to convert the entire mainline system to I-PASS only lanes. The I-355 extension will be constructed (state and federal permits and approvals would lapse if construction doesn't begin by 2007). Tollway will also construct a 6-lane facility as its local share of the O'Hare bypass project, creating western access to O'Hare.

This 10-year plan is expected to cost \$5.3 billion, using \$2.9 billion in bond revenues and \$2.4 billion pay-as-you-go funding. There is no dollar amount limit on the Authority's bonding, with a 25-year maximum maturity allowed [605 ILCS 10/17]. Tollway bonds are not backed by the State, but the Governor must approve bond sales.

A report by Fitch Ratings, *Redefining Toll Roads: An American Challenge*, March 4 2003, states that Illinois' toll road needs major reinvestment.

"...The deferral of major capital improvements creates a concern for the management of future expenditure and debt levels. While the Authority is in excellent financial position with which to embark upon a capital reinvestment phase for its mature facilities, the outcome of future reviews could well hinge on its ability to implement such a plan...While the current rating level (AA-) anticipates the need for additional debt service issuance, a series of toll rate increases, and lower debt service coverage from recent levels, it does not anticipate the continued absence of long-term capital reinvestment. The longer the plan is deferred, the more expensive it becomes."

As of June 30, 2005, the Tollway's outstanding principal was \$1.427 billion, after selling \$770 million of bonds in June. S&P affirmed its AA- rating of the Authority's debt due to the conservative estimates of revenues which account for diversions in traffic, and their ability to increase tolls as needed. Moody's raised its rating to Aa3 from A1, citing the clear financing plans for the capital project. Fitch, who rates the Tollway's debt AA-, changed their outlook from negative to stable since the Tollway has lowered its revenue projections and debt service projections for 2005 while still being able to cover expenditures and maintain a reasonable 2.0x (times) coverage of debt service. The Tollway plans to sell another \$700 million in bonds in 2006.

Final principal payment on previous outstanding bonds is due on January 1, 2017, while the debt on the new bonds will be paid off January 1, 2023. Following is the current debt service of the Tollway.

C	Current Toll Highway Bond Debt Service (in millions)							
Year Ending January 1	Debt Service on Outstanding Bonds	Debt Service on \$770 million	Total Debt Service					
2006	\$79.6	\$19.7	\$99.4					
2007	\$79.7	\$37.6	\$117.3					
2008	\$79.9	\$37.6	\$117.5					
2009	\$80.0	\$37.6	\$117.6					
2010	\$70.0	\$37.6	\$107.6					
2011	\$72.2	\$37.6	\$109.8					
2012	\$72.2	\$37.6	\$109.8					
2013	\$72.2	\$37.6	\$109.8					
2014	\$72.2	\$71.0	\$143.2					
2015	\$72.2	\$71.0	\$143.2					
2016	\$72.1	\$71.0	\$143.1					
2017	\$72.2	\$71.0	\$143.2					
2018		\$122.9	\$122.9					
2019		\$122.9	\$122.9					
2020		\$122.9	\$122.9					
2021		\$122.9	\$122.9					
2022		\$122.9	\$122.9					
2023		\$122.9	\$122.9					
TOTAL	\$894.5	\$1,304.30	\$2,198.9					

According to the Illinois Toll Highway Authority, the Tollway has lowered its expectations of 2005 revenues including higher toll rates (in effect as of January 1, 2005) to \$618 million, down from the initial expectation of \$650 million. Toll revenues and evasion recovery were to bring in \$638 million in FY 2005, but are now expected to bring in only \$580 million. The reduction in revenues is attributed to the quicker than expected transfer of cars to the electronic I-Pass system, which had no increase in tolls. Cars paying cash did see an increase in tolls, so many switched to the I-Pass system, therefore lowering expected toll revenues because fewer cars are paying the increased toll amount. The Traffic Engineers for the Tollway, Wilbur Smith and Associates, have made adjustments to their toll revenue analysis to reflect this change. However, this loss in expected revenue is offset by the fact that fewer trucks diverted their routes from the Tollway than was expected, increasing expected revenue in that line. FY 2006 revenues are estimated to be \$624 million, of that \$603 million would be from toll revenues.

Lower revenues are offset by lower debt service than expected. FY 2005 budgeted for \$120 million of debt service to pay on outstanding debt and a \$1 billion sale of bonds. Bonds sold equaled \$770 million, and debt service only \$99 million. In FY 2006, another \$700 million in bonds will be sold, and FY 2006 debt service will increase to approximately \$130 million (\$117 million for principal and \$13 million for interest). Expected net revenues of \$404 million available to pay debt service will give debt service coverage of 3.1 times. During FY 2006 the Tollway expects to spend \$1.2 billion on its capital program.

STATE DEBT

Authorization

General Obligation bonds are seen as the most secure type of bond issuance by any government because they carry the pledge that the government will pay the bondholders from any and all revenues. States wishing to issue debt to aid in their budget crises have begun to use the G.O. pledge in new areas to make the sale of certain types of bonds more attractive in the current market. Illinois is no different, having legislated G.O. authorization for Tobacco "Securitization" bonds and more recently Pension Obligation Bonds. With these changes in the General Obligation arena, authorization has become more complicated. Below are authorization levels including legislative changes made over the past years to the General Obligation Bond Act:

TABLE 4: GENERAL OBLIGATION AUTHORIZATION LEVELS						
(in billions)	New Projects	Tobacco	Pension Systems	Subtotal	Refunding	Total
May 2000	\$14.198	N/a	N/a	\$14.198	\$2.839	\$17.037
June 2001	\$15.265	N/a	N/a	\$15.265	\$2.839	\$18.104
June 2002	\$16.908	\$0.750	N/a	\$17.658	\$2.839	\$20.497
April 2003	\$16.908	\$0.750	\$10.000	\$27.658	\$2.839	\$30.497
January 2004	\$16.927	\$0.0	\$10.000	\$27.677	\$2.839	\$29.766

The current General Obligation bond authorization for new projects is \$16.927 billion, with approximately \$2.619 billion unissued since January 31, 2006. The \$10 billion of authorization for Pension Obligation Bonds was sold all in one issuance in June 2003, while Tobacco "Securitization" bond authorization has expired.

Total Build Illinois bond authorization equals \$3.806 billion with \$686.8 million remaining unissued as of January 31, 2006. Timing of the issuance of bonds is dependent on construction schedules. There is no refunding limit placed on Build Illinois bonds.

The Build Illinois program began in 1985 as a \$1.3 billion economic development initiative composed of \$948 million in bonds and \$380 million in current funding. Since that time, the bond program has been expanded and authorization increased several times:

TABLE 5:	BUILD ILLINOIS AUTHO	ORIZATION	LEVELS
YEAR	PUBLIC ACT	INCRE	EASE
1999	91-0039	\$754	Million
2000	91-0709	61.0	Million
2001	92-0009	688.7	Million
2002	92-0598	264.8	Million

The following table lists the General Obligation and Build Illinois bond authorization levels per statute, what has not been issued, and the remaining authorization "Available" after expected FY 2006 appropriations, as of January 31, 2006.

TABLE 6: STATUS OF G.O. and BUILD ILLINOIS BONDS As of January 31, 2006							
(in billions)	Authorization	Un-Issued	Appropriated†	Available after appropriations			
Capital Facilities	\$7.320	\$1.223	\$7.648	-\$0.328			
School Construction	\$3.150	\$0.238	\$3.100	\$0.050			
Anti-Pollution	\$0.480	\$0.023	\$0.475	\$0.005			
Transportation A	\$3.432	\$0.208	\$3.495	-\$0.063			
Transportation B	\$1.882	\$0.361	\$1.859	\$0.022			
Coal Development	\$0.663	\$0.566	\$0.175	\$0.488			
Subtotal	\$16.927	\$2.619	\$16.752	\$0.174			
Tobacco bonds	\$0.750	\$0.750	\$0	\$0			
Pension bonds	\$10.000	\$0	\$10.000	\$0			
Total	\$27.677	\$3.369	\$26.752	\$0.174			
	Limit	Un-Issued	Outstanding				
Refunding°	\$2.839	\$1.003	\$1.836	\$1.003			
•	Authorization	Un-Issued	Appropriated†				
Build Illinois	\$3.806	\$0.687	\$3.979	\$0.173			
	Limit	Un-Issued	Outstanding				
Build IL Refunding	Unlimited	N/a	\$0.822	Unlimited			

Source: Illinois Office of the Comptroller, "Recap of General and Special Obligation Bonded Indebtedness and Update of Comparisons of General and Special Obligation Bond Activity"

Note: This chart does not include premiums since it has not been decided whether they will be counted for or against authorization.

As shown by the table above, Capital Facilities and Transportation A bond authorization have already been over-appropriated (excluding premiums) by \$328 million and \$63 million, respectively, in FY 2006. In the Capital Budget Plan, the Governor also promotes a FY 2006 supplemental for School Construction [\$149 million], Transportation A [\$250 million] and Transportation B [\$100 million] as part of multi-year programs. The Capital Plan requests \$351.0 million for the School Construction Program, a \$2.3 billion 6-year bond program for roads (Transportation A) with a \$600 million appropriation in FY 2007, and a 4-year mass transit program (Transportation B) with a \$102.2 million appropriation in FY 2007. G.O. bond debt authorization would have to be increased by the legislature for all three of these programs to occur. The FY 2006 supplemental request or FY 2007 appropriations request will push the School Construction and Transportation B categories past their authorization levels. For FY 2006 supplemental and FY 2007 appropriations to be met, G.O. bond authorization would have to be increased approximately \$1.936 billion, and for the entire amount of these multi-year programs, authorization would have to be increased a total of \$3.216 billion.

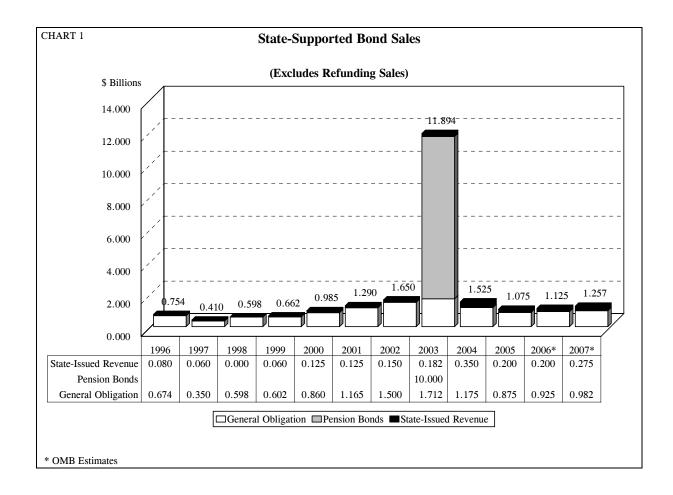
[†]Includes cumulative expenditures for prior years up through FY 2005 and FY 2006 appropriations and reappropriations.

^{*}Only \$7 million of the School Construction Fund "available" is for the \$3.05 billion School Infrastructure Program, while bond premium amounts can be used for this program.

[°]Refunding is limited only by how much is outstanding at one time. As principal amounts are paid off, those amounts become available for future refundings.

Bond Sales

The State's capital program is, in part, financed through the issuance of general obligation bonds, which are backed by the full faith and credit of the State. To date, the State has sold \$625 million in G.O. for FY 2006 with an expected \$300 million sale in April for a total of \$925 million. Build Illinois bond sales will equal approximately \$200 million in FY 2006 with the first sale of \$65 million in March. The Governor's Capital Plan projects G.O. bond sales in FY 2007 of \$982 million and Build Illinois bond sales of \$275 million. There have been no refunding bond issues since FY 2004.

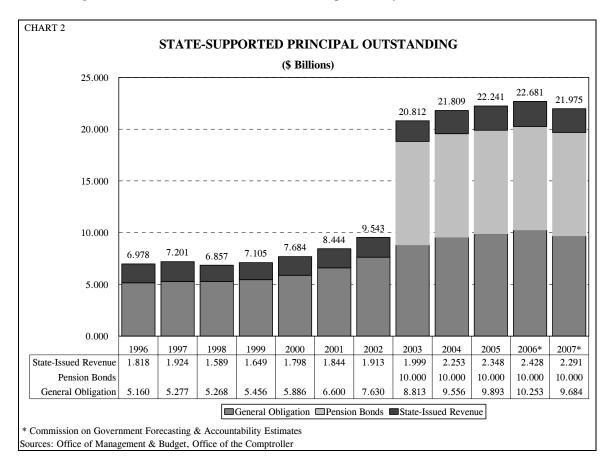


Debt Outstanding

The following sections for principal outstanding and debt service will have a separate listing concerning the \$10.0 billion in Pension Obligation bonds, since they are not a part of the capital plan but do affect the State's outstanding debt and bond rating.

The State's capital program is primarily financed through the issuance of General Obligation bonds. General Obligation bonds are backed by the full faith and credit of the State. As of January 31, 2006, the State had \$18.3 billion in General Obligation principal debt outstanding (including Pension Obligation bonds and excluding refunding), estimated to be \$20.3 billion by the end of FY 2006. The Office of Management and Budget projects G.O. principal outstanding of \$19.7 billion for FY 2007. State-Issued Revenue Bonds, which include Build Illinois and Civic Center bonds, have \$2.4 billion in outstanding debt for FY 2006, which will decrease to \$2.3 billion in FY 2007.

Chart 2 indicates that at the end of FY 2002, principal outstanding was \$9.5 billion. Total outstanding State-supported principal for FY 2003 increased to \$20.8 billion, a 118.1% increase over the FY 2002 level, due to the sale of the \$10.0 billion Pension Obligation Bonds. Without the Pension Obligation Bonds, debt would have increased to \$10.8 billion, an increase of 13.3%. FY 2004 increased to \$21.8 billion (up 4.8%) and FY 2005 to \$22.2 billion (up 1.8%), respectively. Estimates for FY 2006 would increase outstanding principal to \$22.7 billion up 2.2%, while the FY 2007 estimate would decrease principal outstanding to \$22.0 billion, down 3.1% from the previous year.

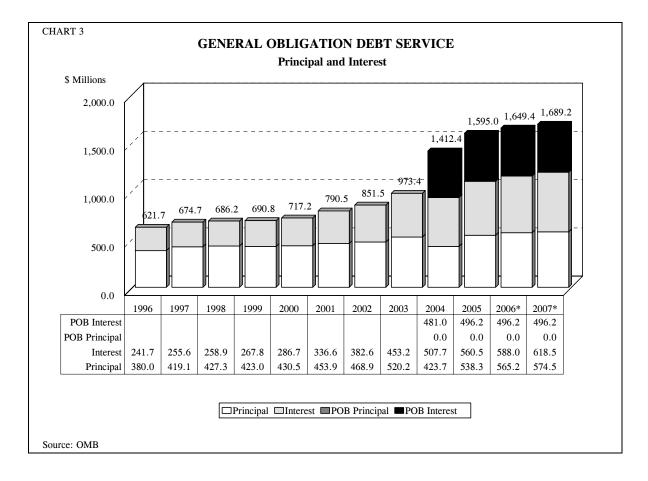


Debt Service

Total FY 2006 Debt Service for both G.O. (broken out below) and State-Issued Revenue (see chart on page 23) bonds combined, excluding Pension Obligation Bonds, is expected to be \$1.408 billion, of which \$685.4 million is principal and \$722.1 million is interest. Total FY 2006 Debt Service will be \$1.904 billion when including the Pension Obligation Bond interest of \$496.2 million. FY 2007 Debt Service excluding Pension Obligation Bonds is estimated to be \$1.471 billion, which would pay off approximately \$711.7 million in principal and \$759.2 million in interest. FY 2007 Debt Service will be \$1.967 billion when including POB interest of \$496.2 million.

Based on expected general obligation bond sales, debt service for the G.O. (see Chart 3 below) portion of the capital program is expected to increase from an estimated \$1.153 billion in FY 2006 to \$1.193 billion in FY 2007. This is an increase of \$40 million or 3.5% in debt service payments. With Pension Obligation bond debt service included, FY 2006 payments will be \$1.649 billion and FY 2007 payments will be \$1.689 billion, an increase of \$40 million, or 2.4%. Pension Obligation bond debt service is listed separately as it is not a part of the capital plan. A copy of the POB debt service is located at the end of this section.

As shown in Chart 3, FY 2006, G.O. debt service will consist of \$565.2 million in principal, \$588.0 million in interest, and \$496.2 million in POB interest. The debt service payment for FY 2007 would be comprised of approximately \$574.5 million in principal, \$618.5 million in interest, and \$496.2 million in POB interest.



G.O. debt service is paid from the General Obligation Bond Retirement and Interest Fund, which receives transfers from the Road Fund (for Transportation A/highways), the School Infrastructure Fund, and the General Revenue Fund. In FY 2006, the Road Fund supported \$258.5 million (22.4%) of G.O. debt service, the School Infrastructure Fund \$225.9 million (19.6%) and the General Revenue Fund \$668.8 million (58.0%). In FY 2006, Pension Obligation Bonds received \$427.0 million from the General Revenue Fund and \$69.2 million from SERS from other funds that pay into the SERS pension system.

In FY 2007 it is estimated that \$255.0 (21.4%) million of G.O. debt service would come from the Road Fund, \$235.0 (19.7%) million from the School Infrastructure Fund, and \$703.0 million (58.9%) from the General Revenue Fund for capital projects. In FY 2007 it is expected that the General Revenue Fund will pay \$427.0 million and SERS will pay \$69.2 million from other funds for Pension Obligation Bonds.

TABLE 7	TABLE 7: GENERAL OBLIGATION DEBT SERVICE BY FUND						
(\$ Millions)	FY 2003	FY 2004	FY 2005	FY 2006	FY 2006*	FY 2007	FY 2007*
	Amount	Amount	Amount	Amount	% Of Total	Amount	% of
							Total
Road Fund	\$215.0	\$192.7	\$237.5	\$258.5	22.4%	\$255.0	21.4%
School Infrastructure Fund	129.5	155.2	196.7	225.9	19.6%	235.0	19.7%
General Revenue Fund	628.9	583.4	664.5	668.8	58.0%	703.0	58.9%
SUBTOTAL	\$973.4	\$931.3	\$1098.7	\$1,153.2	100.0%	\$1,193.0	100.0%
General Revenue Fund for	0.0		360.0	427.0	N/A	427.0	N/A
POBs							
Capitalized Interest from		481.0					
POB proceeds							
Other Funds for POBs*			136.2	69.2		69.2	
(*per SERS' certification)							
TOTAL	\$973.4	\$1,412.3	\$1,594.9	\$1,649.4	N/A	\$1689.2	N/A

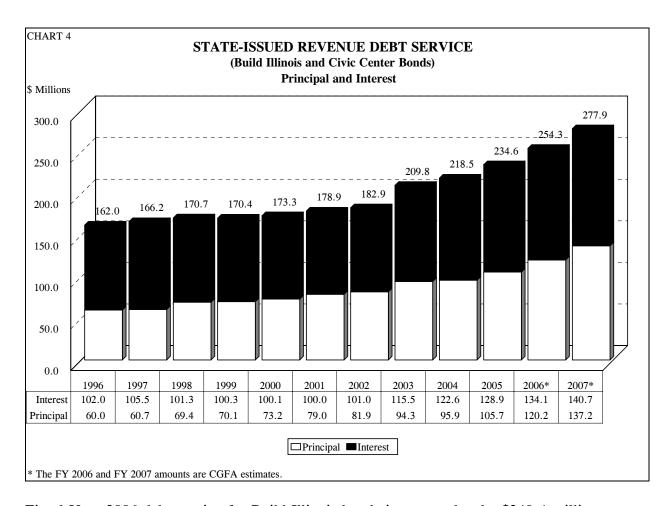
^{*}Estimates for Road, School Infrastructure and GRF for capital projects are from the Office of Management and Budget. Estimates for Pension Obligation Bonds are from CGFA.

Interest on the Pension Obligation Bonds was \$481.0 million in FY 2004 and \$496.2 million in FY 2005 through FY 2007. Public Act 93-0839 required SERS to collect and pay a total of \$136.2 million in FY 2005 for POB debt service. This change occurred so that GRF would not have to pay all of the interest on bonds which funded systems that are also supported by other State funds. Of this amount, approximately \$69.2 million will be paid from employer contributions to SERS for FY 2005 debt service. The remaining \$67 million in FY 2005 is to "repay" the General Revenue Fund for FY 2004 interest on Pension Obligation Bonds, even though this interest was capitalized (paid from the bond proceeds). The FY 2006 and FY 2007 payments from SERS will be \$69.2 million each, which they will have collected from other funds to put towards Pension Obligation Bonds debt service. The POB debt service schedule is on the following page, and a more detailed explanation of the changes to POB debt service payments is in Appendix I.

Table 8: Pension Obligation Bonds Debt Service							
FY ending June 30	Principal	Interest	Total FY Debt Service				
2004	\$0	\$481,038,333	\$481,038,333				
2005	0	496,200,000	496,200,000				
2006	0	496,200,000	496,200,000				
2007	0	496,200,000	496,200,000				
2008	50,000,000	496,200,000	546,200,000				
2009	50,000,000	494,950,000	544,950,000				
2010	50,000,000	493,550,000	543,550,000				
2011	50,000,000	491,900,000	541,900,000				
2012	100,000,000	490,125,000	590,125,000				
2013	100,000,000	486,375,000	586,375,000				
2014	100,000,000	482,525,000	582,525,000				
2015	100,000,000	478,575,000	578,575,000				
2016	100,000,000	474,525,000	574,525,000				
2017	125,000,000	470,175,000	595,175,000				
2018	150,000,000	464,737,500	614,737,500				
2019	175,000,000	458,212,500	633,212,500				
2020	225,000,000	449,550,000	674,550,000				
2021	275,000,000	438,412,500	713,412,500				
2022	325,000,000	424,800,000	749,800,000				
2023	375,000,000	408,712,500	783,712,500				
2024	450,000,000	390,150,000	840,150,000				
2025	525,000,000	367,200,000	892,200,000				
2026	575,000,000	340,425,000	915,425,000				
2027	625,000,000	311,100,000	936,100,000				
2028	700,000,000	279,225,000	979,225,000				
2029	775,000,000	243,525,000	1,018,525,000				
2030	875,000,000	204,000,000	1,079,000,000				
2031	975,000,000	159,375,000	1,134,375,000				
2032	1,050,000,000	109,650,000	1,159,650,000				
2033	1,100,000,000	56,100,000	1,156,100,000				
TOTAL	\$10,000,000,000	\$11,933,713,333	\$21,933,713,333				

Source: \$10.0 billion G.O. Bonds Pension Funding Series of June 2003 Official Statement (Governor's Office of Management and Budget)

Chart 4 shows debt service for State-issued Revenue (Build Illinois and Civic Center) bonds. FY 2006 debt service will be approximately \$254.3 million, an increase of 8.4% from the FY 2005 level. FY 2007 is estimated to be \$277.9 million, an increase of 9.4% over the FY 2006 level.

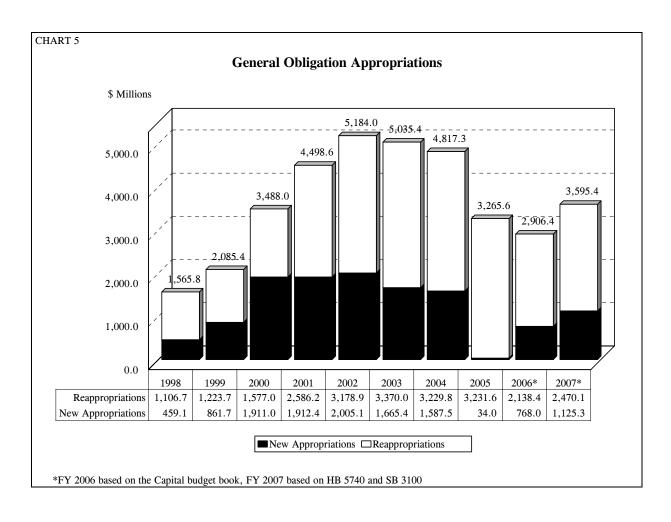


Fiscal Year 2006 debt service for Build Illinois bonds is expected to be \$240.4 million, comprised of \$113.4 million in principal payments and \$127.0 million in interest. FY 2007 Build Illinois debt service payments are estimated to be \$264.0 million, of which \$130.0 million will be for principal payments and \$134.0 million for interest payments.

Debt service for Civic Center bonds in FY 2006 will total \$13.9 million with the principal portion equaling \$6.8 million and interest payments equaling \$7.1 million. Civic Center bonds debt service payments for FY 2007 will be approximately \$13.9 million, comprised of \$7.2 million in principal and \$6.7 million in interest.

Appropriations

The estimated FY 2007 capital appropriations from general obligation bond funds would total approximately \$3.595 billion. This total includes \$1.125 billion in new general obligation appropriations, an increase of 46.5% over FY 2006 levels. The annual appropriations from FY 1998 to the recommended FY 2007 amounts are illustrated in Chart 5.



Charts 6 and 7 provide additional information on the requested General Obligation appropriations for FY 2007, broken down by bond fund. Chart 6 shows the approximate percentages each bond fund represents of the total appropriation request (including both new and reappropriations). As shown in this chart, the \$1.689 billion for Capital Development comprises 47.0% of the total. Transportation A is the second largest segment of general obligation appropriations, funded at \$836.7 million (23.3%). The next two largest portions are School Construction and Transportation B, with \$490.8 million (13.7%) and \$474.6 million (13.2%), respectively. Coal Development appropriations would be approximately \$87.6 million (2.4%), while Anti-pollution appropriations would represent \$16.6 million (0.5%) of the total.

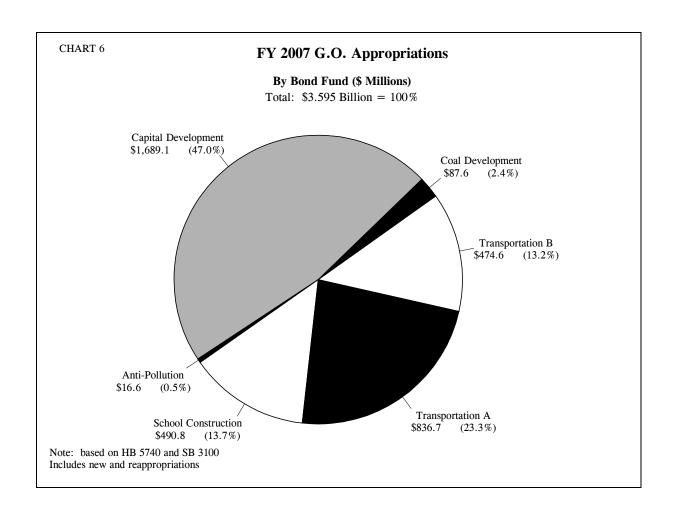
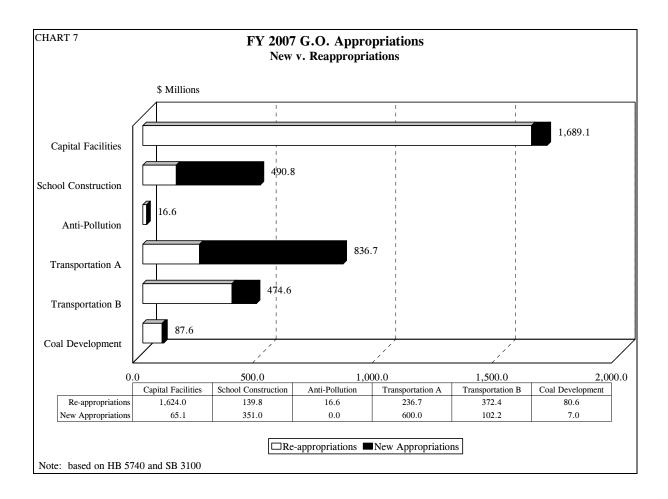
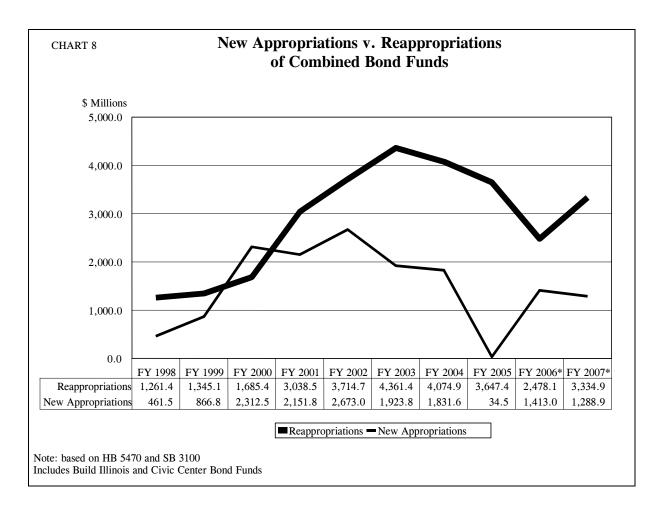


Chart 7 shows the requested appropriations broken down by categories into new and reappropriations. The Governor's FY 2007 Capital Budget requests new G.O. bond fund appropriations totaling \$1.289 billion for all general-purpose categories. New appropriations would be highest for Transportation A [\$600.0 million] and School Construction [\$351.0 million]. Transportation B would receive new appropriations of \$102.2 million. New appropriations for Capital Facilities would be \$65.1 million, and \$7 million for Coal and Energy Development. There would be no new appropriations for Anti-Pollution projects.



Appropriations in FY 2007 from the Build Illinois Bond Fund would be \$1.028 billion, of which new appropriations would be approximately 163.6 million.

The total appropriations request for FY 2007 from all bond funds combined is \$4.624 billion, which is an 18.8% increase from the FY 2006 level of \$3.891 billion. Chart 8 shows the amount of new appropriations versus reappropriations of all bond funds combined for fiscal years 1998 through 2007. Reappropriations are unused funds appropriated in a previous fiscal year that are being tapped for use in the current fiscal year. As the chart shows, fiscal years 2000 through 2002 showed new appropriations above the \$2.0 billion mark. In FY 2003 new appropriations dipped below that level and they have declined each year (excluding FY 2005 when there were basically no new appropriations at all). The Governor is requesting \$1.289 billion in new appropriations from all bond funds in FY 2007.



APPENDIX I

Pension Obligation Bond Payment Changes

Public Act 93-0002 (HB 2660) amended the General Obligation Bond Act to increase bond authorization by \$10 billion for pension obligation bonds. The taxable 30-year Pension Obligation bonds were sold in June 2003, at a true interest rate cost to the State of 5.047%. Debt service to be paid on these bonds will range from \$481.0 million beginning FY 2004 up to \$1.16 billion in the final years of payoff. The State will not have to begin making principal payments on the bonds until FY 2008, with payments beginning at \$50.0 million and ending at \$1.1 billion in FY 2033, while interest payments decrease from early highs of approximately \$496.2 million down to \$56.1 million by FY 2033 (See Table 8 on page 22).

A portion of the bond proceeds was used to pay part of the FY 2003 State contribution and all of the FY 2004 State contributions to the retirement systems. Of the \$10 billion in proceeds, \$7.3 billion was used to reduce the unfunded liabilities of the State-funded retirement systems. Public Act 93-0002 added a provision to the funding plan to reflect this additional employer contribution and to require the retirement systems to pay the bond debt service by setting the maximum annual employer contribution to each system at the amount that would have been contributed without the bond issuance, minus the total debt service payments for the fiscal year. Effectively, this reduction in retirement contributions was to be used to pay the debt service on the bonds.

Public Act 93-0839 provides that SERS will collect a portion of the FY 2004 and FY 2005 SERS debt service on the bonds from State agency budgets, as is currently done with the SERS employer retirement contributions, rather than being paid directly from GRF to the General Obligation Bond Retirement and Interest Fund (GOBRI). The debt service collected by SERS would then be transferred from SERS to GOBRI. The FY 2004 and FY 2005 debt service that is the responsibility of SERS totals \$185.1 million. Of this amount, \$136.2 million (73.6% of SERS debt service) is attributable to debt service on the portion of the bond proceeds used to reduce the SERS unfunded liability.

Effectively, Public Act 93-0839 requires SERS to certify a rate of payroll, based on the FY 2005 State payroll projection, which will allow SERS to collect \$136.2 million in debt service through agency payrolls. Allowing SERS to collect debt service through agency payrolls requires non-GRF funds (including federal funds) to pay part of the debt service. It should be noted that some of the proceeds of the pension funding bonds reduced the unfunded liability of SERS, including some liability that is associated with employees at agencies that are funded by non-GRF and federal funds. Therefore, the Act provides a mechanism for non-GRF and federal funds to pay a share of the debt service on bond proceeds that were used to reduce the SERS unfunded liabilities.

According to SERS, in FY 2005 about 37% of State payrolls are from non-GRF funds and federal funds. The additional amount that agencies must contribute to debt service due to the additional certification saved the State \$50.3 million in GRF in FY 2005.

APPENDIX II

FY 2007 New Appropriations

The following pages of Appendix II include new appropriations listed in alphabetical order by agency, as taken from the introduced capital plan bills, HB 5470 and SB 3100, which are identical. New appropriations in the bills are listed by lump sum amounts to agencies and do not give details on specific projects.

						PENDIX II New Appropriations		
		rew Appropriations						
RT.	SEC.	Agency	thru CDB	Fund	Place	Project	HB 5740	Subtotal
					DuQuoin Fairgrounds, Perry			
1	l 5	Ag	no	Agricultural Premium	County	various repairs, maintenance & construction	\$225,000	
					Illinois State Fairgrounds,			
1	l 5	Ag	no	Agricultural Premium	Sangamon County	various repairs, maintenance & construction	\$600,000	
						SUBTOTAL		\$825,0
11	20	CDB	yes	CDF	Statewide	for improving energy efficiency	\$300,000	
11	30	CDB	yes	School Construction	Statewide	School Construction Grants	\$351,000,000	
		1				SUBTOTAL		\$351,300,0
11	15	CMS	yes	CDF	Statewide	for renovating state owned property	\$2,000,000	
						for costs associated with a timekeeping and payroll		
11	15	CMS	yes	CDF	Statewide	system	\$10,000,000	
			J			expand and renovate the Bio-Safety 3 Laboratory for		
11	15	CMS	yes	CDF	Chicago	Dept. of Public Health	\$1,000,000	
			<i>J</i>		3	Information technology infrastructure expenses including		
28	3 5	CMS	no	CDF	Statewide	but not limited to hardware and equipment	\$10,000,000	
						SUBTOTAL	, ,,,,,,,,,,	\$23,000,0
2	2 10	DCEO	no	BI Bond	Argonne National Laboratory	Advanced Protein Crystallization Facility	\$7,000,000	4,,.
					Illinois Science & Technology		41,000,000	
2	15	DCEO	no	BI Bond	Park	grant	\$15,000,000	
						Prime sites - grants pursuant to the Build Illinois Act for	, = 0, 000, 000	
						public infrastructure for business development, for small		
2	20	DCEO	no	BI Bond	Statewide	and large business development	\$25,000,000	
~	20	DOLO	110	DI Dona	State Wide	grants associated with the IL Renewable Fuels	\$20,000,000	
2	2. 2.5	DCEO	no	BI Bond	Statewide	Development Act	\$25,000,000	
~	20	DOLO	110	DI Dona	State Wide	grants associated with the redevelopment of Brownfield	\$20,000,000	
2	30	DCEO	no	BI Bond	Statewide	sites	\$15,000,000	
~	. 00	рсво	110	DI Dolla	Statewide	Sites	\$10,000,000	
2	35	DCEO	no	BI Bond	Illinois Institute of technology	grant for the biomedical research complex	\$2,000,000	
~	. 00	DCLO	110	DI Dolla	Fermi National Accelerator	grant for the biomedical research complex	φε,000,000	
9	40	DCEO	no	BI Bond	Laboratory	for the Illinois Accelerator Research Program	\$3,000,000	
9		DCEO	no	Coal Development	Statewide	for the Coal Demonstration Program	\$5,000,000	
2		DCEO		Coal Development	Statewide	for the development of other forms of energy	\$2,000,000	
۵	. 30	Dero	110	Coar Development	State WIUC	for grants and loans associated with the Port	Ψω, σσσ, σσσ	
				Port Development		Development Revolving Loan Program pursuant to 30		
9) =	DCEO	no	Revolving Loan Fund	Statowida	ILCS 750/9-11	\$4,000,000	
۵	د _ا ت	DCEO	no	Revolving Loan Fullu	Statewive	SUBTOTAL	\$ 4 ,000,000	\$103,000,0
				IL National Guard		SUBTUTAL		\$103,000,0
e		DMA			CT A TEMIDE	land acquisition and to construct parking facilities	000 000	
6	ט אַ	DMA	no	Armory Construction	STATEWIDE	land acquisition and to construct parking facilities SUBTOTAL	\$238,800	\$238,80

	FY 2007 New Appropriations										
ART.	SEC.	Agency	thru CDB	Fund	Place	Project	HB 5740	Subtotal			
4	1 165	DNR	no	Abandoned Mined Lands Reclamation Council Federal Trust	STATEWIDE	grants & contracts to conduct research, planning & construction to eliminate hazards of Abandoned Mines	\$6,000,000				
4	1 55	DNR	no	Abandoned Mined Lands Set Aside	STATEWIDE	grants & contracts to conduct research, planning & construction to eliminate hazards of Abandoned Mines	\$1,500,000				
4	1 180	DNR	no	CDF	STATEWIDE	for the non-federal cost share of the Conservation Reserve Enhancement Program in the Illinois River Basin	\$10,000,000				
4	1 110	DNR	no	Federal Title IV Fire Protection Assistance Flood Control Land	STATEWIDE	Rural Community Fire Protection Programs disbursements of moneys received pursuant to 68 Statutes	\$325,000				
2		DNR DNR		Lease Forest Reserve	STATEWIDE STATEWIDE	1266, Title 33, US Code U.S. Forest Service Program	\$600,000 \$500,000				
4		DNR		IL Beach Marina	North Marina Point at Winthrop Harbor	rehab, reconstruct, repair, replace fixed assets & improve facilities	\$375,000				
2		DNR DNR		IL Forestry Develop IL Forestry Develop	STATEWIDE STATEWIDE	Timber Growers Forestry Management Practices Forest Stewardship Technical Assistance	\$625,000 \$300,000				
4	80	DNR	no	IL Habitat	STATEWIDE	preservation & maintenance of High Quality Habitat Lands preservation/maintenance of High Quality Fish &	\$1,150,000				
2	1 85	DNR	no	IL Habitat	STATEWIDE	Wildlife Habitat & to promote the Heritage of Outside Sports in IL from revenue derived from the sale of Sportsmen Series License Plates	\$250,000				
4		DNR	no	Land & Water Recreation	STATEWIDE	Outdoor Recreation Programs	\$6,200,000				
2	65	DNR	no	Natural Areas Acquisition Off Highway Vehicle	STATEWIDE	acquisition, preservation & stewardship of Natural Areas	\$6,000,000				
4	100	DNR	no	Trails	STATEWIDE	grants for Off-Highway Vehicle Trails & parks	\$600,000				
4	1 70	DNR	no	Open Space Land Acquisition & Develop	STATEWIDE	Open Space Land Acquisition & Development grants	\$22,000,000				
4		DNR	no	Park & Conservation	STATEWIDE	Bike Path grants	\$2,500,000				
4		DNR	no	Park & Conservation	STATEWIDE	land develop & maintain bike paths develop & maintain recreational trails & related projects	\$500,000				
		DNR DNR		Park & Conservation Plugging & Restoration	STATEWIDE STATEWIDE	per Intermodal Surface Transportation Landowner Grant Program authorized under the IL Oil & Gas Act, as amended by PA 90-0260	\$1,500,000				
4		DNR		Snowmobile Trail Establishment	Nonprofit Clubs & Organizations	Snowmobile Trails	\$80,000				

		-1	I	FY 2007	New Appropriations		
ART.	SEC. Agency	thru CDB	Fund	Place	Project	HB 5740	Subtotal
4	10 DNR	no	State Boating Act	STATEWIDE	Boat Access Areas development grants	\$725,000	
4	15 DNR	no	State Boating Act	Local Government	Snowmobile Trails and access areas	\$120,000	
4	20 DNR	no	State Boating Act	STATEWIDE	Boating Infrastructure grants	\$75,000	
4	25 DNR	no	State Boating Act	STATEWIDE	Boating Facilities & multiple-use facilities	\$1,200,000	
					Fox River Waterway Management Agency for operating		
4	185 DNR	no	State Boating Act	Chain of Lakes	expenses	\$150,000	
					conservation of furbearing mammals per Sec. 5/1.32 of		
4	60 DNR	no	State Furbearer	STATEWIDE	the Wildlife Code	\$110,000	
			State Migratory				
4	130 DNR	no	Waterfowl Stamp	STATEWIDE	North American Waterfowl Management Plan	\$160,000	
			State Migratory		Migratory Waterfowl restoration & development of		
4	135 DNR	no	Waterfowl Stamp	STATEWIDE	waterfowl propagation areas	\$160,000	
			State Migratory		attract Waterfowl & improve public migratory Waterfowl		
4	140 DNR	no	Waterfowl Stamp	STATEWIDE	areas	\$500,000	
4	25 DNR	no	State Parks	STATEWIDE	multiple use facilities (park & trail purposes)	\$900,000	
					conservation of pheasants per Sec. 5/1.31 of the Wildlife		
4	75 DNR	no	State Pheasant Fund	STATEWIDE	Code	\$550,000	
4	170 DNR 30 DNR	no no	Wildlife & Fish Wildlife & Fish	STATEWIDE STATEWIDE	acquisition of dedicated hunting and fishing lands in conjunction with the Hunter's Heritage Protection Act North American Waterfowl Management Plan	\$15,000,000 \$100,000	
	OF DAID		Willie o Et l	CTLA TIENANDE	construction & renovation of waste reception facilities for	0100 000	
4	35 DNR 40 DNR	no	Wildlife & Fish	STATEWIDE	recreational boaters & grants per the Clean Vessel Act	\$100,000	
4	40 DNR	no	Wildlife & Fish	STATEWIDE	Wildlife Conservation & Restoration (Federal) SUBTOTAL	\$2,000,000	600 00° 000
1.4	€ EDA		Water Develoing	СТАТЕМИБЕ		¢160 000 000	\$82,965,000
14 14	5 EPA 10 EPA	no	Water Revolving Water Revolving	STATEWIDE STATEWIDE	Water Pollution Control Revolving Loan program Drinking Water Loan program	\$160,000,000 \$63,000,000	
14	15 EPA	no	BI Bond	STATEWIDE	for grants to State agencies, for environment and natural resources, for deposits into the Water Revolving Fund and for purposes in section 4(d) of the Build Illinois Bond Act	\$16,600,000	
14	20 EPA	no	BI Bond	STATEWIDE	for financial assistance to municipalities with designated River Edge Redevelopment Zones for Brownfields redevelopment SUBTOTAL	\$5,000,000	\$244,600,000
	Higher				Sedicial		Ψωτι, υυυ, υυ υ
11	25 Ed	yes	CDF	Chicago State University	for miscellaneous capital improvements	\$483,100	
11	Higher	yes		Cincugo State Cinversity	101 Infocutations capital improvements	Q-100, 100	
11	25 Ed	yes	CDF	Eastern Illinois University	for miscellaneous capital improvements	\$773,300	
11	Higher 25 Ed	yes	CDF	Governors State University	for miscellaneous capital improvements	\$284,600	

	T				FY 2007 N	ew Appropriations		
ART.	SEC.	Agency	thru CDB	Fund	Place	Project	HB 5740	Subtotal
11	2.5	Higher Ed	yes	CDF	Illinois State University	for miscellaneous capital improvements	\$1,532,000	
- 11	~	Higher	jes	021	Northeastern Illinois	ioi imperianeous capital improvements	ψ1,002,000	
11	25	i Ed	yes	CDF	University	for miscellaneous capital improvements	\$575,500	
		Higher				•		
11	25	Ed	yes	CDF	Northern Illinois University	for miscellaneous capital improvements	\$1,738,500	
		Higher						
11	23	Ed	yes	CDF	Western Illinois University	for miscellaneous capital improvements	\$1,188,300	
		Higher		CD F	Southern Illinois University -		*** *** ***	
11	23	Ed Ed	yes	CDF	Carbondale	for miscellaneous capital improvements	\$2,437,500	
11	0.1	Higher		CDE	Southern Illinois University -	f	61 144 600	
11	۷:	Ed Higher	yes	CDF	Edwardsville	for miscellaneous capital improvements	\$1,144,600	
11	91	Ed	yes	CDF	University of Illinois, Chicago	for miscellaneous capital improvements	\$4,165,900	
11	۵۰	Higher	yes	CDI	University of Illinois-	101 miscenaneous capital improvements	54,105,500	
11	2.5	i Ed	yes	CDF	Springfield	for miscellaneous capital improvements	\$344,700	
	~	Higher	jes	021	University of Illinois-	ioi misconancous capital improvements	\$011,100	
11	25	5 Ed	yes	CDF	Urbana/Champaign	for miscellaneous capital improvements	\$6,225,400	
			J		1 8	SUBTOTAL		\$20,893,400
					Illinois Community College			
11	25	ICCB	yes	CDF	Board	for miscellaneous capital improvements	\$9,107,600	
					Illinois Community College			
11	35	ICCB	yes	BI Bond	Board	for miscellaneous capital improvements	\$50,000,000	
	l	1		T 1 116 T	1	SUBTOTAL		\$59,107,600
		ID OF		Federal Mass Transit	CITA INCINATO E	Grant for Federal share of capital, operating, consultant	040 000 000	
9	43	5 IDOT	no	Trust	STATEWIDE	services, & technical assistance	\$16,000,000	
0	91	IDOT		Endanal I anal Airmant	СТАТЕМИБЕ	funding local or federal share of airport improvement	6127 000 000	
9	33	IDOT	no	Federal Local Airport Grade Crossing	STATEWIDE	programs Installation of grade crossing protection or grade	\$137,000,000	
9	21	IDOT	no	Protection	STATEWIDE	separations	\$24,750,000	
3	3(IDOI		Rail Freight Loan	STATEWIDE	separations	\$24,730,000	
9	5.	IDOT		Repayment Fund	STATEWIDE	Rail Freight Service Assistance Program (Federal)	\$1,045,000	
9		DOT		Road	STATEWIDE	Permanent Improvements to IDOT facilities	\$6,000,000	
9		DIDOT		Road	STATEWIDE	Disposal of Hazardous Materials	\$1,158,600	
						Formal Contract (A)- maintenance, traffic and physical		
9	10	IDOT	no	Road	STATEWIDE	research	\$26,129,100	
						Formal Contract (B)- maintenance, traffic and physical		
9		IDOT	no	Road	STATEWIDE	research	\$12,207,100	
9	10	IDOT	no	Road	STATEWIDE	motorist damage to highway structures	\$5,500,000	
9	13	IDOT	no	Road	STATEWIDE	apportionment to counties under 1 million in population	\$21,800,000	
_		IDOT		D. I		apportionment to High Growth Cities per Dept. in	04.000.000	
9	1:	IDOT .	no	Road	STATEWIDE	consultation w/ IL Municipal League	\$4,000,000	

					FY 2007 N	New Appropriations		
			thru					
ART.	SEC.	0 0	CDB	Fund	Place	Project	HB 5740	Subtotal
9		5 IDOT	no	Road	STATEWIDE	apportionment to Needy Road Districts & Townships	\$10,014,300	
9		5 IDOT	no	Road	STATEWIDE	Township Bridge	\$15,000,000	
9		0 IDOT	no	Road	STATEWIDE	Transportation & related construction	\$1,589,185,700	
9	9 2	5 IDOT	no	Road	STATEWIDE	pavement preservation projects	\$3,000,000	
				State Construction				
9	5	0 IDOT	no	Account	STATEWIDE	Transportation & related construction	\$235,000,000	
				State Rail Freight				
9	9 4	0 IDOT	no	Loan Repayment	STATEWIDE	State Rail Freight Loan Repayment Program	\$2,700,000	
				Transportation Bond				
9	9 6	0 IDOT	no	Series A	STATEWIDE	pursuant to G.O. Bond Act 4(a)(1)	\$600,000,000	
				Transportation Bond		grants to munis and transportation providers pursuant to		
9	9 6	5 IDOT	no	Series B	STATEWIDE	G.O. Bond Act 4(b)(1) (mass transit and intercity rail)	\$100,000,000	
						for financial assistance to airports pursuant to Section 35		
				Transportation Bond		of the Aeronautics Act for airport acquisition and		
9	7	0 IDOT	no	Series B	STATEWIDE	development	\$2,200,000	
						SUBTOTAL		\$2,812,689,800
				Fire Truck Revolving		loans to fire departments, fire protection districts, and		
17	7	5 IFA	no	Loan Fund	STATEWIDE	township fire departments	\$500,000	
						SUBTOTAL		\$500,000
		State						
11	1	0 Police	yes	CDF	Chicago Forensic Laboratory	construction of an addition	\$1,400,000	
		State			State Police Training	planning and beginning construction of an addition to the		
11	1	0 Police	yes	CDF	Academy, Springfield	CODIS Laboratory	\$400,000	
			Ŭ			SUBTOTAL		\$1,800,000
						GRAND TOTAL		\$3,700,919,600

APPENDIX III

FY 2007 Reappropriations

The following pages of Appendix III include reappropriations listed in alphabetical order by agency, as taken from the introduced capital plan bills, HB 5470 and SB 3100, which are identical. Reappropriations are listed for projects in amounts that were previously appropriated minus amounts that have already been used for the specified projects.

					APPENDI			
			thru		FY 2007 Reappr	opriations		
ART.	SEC.	Agency	CDB	Fund	Place	Project	HB 5740	Subtotal
					DuQuoin Fairgrounds, Perry			
12	5	Ag	yes	CDF	County	Constructing a multi-purpose building	\$111,954	
					DuQuoin Fairgrounds, Perry			
12	5	Ag	yes	CDF	County	Electrical distribution system upgrade	\$1,473,917	
					Illinois State Fairgrounds,			
12	5	Ag	yes	CDF	Sangamon County	renovate comfort stations	\$981,476	
					Illinois State Fairgrounds,			
12	5	Ag	yes	CDF	Sangamon County	Junior Home Ec Building	\$61,424	
					Illinois State Fairgrounds,			
12	5	Ag	yes	CDF	Sangamon County	renovating Emerson Building	\$93,813	
					Illinois State Fairgrounds,	installing HVAC system and restrooms in the Orr		
12	5	Ag	yes	CDF	Sangamon County	Building	\$228,211	
		,	ı			SUBTOTAL		\$2,950,795
		Architect of				all costs-asbestos and environmental abatement in the		
12	35	the Capitol	yes	CDF	Capitol Complex, Springfield	Capitol	\$7,500,000	
		Architect of						
12	35	the Capitol	yes	CDF	Capitol Complex, Springfield	maintenance, renovation, restoration	\$1,598,390	
		Architect of				for expenses and fees for construction/remodeling of		
27	10	the Capitol	no	CDF	Capitol Complex, Springfield	office space and other support areas	\$595,767	
		Architect of						
27	5	the Capitol	no	CDF	State Capitol Building, Springfield	continuation of work pursuant to report recommendations		
		1			C	SUBTOTAL		\$9,698,040
					Government Offices or Higher			
4.0	105 000	CDD		A 1 . A1	Education Residential & Auxiliary		04 707 000	
12	195-200	CDB	yes		Enterprise Buildings and Statewide		\$1,507,020	
12	390	CDB	yes	BI Bond	Northwestern University	Nanofabrication and Molecular Center	\$3,000,000	
12	410	CDB	yes	BI Bond	Northwestern University	Nanofabrication and Molecular Center	\$1,100,000	
10	415	CDB		DI D I	Ct. 4. F. clar	capital improvements including all expenses required to	000 447	
12	415	CDB	yes	BI Bond	State Facilities	complete work	\$36,447	
10	400	CDD		DI D I	Ct. 4	grants and loans to local governments for educ/vocationa		
12	420	CDB	yes	BI Bond	Statewide	[4(c) of BI Bond Act]	\$125,000,000	
10	100	CDB		CDE	Attorney General Archives	. l · · · · · · · · · · · · · · · · · ·	0100 004	
12	190	CDB	yes	CDF	Building, Springfield	upgrade environmental equipment & HVAC	\$182,204	
10	100	CDB		CDE	Attorney General's Office,		005 000	
12	190	CDB	yes	CDF	Springfield	plan an annex or addition & parking facilities	\$35,932	
12	190	CDB	yes	CDF	Executive Mansion, Springfield	improvements	\$88,019	
12	190	CDB	yes	CDF	State Capitol Building, Springfield	upgrade life/safety and security systems	\$19,947	
12 12	190	CDB CDB	yes	CDF CDF	STATEWIDE	capital planning & condition assessment and analysis	\$3,389,055	
12	190	CDB	yes	CDF	STATEWIDE	abatement of hazardous materials	\$1,753,785	
12	190 190	CDB	yes	CDF	STATEWIDE	surveys of abatement of hazardous materials demolish buildings	\$94,503 \$82,050	
12		CDB	yes		STATEWIDE STATEWIDE	<u> </u>		
12	190	CDD	yes	CDF	STATEMIDE	refrigeration equipment	\$53,118	

		1	_		FY 2007 Reappr	opriations		
ART.	SEC.	Agency	thru CDB	Fund	Place	Project	HB 5740	Subtotal
12	190	CDB	yes	CDF	STATEWIDE	retrofit & upgrade mechanized refrigeration equipment	\$2,901,557	
12	190	CDB	yes	CDF	STATEWIDE	retrofit & upgrade mechanized refrigeration equipment	\$4,000,000	
12	190	CDB	yes	CDF	STATEWIDE	retrofit & upgrade mechanized refrigeration equipment	\$30,551	
12	190	CDB	yes	CDF	STATEWIDE	survey and modifications to meet ADA requirements survey and modifications to meet ADA requirements of	\$576,537	
12	190	CDB	yes	CDF	STATEWIDE	the Federal ADA	\$3,488,501	
12	190	CDB	yes	CDF	STATEWIDE	retrofit & upgrade mechanized refrigeration equipment	\$28,580	
12	190	CDB	yes	CDF	STATEWIDE	upgrade & remediate underground storage tanks	\$2,052,413	
12	190	CDB	yes	CDF	Statewide CFC's	retrofit & upgrade mechanized refrigeration equipment	\$782,922	
12	190	CDB	yes	CDF	Statewide CFC's	retrofit & upgrade mechanized refrigeration equipment	\$650,000	
12	320	CDB	yes	CDF	East St. Louis College Center	construction and remodeling of facilities	\$3,775,684	
12	360	CDB	yes	CDF	grants to units of local government & other eligible entities	land acquisition, construction, and rehabilitation projects universities, colleges, community colleges [G.O. Bond	\$7,518,746	
12	430	CDB	yes	CDF	Statewide	Act 3(a)]	\$130,000,000	
12	435	CDB	yes	CDF	Statewide	correctional facilities [G.O. Bond Act 3(b)]	\$85,000,000	
12	440	CDB	yes	CDF	Statewide	for deposit into the Conservation 2000 Fund [G.O. Bond Act 3(c)]	\$30,000,000	
12	445	CDB	yes	CDF	Statewide	mental and public health facilities [G.O. Bond Act 3(d)]	\$37,317,937	
12	450	CDB	yes	CDF	Statewide	State agencies, commission, authorities and public corporations [G.O. Bond Act 3(e)]	\$199,873,644	
12	455	CDB	yes	CDF	Statewide	water resource management projects [G.O. Bond Act 3(g)]	\$475,000	
12	330-350	CDB	yes	School Construction	STATEWIDE	School Construction Grants	\$71,674,558	
12	425	CDB	yes	School Construction	STATEWIDE	for school improvement projects	\$18,000,000	
12	205	CDB	yes	Tobacco Settlement Recovery	STATEWIDE	construction site archeological studies	\$100,000	
12	205	CDB	yes	Tobacco Settlement Recovery	STATEWIDE	demolish buildings	\$393,437	

					FY 2007 Reappr	opriations		
ART.	SEC.	Agency	thru CDB	Fund	Place	Project	HB 5740	Subtotal
12	205	CDB	yes	Tobacco Settlement Recovery	STATEWIDE	repair minor problems and emergencies	\$948,025	
12	203	СББ	yes	Recovery	STATEWIDE	repair inition problems and emergencies	\$340,023	
				Tobacco Settlement				
12	205	CDB	yes	Recovery	STATEWIDE	minor problems & emergencies	\$123,790	
				Tobacco Settlement				
12	205	CDB	yes	Recovery	STATEWIDE	survey for and abate hazardous materials	\$686,662	
12	200	CDD	yes	luccovery		SUBTOTAL	0000,002	\$736,740,624
					IL Center for Rehab and Education,			
12	60	CMS	yes	BI Bond	Roosevelt Rd., Chicago	upgrade kitchen & plumbing	\$186,723	
		G) (G		DY D	James R. Thompson Center,			
12	60	CMS	yes	BI Bond	Chicago	exterior columns	\$48,157	
10	50	CMC		CDE	Chicago Medical Center, Cook	for planning & beginning renovation of the office and lab	01 410 000	
12	50	CMS	yes	CDF	County	building facilities	\$1,412,823	
12	50	CMS	yes	CDF	Dixon State Garage, Lee County IL Center for Rehab and Education,	upgrade lighting & replace roof	\$240,981	
10	50	CMC		CDE	-		6110 050	
12	50	CMS	yes	CDF	Wood Rd., Chicago James R. Thompson Center,	upgrade fire & safety systems	\$118,253	
12	50	CMS	MOC	CDF	Chicago	upgrade mechanical	\$798,732	
12	30	CIVIS	yes	CDF	James R. Thompson Center,	upgrade mechanicar	\$190,132	
12	50	CMS	yes	CDF	Chicago	emergency generator	\$3,545,000	
12	30	CIVIS	yes	CDI	James R. Thompson Center,	emergency generator	\$3,343,000	
12	50	CMS	yes	CDF	Chicago	rehabilitating exterior columns	\$1,000,000	
12		CIVID	yes	CDI	James R. Thompson Center,	remaining exterior commis	\$1,000,000	
12	50	CMS	yes	CDF	Chicago	upgrade Building Security	\$655,000	
		01.12	jes	021	Medical Center (DCFS District	appraise Dunaing Seemily	4000,000	
12	50	CMS	yes	CDF	Office), Chicago	replace roof & upgrade mechanical & electrical systems	\$321,956	
			J		Research & Collection Center,	10	,	
12	50	CMS	yes	CDF	Springfield	expand surplus warehouse	\$590,035	
12	50	CMS		CDF	Rockford, Lee County	replace halon & upgrade air conditioning	\$424,590	
12	50	CMS	yes	CDF	Springfield Computer Facility	upgrade computer room & electrical system	\$408,304	
			. Ž		· · · · · · · · · · · · · · · · · · ·	SUBTOTAL		\$9,750,554
					Big Muddy Correctional Center,			
12	85	Corrections	yes	BI Bond	Jefferson Co.	replace door locking controls & intercom systems	\$2,673,891	
					Stateville Correctional, Joliet, Will			
12	85	Corrections		BI Bond	County	install fire alarm system	\$1,600,000	
12	85	Corrections	yes	BI Bond	STATEWIDE	upgrade water towers	\$144,138	
					Centralia Correctional Center,			
12	80	Corrections	yes	CDF	Clinton Co.	upgrade electrical	\$398,395	

		T	1	T	FY 2007 Reappi	opriations		
ART.	SEC.	Agency	thru CDB	Fund	Place	Project	HB 5740	Subtotal
					Centralia Correctional Center,			
12	80	Corrections	yes	CDF	Clinton Co.	replace cooling tower	\$622,457	
					Danville Correctional Center,			
12	80	Corrections	yes	CDF	Vermillion Co.	upgrade power plant	\$637,518	
12	80	Corrections	yes	CDF	Dixon Correctional Center, Lee Co	plan the upgrade & expansion of the medical care facility	\$51,300	
					Dwight Correctional Center,			
12	80	Corrections	yes	CDF	Livingston Co.	renovate buildings	\$274,847	
					Dwight Correctional Center,			
12	80	Corrections	yes	CDF	Livingston Co.	renovate housing unit C8	\$270,000	
					Dwight Correctional Center,			
12	80	Corrections	yes	CDF	Livingston Co.	renovate buildings	\$30,261	
					East Moline Correctional Center,			
12	80	Corrections	yes	CDF	Rock Island Co.	replace windows	\$544,361	
					East Moline Correctional Center,			
12	80	Corrections	yes	CDF	Rock Island Co.	complete replacement of absorption chiller	\$304,053	
					East Moline Correctional Center,			
12	80	Corrections	yes	CDF	Rock Island Co.	upgrade roofing	\$675,879	
					East Moline Correctional Center,			
12	80	Corrections	yes	CDF	Rock Island Co.	replace chiller/absorber	\$296,623	
					Graham Correctional Center,			
12	80	Corrections	yes	CDF	Montgomery Co.	upgrade building automation	\$900,000	
					Graham Correctional Center,			
12	80	Corrections	yes	CDF	Montgomery Co.	upgrade building automation & fire alarm system	\$128,020	
					Graham Correctional Center,			
12	80	Corrections	yes	CDF	Montgomery Co.	upgrade cooling towers	\$269,881	
					Graham Correctional Center,			
12	80	Corrections	yes	CDF	Montgomery Co.	upgrade mechanical systems	\$385,955	
12	80	Corrections	yes	CDF	Hopkins Park Correctional Center	infrastructure improvements	\$6,397,488	
					IL Youth Center, Harrisburg,	construct multi-purpose medical, vocational &		
12	80	Corrections	yes	CDF	Saline Co.	confinement building	\$375,000	
					IL Youth Center, Harrisburg,			
12	80	Corrections	yes	CDF	Saline Co.	upgrade utilities including gas & sewer	\$5,297,201	
					IL Youth Center, Rushville,	plan, design, construction, equipment & all other costs to		
12	80	Corrections	yes	CDF	Schyuler Co.	add cell house	\$4,646,763	
					IL Youth Center, St. Charles, Kane			
12	80	Corrections	yes	CDF	Co.	construct an R&C building, other improvements	\$1,993,694	
					Lawrence Correctional Center,			
12	80	Corrections	yes	CDF	Lawrence Co.	constructing two cell houses	\$158,637	
					Lincoln Correctional Center, Logar			
12	80	Corrections	yes	CDF	Co.	replace doors & locks	\$881,236	

				FY 2007 Reappr	opriations		
ART.	SEC.	Agency	thru CDB Fund	Place	Project	HB 5740 S	Subtotal
12	80	Corrections	yes CDF	Lincoln Correctional Center, Logan Co.	upgrade dietary freezers	\$1,801,700	
12	80	Corrections	yes CDF	Logan Correctional Center, Logan Co.	plan & begin upgrade of power plant	\$584,120	
12	80	Corrections	yes CDF	Logan Correctional Center, Logan Co.	renovate electrical distribution system	\$1,620,158	
12	80	Corrections	yes CDF	Logan Correctional Center, Logan Co.	construct medical building & dietary building	\$2,080,177	
12	80	Corrections	yes CDF	Menard Correctional Center, Randolph Co.	replace Admin building	\$1,000,000	
12	80	Corrections	yes CDF	Menard Correctional Center, Randolph Co. Menard Correctional Center,	renovate old hospital	\$56,569	
12	80	Corrections	yes CDF	Randolph Co. Menard Correctional Center,	replace Admin building replace toilets & waste lines at E/W cell house &	\$12,300,000	
12	80	Corrections	yes CDF	Randolph Co. Menard Correctional Center,	upgrade North cell house plumbing	\$369,350	
12	80	Corrections	yes CDF	Randolph Co. Pontiac Correctional Center,	plan & construct Admin building (from supplemental)	\$890,215	
12	80	Corrections	yes CDF	Livingston Co. Pontiac Correctional Center,	replace doors & frames	\$1,620,000	
12	80	Corrections	yes CDF	Livingston Co. Shawnee Correctional Center,	replace roof of Training Center & Industry	\$368,939	
12	80	Corrections	yes CDF	Johnson Co. Stateville Correctional, Joliet, Will	replace emergency generator	\$914,696	
12	80	Corrections	yes CDF	County Stateville Correctional, Joliet, Will	replace doors & locks	\$580,000	
12	80	Corrections	yes CDF	County Stateville Correctional, Joliet, Will	adult reception & classification center	\$1,406,145	
12	80	Corrections	yes CDF	County Stateville Correctional, Joliet, Will	plan & begin renovation of H & I houses	\$390,775	
12	80	Corrections	yes CDF	County Stateville Correctional, Joliet, Will	replacing windows in B House	\$2,500,000	
12	80	Corrections	yes CDF	County Stateville Correctional, Joliet, Will	replace power plant & utility distribution system upgrade electrical system & elevator; install HVAC	\$1,490,377	
12	80	Corrections	yes CDF	County Stateville Correctional, Joliet, Will	system	\$1,156,777	
12	80	Corrections	yes CDF	County Stateville Correctional, Joliet, Will	replace water line	\$203,202	
12	80	Corrections	yes CDF	County County	replace windows in cell house B all expenses for plan & construction of a maximum	\$2,831,344	
12	80	Corrections	yes CDF	STATEWIDE	security facility	\$87,950,457	
12	80	Corrections	yes CDF	STATEWIDE	necessary costs for medium security facility	\$83,625	

				T	FY 2007 Reap	propriations		
ART.	SEC.	Agency	thru CDB	Fund	Place	Project	HB 5740	Subtotal
4.0	0.0			GD T		all expenses for plan & construction of a female multi-	\$70.000 to	
12	80	Corrections	yes	CDF	STATEWIDE	security level correctional center	\$59,386,485	
12	80	Corrections	yes	CDF	STATEWIDE	necessary costs for a juvenile facility	\$1,260,525	
12	80	Corrections	yes	CDF	STATEWIDE	planning a medium security facility & land acquisition	\$2,629,428	
12	80	Corrections	yes	CDF	STATEWIDE	plan & replace windows	\$2,524,985	
12	80	Corrections	yes	CDF	STATEWIDE	replace roof system	\$53,645	
12	80	Corrections	yes	CDF	STATEWIDE	replace roofing system	\$183,246	
12	80	Corrections	yes	CDF	STATEWIDE	replace or upgrade security & monitoring systems	\$373,156	
12	80	Corrections	yes	CDF	STATEWIDE	replace roofing system	\$155,768	
12	80	Corrections	yes	CDF	STATEWIDE	replace roofing system	\$106,746	
12	80	Corrections	yes	CDF	STATEWIDE	replace security fencing	\$332,793	
12	80	Corrections	yes	CDF	STATEWIDE	upgrade fire & safety systems	\$2,037,256	
12	80	Corrections	yes	CDF	STATEWIDE	upgrade fire & safety systems	\$917,626	
12	80	Corrections	yes	CDF	STATEWIDE	upgrade water and wastewater	\$437,821	
12	80	Corrections	yes	CDF	STATEWIDE	upgrade water towers	\$1,661,379	
12	80	Corrections	yes	CDF	STATEWIDE	upgrade and renovate showers	\$545,110	
12	80	Corrections	yes	CDF	Statewide - various facilities	inspect & upgrade water towers	\$225,600	
12	80	Corrections	yes	CDF	Statewide - various facilities	replace doors & locks	\$1,740,694	
12	80	Corrections	yes	CDF	STATEWIDE	replace roofing systems	\$189,284	
		Corrections	705	CDI	Vandalia Correctional Center,	Teplace rooming systems	Ų100,201	
12	80	Corrections	yes	CDF	Fayette Co.	construct multi-purpose program building	\$90,656	
		001100110110	<i>J 65</i>	021	Vandalia Correctional Center,	plan and begin construction of a slaughter house & meat	400,000	
12	80	Corrections	yes	CDF	Fayette Co.	plant	\$127,978	
		Corrections	705	CDI	Vandalia Correctional Center,	convert Admin. building & plan construction of Admin.	V121,010	
12	80	Corrections	yes	CDF	Fayette Co.	Health Care Unit	\$308,406	
		Corrections	700	CDI	Vienna Correctional Center,	Trouble cure cine	4000, 100	
12	80	Corrections	yes	CDF	Johnson Co.	upgrade HVAC & replace water lines in 6 housing units	\$513,642	
12	00	Corrections	yes	CDI	Vienna Correctional Center,	upgrade 111/110 & replace water lines in a nousing arms	ψ010,012	
12	80	Corrections	yes	CDF	Johnson Co.	replace cooler & freezer	\$2,167,104	
12	00	Corrections	yes	CDI	Vienna Correctional Center,	replace cooler & freezer	φω,107,104	
12	80	Corrections	yes	CDF	Johnson Co.	plan upgrade power plant	\$4,457,550	
12	00	Corrections	yes	CDI	Johnson Co.	SUBTOTAL	\$1,107,000	\$234,583,107
12	30	Courts	VAS	BI Bond	Supreme Court Building, Spfld	renovate library & complete HVAC	\$235,000	ÇAO 1,000,107
	30	Courts	703	DI DONG	Elgin Appellate Court Building,	Tonovido norm y & comprete 111110	ψ200,000	
12	20	Courts	yes	CDF	Kane Co.	miscellaneous improvements	\$60,520	
12	20	Courts	yes	CDF	Supreme Court Building, Spfld	humidifier & water filtration	\$1,527,950	
12	20	Courts	yes	CDF	Supreme Court Building, Spfld	renovate HVAC system on 3rd floor	\$140,000	
12	20	Courts	yes	CDF	Supreme Court Building, Spfld Supreme Court Building, Spfld	replace roof	\$23,575	
12	20	Courts	-	CDF	Supreme Court Building, Spfld	replace roof	\$16,570	
12	20	Courts	yes	CD1	Supreme Court Bunding, Sprid	SUBTOTAL		\$2,003,615
						JUDIOTAL		φω, υυυ, υ10

					FY 2007 Reapp	propriations		
ART.	SEC.	Agency	thru CDB		Place	Project	HB 5740	Subtotal
						grants pursuant to the Build Illinois Act for public		
						infrastructure for business development, for small and		
3	45	DCEO	no	BI Bond	Statewide	large business development	\$10,343,825	
						grants pursuant to the Build Illinois Act for public		
						infrastructure for business development, for small and		
3	50	DCEO	no	BI Bond	Statewide	large business development	\$3,723,761	
						grants pursuant to the Build Illinois Act for public		
						infrastructure for business development, for small and		
3	55	DCEO	no	BI Bond	Statewide	large business development	\$2,381,114	
						grants pursuant to the Build Illinois Act for public		
						infrastructure for business development, for small and		
3	60	DCEO	no	BI Bond	Statewide	large business development	\$10,442,122	
						grants pursuant to the Build Illinois Act for public		
				_	_	infrastructure for business development, for small and		
3	65	DCEO	no	BI Bond	Statewide	large business development	\$4,986,051	
0	70	DCEO		DI D J	Statewide		66 000 000	
3	70 75	DCEO DCEO	no	BI Bond BI Bond		grants to companies to expand or construct ethanol plants grant - for Rare Isotope Accelerator	\$6,900,000 \$13,000,000	
3	75	DCEO	no	B1 B0N0	Argonne National Laboratory	grant - for Rare Isotope Accelerator grant - for Nanotechnology Research Institute for	\$13,000,000	
9	80	DCEO		BI Bond	Anganna National Laboratory	8	¢9 100 494	
3	δU	DCEO	no	DI DOIIU	Argonne National Laboratory	bondable infrastructure improvements grants and loans to local governments for infrastructure	\$3,188,434	
Q	90	DCEO	no	BI Bond	STATEWIDE	[4(a) of BI Bond Act]	\$301,713,361	
J	30	DCEO	110	DI DONG	STATEWIDE	grants and loans to local governments for economic	\$301,713,301	
3	95	DCEO	no	BI Bond	STATEWIDE	development [4(b) of BI Bond Act]	\$50,000,000	
0	00	DCLO	110	DI Dona	STATEWIDE	grants and loans to local governments for educ/health	400,000,000	
3	100	DCEO	no	BI Bond	STATEWIDE	[4(c) of BI Bond Act]	\$65,712,514	
	100	BCEC	110	DI Bond		conservation, opens spaces, and deposit into	V00,112,011	
3	105	DCEO	yes	CDF	Statewide	Conservation 2000 Fund [G.O. Bond Act 3(c)]	\$30,000,000	
			Ju			grants and loans to local governments for infrastructure	,,,,,,,,,,,,,,,,,,,,,,,,,,,,,,,,,,,,,,,	
3	110	DCEO	no	CDF	STATEWIDE	[3(l) of G.O. Bond Act]	\$46,829,075	
						grants to units of govt, ed facilities, and not-for-profit		
3	115	DCEO	no	Fund for IL's Future	STATEWIDE	orgs for infrastructure improvements and capitol projects	\$49,847,063	
						plan, design & access infrastructure related to Hi-Tech		
3	5	DCEO	no	CDF	DuPage Airport Authority	Business Campus	\$1,129,036	
					New Ford Technology Training			
3	10	DCEO	no	CDF	Center	plan, design, construction, & all other costs	\$6,000,000	
						partial match for plan, design, engineering, testing and		
3	20	DCEO	no	Coal Development	STATEWIDE	construction on low emissions boiler	\$551,947	
						partial match for plan, design, engineering, testing and	T	
3	20	DCEO	no	Coal Development	STATEWIDE	construction on low emissions boiler system	\$22,000,000	
3	25	DCEO	no	Coal Development	Statewide	Coal Demonstration Program	\$2,050,415	
3	30	DCEO	no	Coal Development	Statewide	Coal Development programs	\$6,000,000	

Statewide Stat	\$692,946 ,957,121 ,000,000 \$71,994 \$72,498	\$686,798,718
Statewide Revival Program Statewide Revival Program Statewide Revival Program Statewide	\$692,946 ,957,121 ,000,000 \$71,994 \$72,498	\$686,798,718
Fox Developmental Center, Dwight, Livingston Co. renovate water treatment plant S	,957,121 ,000,000 \$71,994 \$72,498	
12 125 DHS yes BI Bond Dwight, Livingston Co. renovate water treatment plant St.	,957,121 ,000,000 \$71,994 \$72,498	
12 125 DHS yes BI Bond Jacksonville, Morgan Co. Jacksonville, Morgan Co. Lacksonville, Lackson	,957,121 ,000,000 \$71,994 \$72,498	
12 125 DHS yes BI Bond Jacksonville, Morgan Co. replace dorm doors \$1,	,000,000 \$71,994 \$72,498	
Jacksonville Developmental Center, Morgan Co. 12 125 DHS yes BI Bond Morgan Co. 13 125 DHS yes BI Bond Rockford, Winnebago Co. 14 125 DHS yes BI Bond Cook Co. 15 110 DHS yes CDF Madison Co. 16 110 DHS yes CDF Madison Co. 17 110 DHS yes CDF Madison Co. 18 110 DHS yes CDF Madison Co. 19 110 DHS yes CDF Madison Co. 10 110 DHS yes CDF Madison Co. 110 DHS yes CDF Madison Co. 12 110 DHS yes CDF Madison Co. 13 110 DHS yes CDF Madison Co. 14 110 DHS yes CDF Madison Co. 15 110 DHS yes CDF Madison Co. 16 110 DHS yes CDF Madison Co. 17 110 DHS yes CDF Madison Co. 18 110 DHS yes CDF Madison Co. 19 110 DHS yes CDF Madison Co. 10 110 DHS yes CDF Madison Co. 11 110 DHS yes CDF Madison Co. 12 110 DHS yes CDF Madison Co. 13 110 DHS yes CDF Madison Co. 14 110 DHS yes CDF Randolph Co. 15 Chester Mental Health Center, 16 Chester Mental Health Center, 17 110 DHS yes CDF Randolph Co. 18 110 DHS yes CDF Randolph Co. 19 110 DHS yes CDF Randolph Co. 10 Chester Mental Health Center, 11 110 DHS yes CDF Randolph Co. 12 110 DHS yes CDF Randolph Co. 13 110 DHS yes CDF Randolph Co. 14 110 DHS yes CDF Randolph Co. 15 110 DHS yes CDF Randolph Co. 16 110 DHS yes CDF Randolph Co. 17 110 DHS yes CDF Randolph Co. 18 110 DHS yes CDF Randolph Co. 19 110 DHS yes CDF Randolph Co. 10 110 DHS yes CDF Randolph Co. 11 110 DHS yes CDF Randolph Co. 12 110 DHS yes CDF Randolph Co. 15 110 DHS yes CDF Randolph Co. 16 110 DHS yes CDF Randolph Co. 17 110 DHS yes CDF Randolph Co. 18 110 DHS yes CDF Randolph Co. 19 110 DHS yes CDF Randolph Co. 10 110 DHS yes CDF Randolph Co. 11 110 DHS yes CDF Randolph Co. 12 110 DHS yes CDF Randolph Co. 15 110 DHS yes CDF Randolph Co. 16 110 DHS yes CDF Randolph Co. 17 110 DHS yes CDF Randolph Co. 18 110 DHS Yes CDF Randolph Co. 19 110 DHS Yes CDF Randolph Co. 10 110 DHS Yes CDF Randolph Co. 11 110 DHS Yes CDF Randolph Co. 11 110 DHS Yes CDF Randolph Co. 12 110 DHS Yes CDF Randolph Co. 15 110 DHS Yes CDF Randolph Co. 16 110 DHS Yes CDF Randolph Co. 17 110 DHS Yes CDF Ra	,000,000 \$71,994 \$72,498	
12 125 DHS yes BI Bond Morgan Co. upgrade mechanicals in power plant S1,	\$71,994 \$72,498	
Singer Mental Health Center, Rockford, Winnebago Co. repair &/or replace roofs	\$71,994 \$72,498	
12 125 DHS yes BI Bond Rockford, Winnebago Co. repair &/or replace roofs Tinley Park Mental Health Center, Cook Co. Alton Mental Health Center, Madison Co. Construct two buildings at Forensic Complex S7. Alton Mental Health Center, Madison Co. Frenovate central dietary, phase II S1. Alton Mental Health Center, Madison Co. Frenovate Forensic & construct two buildings additions S3. Alton Mental Health Center, Madison Co. Frenovate Forensic & construct two buildings additions S3. Alton Mental Health Center, Madison Co. Frenovate Forensic & construct two buildings additions S3. Alton Mental Health Center, Madison Co. Frenovate Forensic & construct two buildings additions S3. Alton Mental Health Center, Madison Co. Frenovate Forensic & construct two buildings additions S3. Chester Mental Health Center, Chester Mental Health Center, T2 110 DHS yes CDF Randolph Co. Chester Mental Health Center, T2 110 DHS yes CDF Randolph Co. Chester Mental Health Center, T3. Chester Mental Health Center, Chester Mental Health Center, T4. Chester Mental Health Center, T5. Chester Mental Health Center, T6. Chester Mental Health Center, T8. Chester Mental Health Center, T9. T9. T9. T9. T9. T9. T9. T9	\$72,498	
Tinley Park Mental Health Center, Cook Co. 12	\$72,498	
12 125 DHS yes BI Bond Cook Co. upgrade fire/life safety systems & lighting Alton Mental Health Center, Madison Co. construct two buildings at Forensic Complex S7. Alton Mental Health Center, Madison Co. renovate central dietary, phase II \$1, Alton Mental Health Center, Madison Co. renovate Forensic & construct two building additions Alton Mental Health Center, Madison Co. rehab central dietary Chester Mental Health Center, Tenovate Forensic & construct two building additions Alton Mental Health Center, Chester Mental Health Center, Chest		
Alton Mental Health Center, Madison Co. Alton Mental Health Center, Alton Mental Health Center, Alton Mental Health Center, Madison Co. Alton Mental Health Center, Madison Co. Alton Mental Health Center, Alton Mental Health Center, Madison Co. Chester Mental Health Center, Chester Mental Health Center, Madison Co. Chester Mental Health Center, Chester Mental Health Center, Chester Mental Health Center, Madison Co. Chester Mental Health Center, Chester Mental Health Cente		
12 110 DHS yes CDF Madison Co. construct two buildings at Forensic Complex \$7, Alton Mental Health Center, 12 110 DHS yes CDF Madison Co. renovate central dietary, phase II \$1, Alton Mental Health Center, 12 110 DHS yes CDF Madison Co. renovate Forensic & construct two building additions \$3, Alton Mental Health Center, 12 110 DHS yes CDF Madison Co. rehab central dietary \$5, Chester Mental Health Center, 12 110 DHS yes CDF Randolph Co. complete replacement of smoke & heat detectors \$5, Chester Mental Health Center, 12 110 DHS yes CDF Randolph Co. Upgrade HVAC systems \$5, Chester Mental Health Center, 12 110 DHS yes CDF Randolph Co. replace smoke/heat detectors	139 490	
Alton Mental Health Center, Madison Co. It also DHS Madison Co. Madison Co. Madison Co. Madison Co. Madison Co. It also DHS Madison Co. Madison Co. Madison Co. Madison Co. It also DHS Madison Co. Madison Co. Madison Co. It also DHS Madison Co. Chester Mental Health Center, Madison Co. Chester Mental Health Center, Madison Co. Chester Mental Health Center, Chester Mental Health Center, Chester Mental Health Center, Madison Co. Chester Mental Health Center, Chester Mental Health Center, Chester Mental Health Center, Madison Co. Chester Mental Health Center, Chester Mental Health Center, Chester Mental Health Center, Madison Co. Chester Mental Health Center, Chester Mental Health Center, Chester Mental Health Center, Madison Co. Chester Mental Health Center, Chester Mental Health Center, Chester Mental Health Center, Randolph Co. Chester Mental Health Center, Chester Mental Health Center, Chester Mental Health Center, Randolph Co. Teplace smoke/heat detectors	. 139. 490	
12 110 DHS yes CDF Madison Co. renovate central dietary, phase II \$1, Alton Mental Health Center, Madison Co. renovate Forensic & construct two building additions \$3, Alton Mental Health Center, Alton Mental Health Center, Madison Co. rehab central dietary \$3, Chester Mental Health Center, Randolph Co. Upgrade HVAC systems Chester Mental Health Center, Randolph Co. replace smoke/heat detectors	, 100, 100	
Alton Mental Health Center, Madison Co. It is a life of the property of the	074 000	
12 110 DHS yes CDF Madison Co. renovate Forensic & construct two building additions \$3,	,051,062	
Alton Mental Health Center, 12 110 DHS yes CDF Madison Co. rehab central dietary S Chester Mental Health Center, Randolph Co. complete replacement of smoke & heat detectors Chester Mental Health Center, Chester Mental Health Center, Randolph Co. Upgrade HVAC systems Chester Mental Health Center, Randolph Co. replace smoke/heat detectors		
12 110 DHS yes CDF Madison Co. rehab central dietary S Chester Mental Health Center, 12 110 DHS yes CDF Randolph Co. complete replacement of smoke & heat detectors Chester Mental Health Center, 12 110 DHS yes CDF Randolph Co. Upgrade HVAC systems S Chester Mental Health Center, 12 110 DHS yes CDF Randolph Co. replace smoke/heat detectors	,900,000	
Chester Mental Health Center, Randolph Co. Chester Mental Health Center, Chester Mental Health Center, Chester Mental Health Center, Randolph Co. Upgrade HVAC systems Chester Mental Health Center, Randolph Co. Teplace smoke/heat detectors	0107 544	
110 DHS yes CDF Randolph Co. complete replacement of smoke & heat detectors Standolph Co. Chester Mental Health Center, 12 110 DHS yes CDF Randolph Co. Upgrade HVAC systems Standolph Co. Chester Mental Health Center, Chester Mental Health Center, 12 110 DHS yes CDF Randolph Co. replace smoke/heat detectors Chester Mental Health Center, Chester Mental Health	\$187,544	
Chester Mental Health Center, Randolph Co. Upgrade HVAC systems Chester Mental Health Center, Randolph Co. Teplace smoke/heat detectors	¢440,000	
12 110 DHS yes CDF Randolph Co. Upgrade HVAC systems S 12 110 DHS yes CDF Randolph Co. replace smoke/heat detectors	\$440,000	
Chester Mental Health Center, 12 110 DHS yes CDF Randolph Co. replace smoke/heat detectors	¢500 176	
12 110 DHS yes CDF Randolph Co. replace smoke/heat detectors	\$590,176	
	\$65,032	
12 110 DHS yes CDF Chicago Read, Cook County renovate West Campus shower & toilet rooms	\$134,469	
	\$83,549	
J J	\$398,432	
Choate Mental Health Center,	7000,402	
	,634,229	
Elgin Mental Health Center, Kane	,001,220	
	,107,902	
Elgin Mental Health Center, Kane	,101,002	
	,942,071	
Elgin Mental Health Center, Kane	, , , , , , , , , ,	
	704.070	
Fox Developmental Center, replace doors and flooring, repair walls in Main &	. / U4. U/3	
	,704,073	
Fox Developmental Center,		
12 110 DHS yes CDF Dwight, Livingston Co. upgrade fire alarms	\$517,397	

				FY 2007 Reappr	opriations		
ART.	SEC.	Agency	thru CDB Fund	Place	Project	HB 5740	Subtotal
AILI.	SEC.	Agency	CDD Fullu	Fox Developmental Center,	Troject	110 3740	Subtotai
12	110	DHS	yes CDF	Dwight, Livingston Co.	replace & repair interior doors	\$815,475	
	1		J 52 52 5	Howe Developmental Center,		7727,217	
12	110	DHS	yes CDF	Tinley Park, Cook Co.	completing upgrade of tunnels, phase II	\$366,920	
			, , , , , , , , , , , , , , , , , , ,	Howe Developmental Center,	1 0 10		
12	110	DHS	yes CDF	Tinley Park, Cook Co.	renovate residential buildings	\$76,196	
				Howe Developmental Center,			
12	110	DHS	yes CDF	Tinley Park, Cook Co.	complete replacement of HVAC	\$1,400,000	
				Howe Developmental Center,			
12	110	DHS	yes CDF	Tinley Park, Cook Co.	plan/replace Absorption Type A/C	\$450,000	
				Howe Developmental Center,			
12	110	DHS	yes CDF	Tinley Park, Cook Co.	renovate residences	\$467,174	
10	110	DIIG	CDE	Howe Developmental Center,		0705 000	
12	110	DHS	yes CDF	Tinley Park, Cook Co. IL School for the Deaf.	upgrade plumbing in kitchen	\$735,000	
10	110	DHC	CDE	,	nonless IN/AC un grade electrical nonless de one	0191 964	
12	110	DHS	yes CDF	Jacksonville, Morgan Co. IL School for the Deaf,	replace HVAC, upgrade electrical, replace doors	\$131,264	
12	110	DHS	yes CDF	Jacksonville, Morgan Co.	renovate High School	\$674,764	
12	110	DIIS	yes CDI	IL School for the Deaf,	Tellovate Trigii School	3074,704	
12	110	DHS	yes CDF	Jacksonville, Morgan Co.	renovate High School building, phase II	\$957,778	
12	110	Biis	yes ebi	IL School for the Deaf,	renovate High School building, plase H	\$667,776	
12	110	DHS	yes CDF	Jacksonville, Morgan Co.	replace roof & upgrade mechanical at Burns Gym	\$293,209	
		-	J	IL School for the Deaf,	7		
12	110	DHS	yes CDF	Jacksonville, Morgan Co.	replace visual alert system	\$60,496	
				IL School for the Visually			
12	110	DHS	yes CDF	Impaired, Jacksonville, Morgan Co.	renovate auditorium, classroom & Admin buildings	\$2,317,225	
				IL School for the Visually			
12	110	DHS	yes CDF	Impaired, Jacksonville, Morgan Co.	renovate power plant & associated equipment	\$400,000	
10	110	DHC	CDE	IL School for the Visually		61 950 794	
12	110	DHS	yes CDF	Jacksonville Developmental Center,	renovate classrooms in building 17	\$1,250,724	
12	110	DHS	yes CDF	Morgan Co.	renovate Power House	\$698,226	
12	110	DIIS	yes CDI	Kiley Development Center,	Tenovate i ower flouse	\$030,220	
12	110	DHS	yes CDF	Waukegan, Lake Co.	convert facility to natural gas	\$261,693	
	110		Jes (551	Kiley Development Center,	convert menty to natural Sus	Ψω01,000	
12	110	DHS	yes CDF	Waukegan, Lake Co.	renovate homes, phase II	\$85,322	
			J	Lincoln Developmental Center,	real control of the c	700,022	
12	110	DHS	yes CDF	Logan Co.	four 10 bed homes	\$6,225,111	
				Ludeman Developmental Center,			
12	110	DHS	yes CDF	Park Forest, Cook Co.	renovate residential buildings	\$206,687	

	1		_	FY 2007 Reapp	ropriations		
ADT	CEC	A	thru E	DI	Dontors	IID 5740	C1-4-4-1
ART.	SEC.	Agency	CDB Fund	Place Ludeman Developmental Center,	Project	HB 5740	Subtotal
12	110	DHS	yes CDF	Park Forest, Cook Co.	replace plumbing, HVAC & boiler systems	\$742,685	
12	110	DIIS	ycs CD1	Ludeman Developmental Center,	replace plumbing, ITVAC & bolici systems	ψ11£,000	
12	110	DHS	yes CDF	Park Forest, Cook Co.	renovate residential & neighborhood homes	\$572,072	
	110		Jes ess	Ludeman Developmental Center,	Tonovaro rozzaonia de nozgradornoda nomos	7012,012	
12	110	DHS	yes CDF	Park Forest, Cook Co.	upgrade electrical panel	\$1,171,608	
				Ludeman Developmental Center,			
12	110	DHS	yes CDF	Park Forest, Cook Co.	repair & replace furnaces & duct work	\$416,942	
				Mabley Developmental Center,			
12	110	DHS	yes CDF	Dixon, Ogle Co.	renovate residential buildings	\$588,478	
				Mabley Developmental Center,			
12	110	DHS	yes CDF	Dixon, Ogle Co.	replace mechanicals & upgrade fire alarm system	\$264,980	
				Madden Mental Health Center,			
12	110	DHS	yes CDF	Hines, Cook Co.	renovate pavilions	\$108,724	
10	110	DHC	CDE	Madden Mental Health Center,		0001 100	
12	110	DHS	yes CDF	Hines, Cook Co. Madden Mental Health Center,	renovate pavilions for safety/security	\$691,168	
12	110	DHS	yes CDF	Hines, Cook Co.	renovate dietary	\$858,550	
12	110	DHS	yes CDF	Murray Developmental Center,	Tenovate thetal y	\$636,330	
12	110	DHS	yes CDF	Centralia, Clinton Co.	complete renovation of boiler house	\$3,400,000	
12	110	DIIS	Jes CD1	Murray Developmental Center,	complete renovation of boner nouse	ψ0, 100, 000	
12	110	DHS	yes CDF	Centralia, Clinton Co.	replace emergency management system	\$550,968	
			J 52 52 2	Shapiro Developmental Center,		7,000,000	
12	110	DHS	yes CDF	Kankakee Co.	plan & begin renovation of dietary	\$295,363	
				Shapiro Developmental Center,			
12	110	DHS	yes CDF	Kankakee Co.	replace steam and condensate lines	\$75,197	
				Shapiro Developmental Center,			
12	110	DHS	yes CDF	Kankakee Co.	plan upgrade of steam & condensate lines	\$98,284	
				Shapiro Developmental Center,			
12	110	DHS	yes CDF	Kankakee Co.	replace water mains & valves	\$765,085	
10	110	DHG	CDE	Shapiro Developmental Center,		0707 000	
12	110	DHS	yes CDF	Kankakee Co. Shapiro Developmental Center,	remedy fire damper deficiencies	\$765,862	
12	110	DHS	yes CDF	Kankakee Co.	replace sewer system in South Campus	\$2.056.004	
12	110	טחט	yes CDF	Singer Mental Health Center,	Teplace sewer system in South Campus	\$2,056,004	
12	110	DHS	yes CDF	Rockford, Winnebago Co.	renovate mechanicals & residential areas	\$723,408	
12	110	DIIS	yes CDI	Singer Mental Health Center,	Tenovate mechanicais & residential areas	\$725,400	
12	110	DHS	yes CDF	Rockford, Winnebago Co.	renovate patient units, phase II	\$3,100,000	
			J	Singer Mental Health Center,	Parado II	, , , , , , , , , , , , , , , , , , , ,	
12	110	DHS	yes CDF	Rockford, Winnebago Co.	upgrade fire alarm system	\$603,742	
			,	Singer Mental Health Center,	, , , , , , , , , , , , , , , , , , ,		
12	110	DHS	yes CDF	Rockford, Winnebago Co.	renovate dietary & stores	\$214,803	
12	110	DHS	yes CDF	STATEWIDE	replace roofs	\$270,007	

	T				FY 2007 Reappr	opriations		
ART.	SEC.	Agency	thru CDB	Fund	Place	Project	HB 5740	Subtotal
						plan & begin construction of a facility for sexually		
12	110	DHS		CDF	STATEWIDE	violent persons	\$135,896	
12	110	DHS		CDF	STATEWIDE	repair roofs	\$1,732,606	
12	110	DHS		CDF	STATEWIDE	repairing or replacing roofing	\$851,559	
12	110	DHS	yes	CDF	STATEWIDE	replace & repair roofing	\$956,578	
12	110	DHS	yes	CDF	STATEWIDE	replace & repair roofs	\$933,496	
12	110	DHS	yes	CDF	STATEWIDE	replace & repair roofing systems	\$150,811	
					Tinley Park Mental Health Center,			
12	110	DHS	yes	CDF	Cook Co.	complete life safety improvements	\$600,000	
					Treatment & Detention Facility,			
12	110	DHS	yes	CDF	Joliet	improve admin building for life/safety	\$160,000	
12	115	DHS	yes	CDF	IL School for the Visually Impaired, Jacksonville, Morgan Co.	renovate power plant & associated equipment	\$224,019	
				Tobacco Settlement				
12	120	DHS	yes	Recovery	STATEWIDE	tuck pointing	\$171,772	
12	120	DHS	yes	Tobacco Settlement Recovery	STATEWIDE	tuck pointing exterior & repair masonry SUBTOTAL	\$394,844	\$77,110,122
12	145	DMA	*****	BI Bond	Lawrenceville Armory	rehab exterior & replace roofing system	\$177,017	\$77,110,122
12	143	DMA	yes	DI DONU	Lawrenceville Armory	Teliab exterior & replace footing system	\$177,017	
12	140	DMA	1/06	CDF	Plaamington Armony McLoan Co.	rehab mechanical/electrical system & renovate interior	\$2,839,158	
12	140	DMA		CDF	Cairo Armory, Alexander Co.	replace roof & renovate interior & exterior	\$587,160	
12	140	DMA	-	CDF	Camp Lincoln, Spfld	construct military academy	\$506,399	
12	140	DMA	-	CDF	Elgin Armory, Kane Co.	upgrade interior & exterior	\$820,653	
12	140	DIVIA	yes	CDI	Eight Atmory, Kane Co.	complete mechanical/electrical systems upgrade,	\$620,033	
12	140	DMA	T/OC	CDF	Macomb Armory, McDonough Co.		\$2,565,000	
12	140	DMA	yes	CDF	Maconib Armory, McDonough Co.	Tenovate interior, instan kitchen	\$2,303,000	
12	140	DMA	yes	CDF	Macomb Armory, McDonough Co.	replace mechanical & electrical & install kitchen	\$814,991	
12	140	DMA		CDF	Mattoon, Coles Co.	replace roof & renovate interior & exterior	\$152,517	
12	140	DMA		CDF	North Riverside	rehab interior & exterior	\$270,402	
12	140	DMA	-	CDF	Northwest Armory	replace mechanical	\$170,611	
12	140	DMA		CDF	Northwest Armory	renovate interior & exterior	\$234,682	
12	140	DMA		CDF	Northwest Armory	upgrade electrical system	\$2,815,000	
12	140	DMA		CDF	STATEWIDE	replace roofing systems, windows & doors, and rehab exterior walls	\$76,244	
12	140	DMA	yes	CDF	Sycamore	replace electrical system, renovate interior, install a/c	\$210,505	010 040 000
						SUBTOTAL	l e	\$12,240,339

					FY 2007 Reappr	opriations		
ART.	SEC.	Agency	thru CDB		Place	Project	HB 5740	Subtotal
				Abandoned Mined Lands Reclamation Council Federal		grants & contracts to conduct research, planning &		
5	395	DNR	no	Trust	STATEWIDE	construction to eliminate hazards of Abandoned Mines	\$18,929,906	
5	335	DNR	no	BI Bond	STATEWIDE	Public Museums for permanent improvements	\$6,876,936	
5	340	DNR	no	BI Bond	Lake Michigan Shoreline, Chicago	costs associated with shoreline	\$7,000,000	
	345, 350,			_				
5	410	DNR	no	BI Bond	Statewide	well plugging and restoration	\$216,647	
5	360	DNR	no	BI Bond	Lake Michigan Shoreline, Chicago	repair	\$76,789	
5	375	DNR	no	BI Bond	Lower Des Plaines River	drain/flood control	\$189,520	
5	380	DNR	no	BI Bond	Indian & Midlothian Creeks	flood damage & control	\$32,507	
						grants & contracts for Well Plugging & Restoration		
5	330	DNR	no	BI Bond	STATEWIDE	Projects	\$1,429,862	
					Goose Lake Prairie Natural Area,			
12	75	DNR		BI Bond	Grundy Co.	rehab Visitors' Center exterior	\$26,605	
12	75	DNR	yes	BI Bond	Weldon Springs, DeWitt Co.	improve campgrounds	\$47,232	
5	80	DNR	no	CDF	STATEWIDE	Open Space Land Acquisition & Development grants	\$22,034,981	
						IL River Basin Conservation Reserve Enhancement		
5	85	DNR	no	CDF	STATEWIDE	Program	\$3,476,752	
						IL River Basin Conservation Reserve Enhancement		
5	90	DNR	no	CDF	STATEWIDE	Program	\$692,823	
L		D11D		CD F		100 Year Floodplain Project: for lands, buildings,	2200 044	
5	95	DNR	no	CDF	STATEWIDE	structures	\$503,341	
5	100	DNR	no	CDF	STATEWIDE	Flood Hazard Mitigation Projects	\$11,000,000	
5	105	DNR	no	CDF	STATEWIDE	waterway improvements	\$21,416,736	
5	110	DNR	no	CDF	STATEWIDE	Flood Hazard Mitigation Plans	\$81,279	
5	405	DNR	no	CDF	STATEWIDE	IL Open Land Trust Program	\$4,535,000	
	115, 120,							
5	125, 130		no	CDF	STATEWIDE	grants to Public Museums for permanent improvements	\$11,654,125	
5	70	DNR	no	CDF	STATEWIDE	State match for Corps projects	\$984,529	
5	75	DNR	no	CDF	Statewide	State match for Corps projects	\$3,237,550	
12	65	DNR	yes	CDF	Argyle Lake State Park	upgrade sewage treatment system	\$254,804	
			J		Babe Woodyard State Natural	J	,	
12	65	DNR	yes	CDF	Areas, Vermillion Co.	develop site & associated land acquisition	\$2,610,485	
					Beaver Dam State Park, Macoupin			
12	65	DNR	yes	CDF	Co.	replace sewage system	\$61,779	
					Carlyle Lake State Parks, Clinton			
12	65	DNR	yes	CDF	Co.	infrastructure & site improvements	\$790,743	
					Carlyle Lake State Parks, Clinton	•		
12	65	DNR	yes	CDF	Co.	road & site improvements	\$1,477,424	

				FY 2007 Reappr	opriations		
		_	thru				
	SEC.	Agency		Fund Place	Project	HB 5740	Subtotal
12	65	DNR	yes CDF	Eagle Creek, Moultrie Co.	lake access boat docks	\$261,162	
12	65	DNR	yes CDF	Ferne Clyffe, Johnson Co.	replace campground sewage treatment	\$367,254	
12	65	DNR	yes CDF	Fox Ridge, Coles Co.	replace spillway	\$119,723	
12	65	DNR	yes CDF	Goose Lake, Grundy Co.	floating boardwalk	\$40,980	
12	65	DNR	yes CDF	Hennepin, Bureau Co.	railroad bridges	\$859,185	
				Horseshoe Lake Conservation Area			
12	65	DNR	yes CDF	Alexander Co.	dam rehab & land acquisition	\$842,605	
12	65	DNR	yes CDF	I&M Canal	DuPage River spillway	\$95,415	
12	65	DNR	yes CDF	IL Beach State Park, Lake Co.	replace sanitary sewer lines	\$442,120	
				Kankakee River State Park,			
12	65	DNR	yes CDF	Kankakee Co.	plan & construct a sanitary sewer system	\$4,980,718	
				Moraine Hills State Park, McHenry			
12	65	DNR	yes CDF	Co.	replacement of restrooms & upgrading the water system	\$82,922	
12	65	DNR	yes CDF	New DNR Building, Springfield	construction of office building & interpretive center	\$167,344	
12	65	DNR	yes CDF	Red Hills, Lawrence County	miscellaneous improvements	\$44,740	
				Research & Collections Center,	·		
12	65	DNR	yes CDF	Spfld	renovate interior	\$77,721	
				Rock Cut State Park, Winnebago			
12	65	DNR	yes CDF	Co.	upgrade sewage system	\$1,812,452	
12	65	DNR	yes CDF	Sam Parr, Jasper County	recreational facilities	\$667,025	
12	65	DNR	yes CDF	Siloam Springs, Adams Co.	office/service area	\$1,119,114	
				Sparta World Shooting Complex,			
12	65	DNR	yes CDF	Randolph Co.	construct complex	\$7,380,382	
12	65	DNR	yes CDF	Spring Lake, Tazewell Co.	levee & shoreline	\$81,871	
			7	7 8	water resource management projects as authorized in	, , , , ,	
5	415	DNR	no CDF	Statewide	G.O. bond act Sec. 3 (g)	\$20,000,000	
					grants and loans to local governments for infrastructure	,,.	
5	420	DNR	no CDF	Statewide	[3(l) of G.O. Bond Act]	\$20,000,000	
5	425	DNR	no CDF	Statewide	Open Land Trust Program [G.O. Bond Act 3(m)]	\$25,000,000	
12	65	DNR	yes CDF	STATEWIDE	land acquisition	\$274,539	
12	65	DNR	yes CDF	STATEWIDE	replace/repair roofing systems	\$245,000	
12	65	DNR	yes CDF	STATEWIDE	construct Hazardous Material Storage Buildings	\$9,935	
		21110	jes esi	SITIEWIDE	capital improvements at parks, conservation areas and	\$0,000	
12	65	DNR	yes CDF	STATEWIDE	various State facilities	\$1,271,648	
12	65	DNR	yes CDF	STATEWIDE	renovate lodge & concession buildings	\$3,550,040	
12	65	DNR	yes CDF	STATEWIDE	dams & bridges	\$565,539	
12	65	DNR	yes CDF	STATEWIDE	replacing roofing systems	\$176,041	
12	65	DNR	yes CDF	STATEWIDE	replacing vault toilets	\$333,369	
12	65	DNR	yes CDF	STATEWIDE	replace & construct vault toilets	\$501,497	
12	65	DNR	yes CDF	STATEWIDE	replace roofs	\$167,660	
12	65	DNR	yes CDF	STATEWIDE	roofing systems	\$325,528	
12	65	DNR	7	STATEWIDE	roofing systems	\$206,925	
12	65	DNR	· ·	STATEWIDE	rehab dams	\$450,002	
12	งง	DINK	yes CDF	STATEWIDE	renan dalus	\$40U,UUZ	

	FY 2007 Reappropriations										
A DOT	CEC	A	thru	т. 1	ni.	n	IID 5740	Class			
ART. 12	SEC. 65	Agency DNR	CDB	Fund CDF	Place STATEWIDE	Project	HB 5740	Subtotal			
12	00	DNK	yes	CDF		constructing vault toilets	\$137,897				
10	er.	DND		CDE	Waste Management & Research		0050 070				
12	65	DNR	yes	CDF	Center	construct garage & storage area	\$358,676				
12	65	DNR	yes	CDF	Weldon Springs, DeWitt Co.	residence utilities	\$40,000				
10	0.5	DND		CDE	White Pines Forest State Park, Ogle		004 004				
12	65	DNR	yes	CDF	Co.	replace sewer system	\$21,884				
10		DIVID		CD F	White Pines Forest State Park, Ogle						
12	65	DNR	yes	CDF	Co.	sewer system replacement	\$44,503				
12	65	DNR	yes	CDF	Wildlife Prairie Park, Peoria Co.	rehab sewer treatment	\$767,500				
					William W. Powers Fish & Wildlife						
12	65	DNR	yes	CDF	Area, Cook Co.	replace sewer lines & lift station	\$294,553				
				Conservation 2000		land & long-term easements & cost- shared management					
5	205-210	DNR	no	Projects	STATEWIDE	practices	\$8,911,140				
				Federal Title IV							
				Fire Protection							
5	215	DNR	no	Assistance	STATEWIDE	Rural Community Fire Protection Programs	\$678,703				
					North Marina Point at Winthrop	rehab, reconstruct, repair, replace fixed assets &					
5	385	DNR	no	IL Beach Marina	Harbor	improve facilities	\$876,495				
				IL Forestry							
5	235	DNR	no	Development	STATEWIDE	Timber Growers Forestry Management Practices	\$1,285,048				
				IL Forestry		V					
5	245	DNR	no	Development	STATEWIDE	Forest Stewardship Technical Assistance	\$325,371				
						preservation & maintenance of High Quality Habitat					
5	170	DNR	no	IL Habitat Fund	STATEWIDE	Lands	\$2,536,643				
						preservation/maintenance of High Quality Fish &	. ,				
						Wildlife Habitat & to promote the Heritage of Outside					
						Sports in IL from revenue derived from the sale of					
5	180	DNR	no	IL Habitat Fund	STATEWIDE	Sportsmen Series License Plates	\$630,259				
	100	Divie	110	Land & Water		Sportsmen Series Election Faces	, 000, 200				
5	190	DNR	no	Recreation	STATEWIDE	Outdoor Recreation Programs	\$23,073,974				
	100	Diviv	110	Natural Areas		Outdoor recreation ringrams	ψ20,070,071				
5	145	DNR	no	Acquisition Fund	STATEWIDE	acquisition, preservation & stewardship of Natural Areas	\$9,870,996				
3	110	DIVIC	110	Off-Highway	STATEWIDE	acquisition, preservation & stewardship or rvatural Areas	\$3,070,330				
5	195	DNR	no	Vehicle Trails	STATEWIDE	grants for Off-Highway Vehicle Trails	\$2,188,475				
3	133	DIVIC	110	Open Space Lands	STATEWIDE	grains for Off-frighway Venicle Italis	ψ£,100,473				
				Acquisition &							
E	150	DNR	no	Development	STATEWIDE	Open Space Land Acquisition & Development grants	\$70,990,559				
5	130	DINK	no	Park &	STATEWIDE	Open Space Land Acquisition & Development grants	\$70,990,559				
_	970 975	DND			CT A TEMUDE	Librariah a	¢10.000				
5	270-275	DNR	no	Conservation	STATEWIDE	bike paths	\$10,900				
_e	000	DND		Park &	CT A TEVADE	le la Calve	0000 000				
5	300	DNR	no	Conservation	STATEWIDE	multiple use facilities	\$686,826				
<u>ا</u> ـ	010	DND		Park &	CIT A TIEVLUDE	multiple use facilities & projects, including repair &	01 000 010				
5	310	DNR	no	Conservation	STATEWIDE	maintenance, rehab & construction	\$1,602,649				

					FY 2007 Reapp	ropriations		
ART.	SEC.	Agency	thru CDB	Fund	Place	Project	HB 5740	Subtotal
5	280, 290	DNR	no	Park & Conservation Park &	STATEWIDE	Bike Path grants	\$15,282,361	
5	305	DNR	no	Conservation Park &	STATEWIDE	land develop & maintain bike paths develop & maintain recreational trails & related projects	\$5,155,800	
5	320	DNR	no	Conservation Snowmobile Trail	STATEWIDE	per Intermodal Surface Transportation	\$6,842,253	
5	225	DNR	no	Establishment	Nonprofit Clubs & Organizations	Snowmobile Trails	\$170,383	
5	15 30	DNR DNR	no	State Boating Act	Local Government STATEWIDE	Snowmobile Trails Pasting Infrastructure grants Program	\$448,995	
5	35	DNR	no	State Boating Act State Boating Act	STATEWIDE	Boating Infrastructure grants Program Boating Facilities	\$2,640,493 \$4,346,779	
5	5	DNR	no	State Boating Act	STATEWIDE	Boat Access Area	\$3,364,972	
5	135	DNR	no	State Furbearer	STATEWIDE	conservation of furbearing mammals per Sec. 5/1.32 of the Wildlife Code	\$258,323	
5	260	DNR	no	State Migratory Waterfowl Stamp	STATEWIDE	attract Waterfowl & improve public migratory Waterfowl areas	\$2,814,800	
					Sparta World Shooting Complex,			
5	48	DNR	yes	State Parks	Randolph Co.	development and construction & debt service expenses	\$9,819,566	
5	45	DNR	no	State Parks	STATEWIDE	multiple use facilities (park & trail purposes)	\$927,920	
						conservation of pheasants per Sec. 5/1.31 of the Wildlife		
5	160	DNR	no	State Pheasant	STATEWIDE	Code	\$1,385,663	
12	70	DNR	yes	Tobacco Settlement Recovery	IL Beach, Lake Co.	stabilize shoreline	\$390,055	
12	70	DNR	yes	Tobacco Settlement Recovery	STATEWIDE	maintain lodge & concession facilities	\$23,211	
12	70	DIVIC	yes	Tobacco Settlement	STATEWIDE	maintain louge & concession facilities	\$23,211	
12	70	DNR	yes	Recovery	STATEWIDE	rehab or replace playground equipment	\$74,649	
5	50	DNR	no	Wildlife & Fish	STATEWIDE	Wildlife Conservation & Restoration	\$8,024,760	
				,,,,,,,,,,,,,,,,,,,,,,,,,,,,,,,,,,,,,,,		construction & renovation of waste reception facilities for recreational boaters & grants per the Clean Vessel	,,,,,,,,,,,,,,,,,,,,,,,,,,,,,,,,,,,,,,,	
5	60	DNR	no	Wildlife & Fish	STATEWIDE	Act	\$505,977	
						SUBTOTAL		\$399,968,822
12	160	DoR		BI Bond	Willard Ice Building, Spfld	curtain wall renovation	\$38,950	
12	160	DoR	yes	BI Bond	Willard Ice Building, Spfld	complete upgrade plumbing system	\$600,000	
12	150	DoR	yes	CDF	Willard Ice Building, Spfld	renovate interior & upgrade HVAC	\$2,970,513	
12	150	DoR	yes	CDF	Willard Ice Building, Spfld	upgrade parking lot/deck structural repair	\$519,034	
12	150	DoR	yes	CDF	Willard Ice Building, Spfld	upgrade plumbing	\$908,359	
12	150	DoR	yes	CDF	Willard Ice Building, Spfld	replace dock exhaust system	\$555,000	
12	150	DoR	yes	CDF	Willard Ice Building, Spfld	complete upgrade of management controls	\$400,000	
12	150	DoR	yes	CDF	Willard Ice Building, Spfld	concrete stairway & complete parking deck	\$285,000	

	1				FY 2007 Reappr	opriations		
ART.	SEC.	Agency	thru CDB	l .	Place	Project	HB 5740	Subtotal
12	150	DoR	yes	CDF	Willard Ice Building, Spfld	upgrade building management controls	\$3,496,768	
12	155	DoR	yes	Tobacco Settlement Recovery	Willard Ice Building, Spfld	complete security system upgrade	\$110,394	
	1		1		1	SUBTOTAL		\$9,884,018
12	90	EMA	yes	CDF	IL Emergency Management Agency		\$658,668	0070 000
	1	1	1		1	SUBTOTAL	<u> </u>	\$658,668
15	25	EPA EPA	no	Anti-Pollution	STATEWIDE	local governments to plan, construct, rehab Wastewater Treatment Facilities	\$5,848,400	
15	15-20	EPA	no	Anti-Pollution	STATEWIDE	deposit into Water Revolving Loan Fund compliance grants to local governments for sewer	\$10,769,995	
4.5	0.0	ED 4		DI D		systems & wastewater treatment facilities per the Anti-	004.400.404	
15	30	EPA	no	BI Bond	STATEWIDE	Pollution Act	\$64,189,401	
15	45	EPA		DI Dond	STATEWIDE	deposit into Hazardous Waste Fund for use pursuant to Sec. 22.2	610,000,000	
15	43	EPA	no	BI Bond	STATEWIDE	grants & contracts for public drinking water	\$10,000,000	
						infrastructure, where private wells have been		
15	50	EPA	no	BI Bond	STATEWIDE	contaminated by hazardous substance	\$926,259	
10	00	Litt	110	DI Dolla	STATEWIDE	deposit into Brownfields Redevelopment Fund for use	ψοωσ, 200	
15	35-40	EPA	no	BI Bond	STATEWIDE	pursuant to Sec. 58.15 & 58.13	\$4,000,000	
						for grants to State agencies, for environment and natural	. , , , , , , , , , ,	
						resources, for deposits in into the Water Revolving Fund		
						and for purposes in section 4(d) of the Build Illinois		
15	55	EPA	no	BI Bond	STATEWIDE	Bond Act	\$25,000,000	
15	5	EPA	no	Water Revolving	STATEWIDE	Water Pollution Control Revolving Loan Program	\$481,733,067	
15	10	EPA	no	Water Revolving	STATEWIDE	Drinking Water infrastructure	\$194,739,568	
	_		1		Loc	SUBTOTAL	and the second s	\$797,206,690
12	265	Higher Ed		BI Bond	Chicago State University	capital renewal	\$530,199	
12	265	Higher Ed		BI Bond	Eastern Illinois University	capital renewal	\$855,685	
12	265	Higher Ed	U	BI Bond	Governors State University	capital renewal	\$256,464	
12	265	Higher Ed		BI Bond	Illinois State University	capital renewal	\$1,197,006	
12	265	Higher Ed	J	BI Bond	Northeastern Illinois University	capital renewal	\$543,163	
12 12	265 265	Higher Ed		BI Bond	Northern Illinois University	capital renewal	\$2,703,200	
12	265	Higher Ed		BI Bond BI Bond	SIU-Carbondale SIU-Edwardsville	capital renewal	\$724,451 \$608,410	
12	265	Higher Ed Higher Ed		BI Bond	U of I, Chicago	capital renewal capital renewal	\$3,854,901	
12	265	Higher Ed		BI Bond	U of I, Springfield	capital renewal	\$336,118	
12	265	Higher Ed		BI Bond	U of I, Urbana-Champaign	capital renewal	\$6,063,975	
12	265	Higher Ed		BI Bond	Western Illinois University	capital renewal	\$388,159	
12	290	Higher Ed		BI Bond	Northern Illinois University	Faraday Hall addition	\$93,085	
12	295	Higher Ed	yes	BI Bond	U of I, Urbana-Champaign	construct & equip Chemical and Life Sciences Building	\$41,746	

	FY 2007 Reappropriations										
A D.T.	ana.		thru	701	.	IID 2240	a 1 1				
ART.	SEC.	Agency	CDB Fund	Place	Project	HB 5740	Subtotal				
12	305	Higher Ed	yes BI Bond	U of I	capital improvements	\$73,780					
				IL Math & Science Academy,	space for delivery of a Teacher Training & Development						
12	250	Higher Ed	yes CDF	Aurora	& Student Enrichment program	\$108,843					
12	255	Higher Ed	yes CDF	Chicago State University	capital renewal	\$1,031,683					
12	255	Higher Ed	yes CDF	Eastern Illinois University	capital renewal	\$2,478,200					
12	255	Higher Ed	yes CDF	Governors State University	capital renewal	\$394,350					
12	255	Higher Ed	yes CDF	Illinois State University	capital renewal	\$2,220,386					
12	255	Higher Ed	yes CDF	Northeastern Illinois University	capital renewal	\$889,775					
12	255	Higher Ed	yes CDF	Northern Illinois University	capital renewal	\$5,849,222					
				Southern Illinois University,							
12	255	Higher Ed	yes CDF	Carbondale	capital renewal	\$1,912,900					
				Southern Illinois University,							
12	255	Higher Ed	yes CDF	Edwardsville	capital renewal	\$892,341					
12	255	Higher Ed	yes CDF	U of I, Chicago	capital renewal	\$8,056,638					
12	255	Higher Ed	yes CDF	U of I, Springfield	capital renewal	\$650,738					
12	255	Higher Ed	yes CDF	U of I, Urbana-Champaign	capital renewal	\$12,232,633					
12	255	Higher Ed	yes CDF	Western Illinois University	capital renewal	\$1,678,809					
12	260	Higher Ed	yes CDF	Statewide	capital renewal	\$133,306					
12	280	Higher Ed	yes CDF	Chicago State University	Convocation Center	\$2,968,615					
12	280	Higher Ed	yes CDF	Chicago State University	construct library	\$7,513,848					
12	280	Higher Ed	yes CDF	Chicago State University	capital renewal - Building K	\$1,000,474					
12	280	Higher Ed	yes CDF	Chicago State University	construct conference center	\$4,894,591					
12	280	Higher Ed	yes CDF	Chicago State University	construct day care	\$4,906,554					
12	280	Higher Ed	yes CDF	Chicago State University	construct Student Financial Outreach Building	\$4,924,454					
12	280	Higher Ed	yes CDF	Chicago State University	roof replacement	\$2,375,643					
12	280	Higher Ed	yes CDF	Chicago State University	install primary electrical feeder cable	\$500,220					
12	280	Higher Ed	yes CDF	Chicago State University	remodel Building K & improve site	\$8,707,110	-				
12	280	Higher Ed	yes CDF	Chicago State University	renovate buildings & upgrade mechanical systems	\$83,773					
12	280	Higher Ed	yes CDF	Chicago State University	technology improvements & deferred maintenance	\$1,327,216					
12	280	Higher Ed	yes CDF	Chicago State University	upgrading campus infrastructure	\$573,846					
12	200	Tilglici Lu	yes edi	Cincugo State Cinversity	upgrade campus buildings for health, safety &	0070,010					
12	280	Higher Ed	yes CDF	Eastern Illinois University	environmental improvements	\$386,432					
12	280	Higher Ed	yes CDF	Eastern Illinois University	plan & begin renovation of Fine Arts Center, phase 1	\$1,584,636					
12	280	Higher Ed	yes CDF	Eastern Illinois University	renovate & expand Fine Arts Center	\$31,163,391					
12	280	Higher Ed	yes CDF	Eastern Illinois University	upgrade electrical distribution system	\$4,012,025					
16	200	Tilghei Ed	yes ODI	Lastern minors University	child development center, addition to main building,	ψ 1 ,012,023					
12	280	Higher Ed	yes CDF	Governors State University	remodel Wings E & F	\$38,490					
12	280	Higher Ed		Governors State University	addition & remodel teaching & learning complex	\$14,627,283					
12	280	Higher Ed	yes CDF yes CDF	Governor's State University	establish a campus-wide fire alarm system	\$72,567					
16	200	Tilghei Eu	yes CDI	Governor's State University	colabilon a campus-wide the didini system	\$12,301					
12	280	Higher Ed	yes CDF	Illinois State University	College of Business- costs associated w/ a new facility	\$417,901					
12	280	Higher Ed	yes CDF	Illinois State University	remodel Julian & Moulton Halls	\$411,829					
12	280	Higher Ed	yes CDF	Illinois State University	improve life/safety on Stevenson & Turner Halls	\$21,523,592					

				FY 2007 Reapp	propriations		
A D.T.	ar.a		thru		.	TTD 2210	g 1 1
	SEC.	Agency	CDB Fund	Place	Project	HB 5740	Subtotal
12	280	Higher Ed	yes CDF	Illinois State University	rehab Schroeder Hall	\$3,108,699	
12	280	Higher Ed	yes CDF	Northeastern Illinois University	replace fire alarm systems, lighting & ceilings	\$553,740	
12	280	Higher Ed	yes CDF	Northeastern Illinois University	remodel buildings A, B, & E	\$3,625,811	
12	280	Higher Ed	yes CDF	Northeastern Illinois University	remodel Science Building to upgrade HVAC	\$2,021,400	
12	280	Higher Ed	yes CDF	Northeastern Illinois University	renovate buildings C, E & F	\$6,369,803	
12	280	Higher Ed	yes CDF	Northern Illinois University	complete engineering building	\$1,780,388	
12	280	Higher Ed	yes CDF	Northern Illinois University	upgrade storm waterway controls	\$228,398	
12	280	Higher Ed	yes CDF	Northern Illinois University	planning a classroom building, developing site in Hoffman Estates	\$1,314,500	
12	280	Higher Ed	yes CDF	Northern Illinois University	renovate Altgeld Hall & purchase equipment	\$973,567	
12	280	Higher Ed	yes CDF	Northern Illinois University	renovate Founders Library basement	\$648,578	-
12	280	Higher Ed	yes CDF	SIU	Cancer Center	\$11,872,528	
		- 3		SIU School of Medicine,			
12	280	Higher Ed	yes CDF	Springfield	construct addition to Combined Lab	\$248,152	
		8		Southern Illinois University,		, .	
12	280	Higher Ed	yes CDF	Carbondale	renovate Altgeld Hall & Old Baptist Foundation	\$17,836	
	200	11181101 24	Jes e21	Southern Illinois University,	Tonovato i ingola man ce ora zapise i ounation	\$11,000	
12	280	Higher Ed	yes CDF	Carbondale	expand & renovate Morris Library	\$26,158,277	
	200	11181101 24	Jes e21	Southern Illinois University,	onpana ce rono (ato monto)	420,100,211	
12	280	Higher Ed	yes CDF	Edwardsville	replace high temperature water distribution system	\$110,101	
12	280	Higher Ed	yes CDF	U of I, Chicago	renovate court area & lecture center	\$188,215	
12	280	Higher Ed	yes CDF	U of I, Chicago	Medical Imaging Research/Clinical Facility	\$341,311	
12	280	Higher Ed	yes CDF	U of I, Chicago	Chemical Sciences Building	\$3,863,785	
12	280	Higher Ed	yes CDF	U of I, Chicago	plan, construct, equip Chemical Sciences Building	\$57,600,000	
12	280	Higher Ed	yes CDF	U of I, Chicago	remodel Clinical Sciences Building	\$854,132	
12	280	Higher Ed	yes CDF	U of I, Urbana-Champaign	supercomputing building	\$101,953	-
12	280	Higher Ed	yes CDF	U of I, Urbana-Champaign	plan, analysis & design of Lincoln Hall	\$2,000,000	-
12	280	Higher Ed	yes CDF	U of I, Urbana-Champaign	technology transfer incubator facility	\$58,263	-
12	280	Higher Ed	yes CDF	U of I, Urbana-Champaign	Supercomputing Application Facility	\$2,359,793	
12	200	Tilglier Eu	Jes CD1	C of 1, Cibana Champaign	plan/begin construction of a Biotechnology Genomic	ψ2,000,100	
12	280	Higher Ed	yes CDF	U of I, Urbana-Champaign	Facility	\$592,411	
12	280	Higher Ed	yes CDF	U of I, Urbana-Champaign	expand Microelectronics Lab	\$11,783,932	
12	280	Higher Ed	yes CDF	U of I, Urbana-Champaign	Biotechnology Genome Facility	\$27,541,943	
12	280	Higher Ed	yes CDF	U of I, Urbana-Champaign	initiate a campus Flood control project	\$53,737	
12	200	Trigiter Lu	yes edi	C of 1, Cibana Champaign	initiate a campus i food control project	900,707	
12	280	Higher Ed	yes CDF	University Center, Lake County	constructing University Center & purchasing equipment	\$623,423	
12	280	Higher Ed	yes CDF	University Center, Lake County	all costs necessary to construct facility	\$1,789,647	
12	280	Higher Ed	yes CDF	Western Illinois University	improvements to Memorial Hall	\$11,624,747	
12	280	Higher Ed	yes CDF	Western Illinois University	Performing Arts Center	\$4,000,000	
				SIU School of Medicine,			
12	285	Higher Ed	yes CDF	Springfield	combined crime lab w/ State Police	\$110,593	
12	310	Higher Ed	yes CDF	U of I	renovation of ISPI building	\$22,390	
20	5	EIU	no CDF	Eastern Illinois University	Fine Arts Center renovation	\$5,298,718	

	FY 2007 Reappropriations											
ART.	SEC.	Agency	thru CDB	Fund	Place	Project	HB 5740	Subtotal				
20	10	EIU	no	CDF	Eastern Illinois University	Booth Library renovation expansion	\$337,546					
21	5	NEIU	no	CDF	Northeastern Illinois University	equipment, buildings A, B, & E	\$2,071,805					
22	5	NIU	no	CDF	Northern Illinois University	purchasing Engineering Building equipment	\$2,169					
					Southern Illinois University,							
23	5	SIU-C	no	CDF	Carbondale	Altgeld Hall & Old Baptist Foundation equipment	\$15,232					
24	10	U of I-UC	no	CDF	U of I, Urbana-Champaign	digitalization equipment for WILL-TV	\$756,041					
24	15	UIS	no	CDF	U of I, Springfield	classroom & office building	\$516,451					
						cost associated w/ space needs of History and Water						
24	5	U of I-UC	no	CDF	U of I, Urbana-Champaign	Survey on U of I campus	\$6,992,377					
						SUBTOTAL		\$371,347,048				
12	105	HPA	yes	BI Bond	Bishop Hill, Henry County Mt. Pulaski Courthouse, Logan	restore interior & exterior	\$100,000					
12	105	HPA	yes	BI Bond	County	rehab interior & exterior	\$206,768					
12	105	HPA	yes	BI Bond	Pulllman Historic Sites	stabilization & restoration	\$3,082,780					
					Abraham Lincoln Presidential							
12	95	HPA	yes	CDF	Library, Spfld.	for Library and Museum	\$9,681,245					
12	95	HPA	yes	CDF	Bishop Hill, Henry County	rehab Bjorkland Hotel	\$153,249					
12	95	HPA	yes	CDF	Bishop Hill, Henry County	restore interior & exterior	\$66,198					
12	95	HPA	yes	CDF	Cahokia Courthouse State Historic site, St. Clair Co.	provide structural stabilization	\$269,978					
12	00	III A	yes	CDI	Cahokia Mounds Historic Site, St.	provide structural stabilization	φ£05,576					
12	95	HPA	yes	CDF	Clair Co.	purchase private land w/in state boundary	\$189,979					
12	95	HPA	yes	CDF	Cahokia Mounds Historic Site, St. Clair Co.	replace Monk's Mound stairs	\$291,110					
12	00	111 7 1	yes	CDI	Cahokia Mounds Historic Site, St.	1 Cpiace Monk 5 Mound Stairs	ψ201,110					
12	95	HPA	yes	CDF	Clair Co.	restore Monk's Mound	\$1,009,932					
19	95	HPA	1100	CDF	David Davis Mansion, McLean County	agguing to convent to vicitors' conton	\$249,400					
12 12	95	HPA	yes	CDF	Jarrot Mansion, St. Clair Co.	acquire to convert to visitors' center restoring the mansion	\$1,494,957					
12	93	III A	yes	CDF	Lincoln Presidential Center,	restoring the mansion	\$1,494,937					
19	95	HPA	T/OC	CDF		construct a Lincoln Presidential Library	\$331,226					
12	93	пга	yes	CDF	Springfield	construct a Lincoln Presidential Library	3331,220					
12	95	HPA	yes	CDF	Lincoln-Herndon Law Office, Spflo	d rehab interior & exterior	\$13,533					
12	95	HPA	yes	CDF	Lincoln's Tomb/Vietnam Memorial, Spfld	rehab site, provide irrigation system	\$165,886					
			Ĭ		New Salem Historic Site, Menard							
12	95	HPA		CDF	Co.	provide electrical at campgrounds	\$110,444					
12	95	HPA		CDF	Old State Capitol, Spfld	repair elevators	\$387,464					
12	95	HPA		CDF	STATEWIDE	matching ISTEA federal grant funds	\$143,310					
12	95	HPA	yes	CDF	STATEWIDE	ISTEA 21 Match	\$637,000					
12	95	HPA	yes	CDF	STATEWIDE	replace roof system	\$115,622					
12	95	HPA	yes	CDF	Union Station, Spfld	purchasing & rehab	\$1,869,290					

	FY 2007 Reappropriations											
ART.	SEC.	Agency	thru CDB	Fund	Place	Project	HB 5740	Subtotal				
					Sugar Loaf/Fox Mound Complex of	r						
					other properties w/in Cahokia							
					Mounds National Historic							
16	5	HPA	no	CDF	Landmark boundary	acquisition/improvement of property	\$437,800					
					Sugar Loaf/Fox Mound Complex of	r						
					other properties w/in Cahokia							
4.0	10	110.4		CDE	Mounds National Historic	. 0 . 1111	0.400,000					
16	10	HPA	no	CDF	Landmark boundary	support facilities	\$460,000	004 405 454				
10	le le	ICC		CDE	Statewide	SUBTOTAL turin subjects abetament		\$21, <mark>467,171</mark>				
13	5	ICC	no	CDF	Statewide	train whistle abatement SUBTOTAL	\$397,385	\$397,385				
12	220	ICCB	MOC	BI Bond	grants to Community Colleges	capital renewal	\$414,264	\$397,3 6 3				
12	265	ICCB		BI Bond	Statewide ICCB	capital renewal	\$5,694,846					
12	270-275	ICCB	,	BI Bond	STATEWIDE	miscellaneous CI	\$2,912,179					
12	365-380	ICCB	,	BI Bond	Statewide ICCB	Enhanced Construction Program	\$99,195,580					
12	303-300	ІССВ	yes	DI DONG	Statewide ICCD	grants to colleges for ADA remodeling and	333,133,360					
25	5	ICCB	no	BI Bond	Statewide	improvements	\$1,606,823					
12	210	ICCB	yes	CDF	Carl Sandburg CC	Computer Student Center	\$33,108					
12	210	ICCB	yes	CDF	City Colleges of Chicago	bondable capital improvements	\$5,380,641					
	210	ICCD	Jes	CDI	City Colleges of Chicago, Kennedy		\$0,000,011					
12	210	ICCB	yes	CDF	King	remodel for Workforce Preparation Centers	\$3,590,345					
	770	1002	Jes	021	City Colleges of Chicago, Kennedy	Tomour 101 Wormore 110 Managem Control	40,000,010					
12	210	ICCB	yes	CDF	King	remodel for Culinary Arts Educational Facility	\$10,875,000					
12	210	ICCB	yes	CDF	College of Lake County	plan/begin construction of Technology Building, Phase I	\$37,586					
12	210	ICCB	yes	CDF	DuPage Instructional Center	upgrade HVAC	\$251,402					
12	210	ICCB	yes	CDF	Illinois Valley Community College	campus facilities asbestos abatement	\$994,739					
12	210	ICCB	yes	CDF	Kankakee	construct laboratory/classroom facility	\$279,960					
12	210	ICCB	yes	CDF	Lakeland College	addition to Student Services Building	\$6,602,331					
					Lewis & Clark Community	construct classroom/office building & remodel Haskell						
12	210	ICCB	yes	CDF	College, Godfrey	Hall	\$23,877					
					Malcolm X College (City Colleges							
12	210	ICCB	yes	CDF	of Chicago)	remodel the Allied Health Program Facilities	\$4,304,223					
						construct classrooms & student services building and						
12	210	ICCB	yes	CDF	McHenry County College	remodel space	\$473,076					
						construct a classroom/admin building, provide site						
12	210	ICCB	yes	CDF		e improvements & purchase equipment	\$42,635					
					Prairie State College, Chicago							
12	210	ICCB	yes	CDF	Heights	construct addition to Adult Training/ Outreach Center	\$2,010,911					
	0.10	raan		GD F	Richland Community College,							
12	210	ICCB	yes	CDF	Decatur	remodel and construct additions	\$121,456					
12	210	ICCB	yes	CDF	South Suburban College	improve flood retention	\$437,000					

			_		FY 2007 Reap	propriations		
ART.	SEC.	Agency	thru CDB	Fund	Place	Project	HB 5740	Subtotal
12	210	ICCB	yes	CDF	Spoon River College Statewide Community College	remodel Engle Hall & construct maintenance building	\$142,042	
12	210	ICCB	yes	CDF	Facilities	plan, construct & renovate defects	\$395,324	
12	210	ICCB	yes	CDF	Triton College, River Grove	rehab the potable water distribution system	\$70,146	
12	210	ICCB	yes	CDF	Triton College, River Grove	rehab the Liberal Arts building	\$1,536,546	
12	255	ICCB	yes	CDF	Statewide ICCB	capital renewal	\$11,778,535	
	210, 225		Jes	CDI	State Wide 10 0B	cupitur ronomur	V11,770,000	
12	245	ICCB	yes	CDF	Statewide ICCB	capital renewal	\$17,357,405	
	~ 10	1002	Jes	021	State Wilde 1992	SUBTOTAL		\$176,561,980
			1			IL Transportation Enhancement Program for the Historic		, , , , , , , , , , , ,
10	130	IDOT	no	CDF	IDOT	Preservation Agency	\$64,025	
						IL Transportation Enhancement Program for the	,	
10	135	IDOT	no	CDF	IDOT	Department of Natural Resources	\$12,368	
				Federal High Speed				
10	245	IDOT	no	Rail Trust	STATEWIDE	High Speed Rail- Federal Share	\$17,840,405	
				Federal Mass		Grant for Federal share of capital, operating, consultant		
10	235	IDOT	no	Transit Trust	STATEWIDE	services, & technical assistance	\$37,590,063	
				Federal/Local		Financial Assistance to Airports pursuant to State and		
10	205	IDOT	no	Airport	STATEWIDE	Federal law	\$359,870,543	
				Grade Crossing		Installation of grade crossing protection or grade		
10	200	IDOT	no	Protection	STATEWIDE	separations	\$78,394,308	
				Rail Freight Loan				
10	255	IDOT	no	Repayment	STATEWIDE	Federal Rail Freight Program	\$4,805,169	
						Railroad Relocation Demonstration Project per Sec. 163		
10	10	IDOT	no	Road	STATEWIDE	of The Federal Highway Act of 1973, as amended	\$155,689	
						State's Share of Railroad Relocation Demonstration		
10	15	IDOT	no	Road	STATEWIDE	Projects	\$4,366	
10	40	IDOT	no	Road	STATEWIDE	Disposal of Hazardous Materials	\$7,474,839	
10	75	IDOT	no	Road	STATEWIDE	Intergovernmental Agreement contracts	\$700,458	
10	65	IDOT	no	Road	STATEWIDE	Township Bridge	\$19,027,885	
10	70, 80, 85	IDOT	no	Road	STATEWIDE	Transportation & related construction	\$265,768,836	
10	90, 95,	IDOI	110	Ivoau	STATEWIDE	Transportation & related construction	\$203,700,030	
10	100	IDOT	no	Road	STATEWIDE	Transportation & related construction	\$503,099,661	
10	115	IDOT	no	Road	STATEWIDE	highway construction projects	\$67,110,815	
10	120	IDOT	no	Road	District 1	Transportation & related construction	\$316,076,569	
10	120	IDOT	no	Road	District 2	Transportation & related construction	\$52,468,320	
10	120	IDOT	no	Road	District 3	Transportation & related construction	\$24,478,368	
10	120	IDOT	no	Road	District 4	Transportation & related construction	\$42,407,548	
10	120	IDOT	no	Road	District 5	Transportation & related construction	\$27,349,215	
10	120	IDOT	no	Road	District 6	Transportation & related construction	\$42,138,019	

	FY 2007 Reappropriations								
ART.	SEC.	Agency	thru CDB		Place	Project	HB 5740	Subtotal	
10	120	IDOT	no	Road	District 7	Transportation & related construction	\$21,139,062		
10	120	IDOT	no	Road	District 8	Transportation & related construction	\$44,595,624		
10	120	IDOT	no	Road	District 9	Transportation & related construction	\$14,248,979		
10	120	IDOT	no	Road	STATEWIDE	Transportation & related construction	\$160,675,751		
	20, 25,								
10	30, 35	IDOT	no	Road	STATEWIDE	Consultant & Preliminary Engineering	\$164,029,090		
10	125	IDOT	no	Road	STATEWIDE	Pavement Preservation Programs	\$2,754,630		
10	5	IDOT	no	Road	STATEWIDE	Permanent Improvements	\$26,874,098		
						Formal Contract (A)- maintenance, traffic and physical			
10	45	IDOT	no	Road	STATEWIDE	research	\$27,715,109		
10	50	IDOT	no	Road	STATEWIDE	motorist damage to highway structures	\$8,604,726		
10	105	IDOT	no	Road	North Ave. Bridge, Chicago	Bridge discretionary	\$5,000,000		
10	105	IDOT	no	Road	City of Forsyth Frontage Road	National Corridor Planning & Development	\$200,000		
					Canal Corridor Association-Port of				
10	105	IDOT	no	Road	LaSalle Project	Ferry Boats/Terminal Facilities	\$400,000		
						platform acquisition & improvement/ Transportation &			
10	105	IDOT	no	Road		Community & System Preservation	\$200,000		
10	105	IDOT	no	Road	Village of Glencoe, Green Bay	North Branch Trail connection	\$200,000		
					168th and State Streets Intersection				
10	105	IDOT	no	Road	improvements	Section 115 Member Initiatives	\$200,000		
10	105	IDOT	no	Road	Annie Glidden Road, DeKalb	Section 115 Member Initiatives	\$325,135		
10	105	IDOT	no	Road	Convocation Center Roadway	Section 115 Member Initiatives	\$1,975,129		
10	105	IDOT	no	Road	Grand Avenue Railroad relocation	Section 115 Member Initiatives	\$500,000		
10	105	IDOT	no	Road	Great River Road in Mercer County	Section 115 Member Initiatives	\$250,000		
10	105	ЮОТ		D. I	Illinois Route 38 at Union Pacific	C . 11 T.M. I. I. W. J.	0050,000		
10	105	IDOT	no	Road	Railroad Grade Separation	Section 115 Member Initiatives	\$250,000		
10	105	IDOT	no	Road	ITS - City of East Peoria	Section 115 Member Initiatives	\$200,000		
10	105	IDOT	no	Road	ITS - I-74 in Peoria	Section 115 Member Initiatives	\$750,000		
10	105	ЮОТ		D. I	Kaskaskia Regional Port District,	C . 11FM 1 I I	0000 000		
10	105	IDOT	no	Road	access roads	Section 115 Member Initiatives	\$220,000		
					Long Meadow Parkway Fox River				
10	105	IDOT	no	Road	Bridge Crossing, Bolz Road	Section 115 Member Initiatives	\$2,820,000		
10	105	IDOT	no	Road	Milwaukee Avenue Rehabilitation Rock Island County, Illinois Milan	Section 115 Member Initiatives	\$200,000		
10	105	IDOT	no	Road	Beltway Construction	Section 115 Member Initiatives	\$500,000		
10	105	IDOT	no	Road	Sauk Trail Reconstruction Improvements, Park Forest	Section 115 Member Initiatives	\$330,000		
10	105	IDOT	no	Road	Sauk Village Industrial Park Access Road	Section 115 Member Initiatives	\$600,000		

	FY 2007 Reappropriations							
ART.	SEC.	Agency	thru CDB	Fund	Place	Project	НВ 5740	Subtotal
10	105	IDOT	no	Road	Sheridan Road, Evanston	Section 115 Member Initiatives	\$800,000	
					St. Charles, IL, Fox River Crossing			
10	105	IDOT	no	Road	at Red Gate Corridor	Section 115 Member Initiatives	\$1,451,737	
10	105	IDOT	no	Road	US 51, Christian/Shelby Counties	Section 115 Member Initiatives	\$1,978,595	
					West Grand Ave. (from North			
10	105	IDOT	no	Road	Western to N. California Ave.)	Section 115 Member Initiatives	\$800,000	
					Widen Route 47 from Kreutzer			
10	105	IDOT	no	Road	Road to Reed Road, Huntley	Section 115 Member Initiatives	\$1,000,000	
					North-South Wacker Drive			
10	110	IDOT	no	Road	Reconstruction, Chicago	Bridge discretionary	\$1,916,666	
10	110	IDOT	no	Road	I-55 South Barrier, Darien	interstate maintenance	\$1,400,000	
					171st Street reconstruction, East			
10	110	IDOT	no	Road	Hazel Crest	Section 117 Member Initiatives	\$400,000	
					67th Street Pedestrian underpass,			
10	110	IDOT	no	Road	Chicago Lakefront	Section 117 Member Initiatives	\$400,000	
10	110	IDOT	no	Road	Camp Street upgrades, East Peoria	Section 117 Member Initiatives	\$2,000,000	
10	110	IDOT	no	Road	Cermak and Kenton Avenues	Section 117 Member Initiatives	\$1,000,000	
					Cicero Avenue lighting in			
10	110	IDOT	no	Road	University Park	Section 117 Member Initiatives	\$200,000	
					Des Plaines alley & sidewalk			
10	110	IDOT	no	Road	improvements	Section 117 Member Initiatives	\$1,000,000	
10	110	IDOT	no	Road	Fulton County Highway 6	Section 117 Member Initiatives	\$1,000,000	
10	110	IDOT	no	Road	I-290 Cap, Oak Park	Section 117 Member Initiatives	\$1,000,000	
					KBS Railroad Hazard Elimination,			
10	110	IDOT	no	Road	Kankakee County	Section 117 Member Initiatives	\$300,000	
					MacArthur Boulevard Extension,			
10	110	IDOT	no	Road	Springfield	Section 117 Member Initiatives	\$500,000	
10	110	IDOT	no	Road	Crystal Lake Road, McHenry Co.	Section 117 Member Initiatives	\$1,000,000	
					Milwaukee Avenue, Grand to Gale,			
10	110	IDOT	no	Road	in Chicago	Section 117 Member Initiatives	\$1,250,000	
					Route 178 relocation, Phase II			
10	110	IDOT	no	Road	Engineering	Section 117 Member Initiatives	\$997,751	
					Sheridan Road improvements,			
10	110	IDOT	no	Road	Evanston	Section 117 Member Initiatives	\$500,000	
10	110	IDOT	no	Road	Sidewalks near Ford Heights	Section 117 Member Initiatives	\$200,000	
					Street improvements & streetlights,			
10	110	IDOT	no	Road	Lynnwood	Section 117 Member Initiatives	\$150,000	
10	110	IDOT	no	Road	Street Improvements, Bartonville	Section 117 Member Initiatives	\$500,000	
					Street improvements, Village of			
10	110	IDOT	no	Road	Armington	Section 117 Member Initiatives	\$500,000	

	FY 2007 Reappropriations								
ART.	SEC.	Agency	thru CDB	Fund	Place	Project	HB 5740	Subtotal	
10	110	IDOT	no	Road	Streetlights and salt dome, Markham	Section 117 Member Initiatives	\$300,000		
10	110 110	IDOT	no	Road	US 41/I-176 interchange improvements Phase I study Winfield Pedestrian Tunnel	Section 117 Member Initiatives Section 117 Member Initiatives	\$800,000		
10	110	IDOT	no	Road State Construction	Winfield Pedestrian Tunnel	Section 117 Member Initiatives	\$1,000,000		
10	55, 60	IDOT	no	Account	STATEWIDE	Consultant & Preliminary Engineering	\$127,637,593		
10	155, 160, 165, 170		no	State Construction Account	STATEWIDE	Highway construction expenditures	\$382,052,975		
10	175	IDOT	no	State Construction Account State Construction	District 1	Transportation & related construction	\$332,179,784		
10	175	IDOT	no	Account State Construction	District 2	Transportation & related construction	\$82,779,375		
10	175	IDOT	no	Account State Construction	District 3	Transportation & related construction	\$33,992,282		
10	175	IDOT	no	Account	District 4	Transportation & related construction	\$68,439,172		
10	175	IDOT	no	State Construction Account State Construction	District 5	Transportation & related construction	\$25,113,427		
10	175	IDOT	no	Account	District 6	Transportation & related construction	\$43,930,766		
10	175	IDOT	no	State Construction Account	District 7	Transportation & related construction	\$23,651,944		
10	175	IDOT	no	State Construction Account	District 8	Transportation & related construction	\$50,092,957		
10	175	IDOT	no	State Construction Account	District 9	Transportation & related construction	\$15,701,831		
10	140-150	IDOT	no	State Construction Account State Rail Freight	STATEWIDE	Highway construction expenditures	\$35,436,865		
10		IDOT	no	Loan Repayment	STATEWIDE	State Rail Freight Loan Repayment Program	\$13,439,099		
10	180, 185, 190, 195		no	Transportation Bond Series A	STATEWIDE	Transportation & related construction	\$236,685,877		
10	210	IDOT	no	Transportation Bond Series B	STATEWIDE	Grants for Air Navigation and airport improvements	\$32,837,064		
10	215	IDOT	no	Transportation Bond Series B Transportation Bond	3rd Chicago Airport	airport Grants per Sec. 4(B)(1) of GO Bond Act-Cook and	\$28,366,636		
10	220	IDOT	no	Series B	STATEWIDE	contiguous	\$1,128,186		
10	220-225	IDOT	no	Transportation Bond Series B	STATEWIDE	Grants per Sec. 4(B)(1) of GO Bond Act-outside Cook	\$5,248,925		
10	220-225	IDOT	no	Transportation Bond Series B	STATEWIDE	Grants per Sec. 4(B)(1) of GO Bond Act-statewide	\$121,386,174		

	FY 2007 Reappropriations									
ART.	SEC.	Agency	thru CDB	Fund	Place	Project	HB 5740	Subtotal		
10	250	IDOT	no	Transportation Bond Series B	STATEWIDE	Rail Freight Services	\$38,374,455			
10	230	IDOT	no	Transportation Bond Series B	STATEWIDE	for construction costs, making grants & project assistance to municipalities, special transportation districts, etc. for intercity rail/mass transit	\$110,000,000			
10	225	IDOT	no	Transportation Bond Series B Transportation Bond	Mid-America Airport	metrolink rail to airport	\$5,000,002			
10	225	IDOT	no	Series B	STATEWIDE	Operation Greenlight Program	\$30,043,341			
	1		1			SUBTOTAL		\$ <mark>4,220,458,281</mark>		
18	5	IFA	no	Fire Truck Revolving Loan	STATEWIDE	for loans to fire departments, fire protection districts, township fire departments per IL Rural Bond Bank Act	\$1,308,738			
			,			SUBTOTAL		\$1,308,738		
12	130	IMDC	yes	CDF	Medical District Commission	construct lab & research biotech grad facility	\$94,638			
12	130	IMDC	yes	CDF	Medical District Commission	upgrade core utilities	\$156,994			
12	130	IMDC	yes	CDF	Medical District Commission	upgrade Research Center	\$346,714			
12	130	IMDC	yes	CDF	Medical District Commission	upgrade utility & infrastructure	\$412,685			
19	5	IMDC	no	CDF	Medical District Commission	related costs to Phase IV of District Development Initiative SUBTOTAL	\$100	\$1,011,131		
12	325	ISBE	yes	School Construction	STATEWIDE	School Construction Grants	\$50,117,519	+ 2,022,202		
			J	1		SUBTOTAL		\$50,117,519		
26	5	State Board of Elections	no	CDF	STATEWIDE	grants to local governments for purchasing handicapped accessible polling machines	\$3,050,000			
						SUBTOTAL		\$3,050,000		
12	170	Police	yes	BI Bond	STATEWIDE	upgrade firing range facilities	\$326,181			
8	10	Police	no	CDF	STATEWIDE	all costs associated w/ Voice Communication System	\$23,577,352			
12	165	Police	yes	CDF	Chicago Forensic Lab, Cook Co.	construct lab & parking	\$84,737			
12	165	Police	yes	CDF	District 6, Pontiac, Livingston Co.	demolition & replacement of facilities	\$63,454			
12	165	Police	yes	CDF	DuQuoin District 13, Perry Co.	construct a District 13 Headquarters	\$113,840			
12	165	Police	yes	CDF	Springfield Armory	site improvements	\$1,204,194			
12	165	Police	yes	CDF	STATEWIDE	DSP- replace radio communications towers, equipment buildings & install emergency power	\$1,109,792			
12	165	Police	yes	CDF	STATEWIDE	replace roofing systems	\$166,676			
12	165	Police	yes	CDF	STATEWIDE	replace communication towers, equipment, & tower buildings	\$1,794,618			
12	165	Police	yes	CDF	STATEWIDE	upgrade generators & UPS systems	\$39,996			
	1			1===		SUBTOTAL		\$28,480,840		
12	45	SoS		BI Bond	Capitol Complex, Springfield	expand shipping & receiving dock	\$141,954			
12	45	SoS	yes	BI Bond	Capitol Complex, Springfield 222 South College Building,	upgrade fire alarm system in 2 buildings	\$150,642			
12	40	SoS	yes	CDF	Springfield	demolition & landscaping at Capitol Complex	\$1,200,000			

	FY 2007 Reappropriations									
ART.	SEC.	Agency	thru CDB	Fund	Place	Project	HB 5740	Subtotal		
10				ar F	222 South College Building,	demolition or renovation or replacement of building;	*4 *0** 400			
12	40	SoS		CDF	Springfield	landscaping of Capitol Complex	\$1,597,408			
12	40	SoS		CDF	Capitol Building, Springfield	HVAC upgrade	\$2,359,331			
12	40	SoS		CDF	Capitol Building, Springfield	life safety, fire protection, etc.	\$858,755			
12	40	SoS		CDF	Capitol Building, Springfield	upgrade HVAC	\$1,753,134			
12	40	SoS		CDF	Capitol Complex, Springfield	stone restoration	\$1,373,473			
12	40	SoS		CDF	Driver's Facility West, Chicago	renovate facility	\$796,705			
12	40	SoS		CDF	Power Plant, Springfield	new water service & repair systems	\$72,377			
12	40	SoS	-	CDF	Springfield Motor Vehicle Facility	upgrade fire alarm systems	\$397,312			
12	40	SoS	yes (CDF	Stratton Office Building, Spfld	renovate or replacement of building	\$11,582,631			
	_					SUBTOTAL		\$22,283,72		
					LaSalle Veterans Home, LaSalle					
12	185	Veterans'	yes I	BI Bond	Co.	plan expansion of facility	\$82,435			
					Manteno Veterans Home, Kankakee					
12	185	Veterans'	yes I	BI Bond	Co.	complete upgrade of emergency generators	\$600,000			
					Manteno Veterans Home, Kankakee					
12	185	Veterans'	yes I	BI Bond	Co.	install dehumidifiers & humidifiers	\$1,000,000			
12	175	Veterans'	yes (CDF	Anna Veterans Home, Union Co.	construct garage	\$315,292			
					LaSalle Veterans Home, LaSalle					
12	175	Veterans'	yes (CDF	Co.	replace domestic water system	\$110,000			
					LaSalle Veterans Home, LaSalle					
12	175	Veterans'	yes (CDF	Co.	replace roofing system	\$310,000			
			J		Manteno Veterans Home, Kankakee		, , , , , , , ,			
12	175	Veterans'	yes (CDF	Co.	upgrade storm sewer	\$97,768			
	1,0	Veterans	J CD	021	Manteno Veterans Home, Kankakee		\$01,100			
12	175	Veterans'	yes (CDF	Co.	additional storage & support areas	\$87,745			
	17.0	Veterans	<i>j</i> 00		Manteno Veterans Home, Kankakee		401,112			
12	175	Veterans'	yes (CDF	Co.	replace air conditioner chillers	\$1,170,000			
12	170	Veteruns	yes	CDI	Manteno Veterans Home, Kankakee		V1,170,000			
12	175	Veterans'	yes (CDF	Co.	replace condensing units	\$122,241			
12	170	Veterans	yes	CDI	Manteno Veterans Home, Kankakee		Ψ1ωω,ω11			
12	175	Veterans'	yes (CDF	Co.	roads & parking lots	\$55,922			
12	173	v eterans	yes	CDI	C0.	improvements to meet licensure requirements and replace	900,022			
12	175	Veterans'	1/05	CDF	Quincy Veterans Home, Adams Co.		\$2,497,233			
12	173	veterans	yes (CDF	Quilicy Veteralis Hollie, Adams Co.	Fletcher building	\$2,497,233			
12	175	Voterens!	100	CDF	Ouiney Voterans Home Adams Co.	construct hus & ambulance garage	\$849,073			
12	173	Veterans'			Quincy Veterans Home, Adams Co.		\$649,073			
10	100	***		Tobacco Settlement	Manteno Veterans Home, Kankakee		0407 070			
12	180	Veterans'		Recovery	Co.	dehumidifiers & humidifiers	\$407,950			
10	100	T 7.		Tobacco Settlement	Manteno Veterans Home, Kankakee		040 055			
12	180	Veterans'	yes I	Recovery	Co.	roads & parking lots	\$40,355	AM #40 C1		
					 	SUBTOTAL		\$7,746,01		
						CDAND TOTAL		h a 000 000 c		
						GRAND TOTAL		8 <mark>7,883,823,94</mark>		

BACKGROUND

The Commission on Government Forecasting and Accountability (CGFA), a bipartisan, joint legislative commission, provides the General Assembly with information relevant to the Illinois economy, taxes and other sources of revenue and debt obligations of the State. The Commission's specific responsibilities include:

- 1) Preparation of annual revenue estimates with periodic updates;
- 2) Analysis of the fiscal impact of revenue bills;
- 3) Preparation of "State Debt Impact Notes" on legislation which would appropriate bond funds or increase bond authorization;
- 4) Periodic assessment of capital facility plans;
- 5) Annual estimates of public pension funding requirements and preparation of pension impact notes;
- 6) Annual estimates of the liabilities of the State's group health insurance program and approval of contract renewals promulgated by the Department of Central Management Services;
- 7) Administration of the State Facility Closure Act.

The Commission also has a mandate to report to the General Assembly ". . . on economic trends in relation to long-range planning and budgeting; and to study and make such recommendations as it deems appropriate on local and regional economic and fiscal policies and on federal fiscal policy as it may affect Illinois. . . . " This results in several reports on various economic issues throughout the year.

The Commission publishes several reports each year. In addition to a Monthly Briefing, the Commission publishes the "Revenue Estimate and Economic Outlook" which describes and projects economic conditions and their impact on State revenues. The "Bonded Indebtedness Report" examines the State's debt position as well as other issues directly related to conditions in the financial markets. The "Financial Conditions of the Illinois Public Retirement Systems" provides an overview of the funding condition of the State's retirement systems. Also published are an Annual Fiscal Year Budget Summary; Report on the Liabilities of the State Employees' Group Insurance Program; and Report of the Cost and Savings of the State Employees' Early Retirement Incentive Program. The Commission also publishes each year special topic reports that have or could have an impact on the economic well being of Illinois. All reports are available on the Commission's website.

These reports are available from:

Commission on Government Forecasting and Accountability 703 Stratton Office Building Springfield, Illinois 62706 (217) 782-5320 (217) 782-3513 (FAX)