# Operating Budget 2014 - 2015



November 5, 2013



 €) www.trsl.org
 © 225.925.6446
 ≅ 225.925.4779
 ∞ web.master@trsl.org / Post Office Box 94123
 Baton Rouge LA 70804-9123

### MEMORANDUM

To:

Board of Trustees Robert Lawyer Chair Colleges & Universities

> Joe A. Potts, Jr. Vice Chair 1st District

John G. Parauka 2nd District

Carlos J. Sam 3rd District

David A. Hennigan 4th District

Holly Bridges Gildig 5th District

> Joyce P. Haynes 6th District

Sheryl R. Abshire, Ph.D. 7th District

> Anne H. Baker Retired Members

William C. "Bill" Baker, Ed.D. Retired Members

> Kathy M. Hattaway School Food Service

Alonzo R. "Lonnie" Luce, Ph.D. Superintendents

> Ex Officio Elbert L. Guillory Chairman, Senate Retirement Committee

> > John N. Kennedy State Treasurer

Kristy Nichols Commissioner, Division of Administration

J. Kevin Pearson Chairman, House Retirement Committee

John White State Superintendent of Education

Director Maureen H. Westgard

> Deputy Director A. Stuart Cagle, Jr.

Assistant Director Dana L. Vicknair

Chief Investment Officer Philip Griffith

> General Counsel Roy A. Mongrue, Jr.

Executive Staff Officer Lisa Barousse

> Executive Assistant Dana Lee Haltom

From: Maureen H. Westgard, Director

Board of Trustees

Date: October 25, 2013

Re: 2014-2015 Operating Budget

Attached is a copy of the proposed 2014-2015 Operating Budget for your review and approval. The operating budget contains two major categories – administrative expenses and investment related expenses.

The administrative portion of the budget, which includes all budget categories except investments, reflects a \$1,169,000, or 6.45 percent, increase from the 2013-2014 budget. The increase in administrative expense reflects increased personnel expense related to previous salary increases, as well as merit increases budgeted for 2014-2015. Merit increases will only be paid in accordance with Civil Service Commission rules and with further Board approval. Increased computer maintenance and postage costs resulted in a \$109,000 increase in operating expenses.

The investment portion of the budget has increased \$2,582,000, or 6.99%, due to anticipated investment portfolio growth.

The overall budget, including investment expenses, reflects a total increase of \$3,751,000, or 6.82 percent, from 2013-2014. The following chart shows the total budget for 2013-2014, changes by major category, and the resulting 2014-2015 budget.

Total Approved Operating Budget for 2013-2014	\$55,039,000
Change in:	
Personnel Services	841,000
Travel	0
Operating Services	109,000
Supplies	0
Professional Services	30,000
Other charges	0
Interagency Transfers	4,000
Acquisitions-Capital Outlay	185,000
Subtotal Administrative changes	1,169,000
Investment Expenses	2,582,000
Total Proposed Operating Budget for 2014-2015	<u>\$58,790,000</u>

Toll free (outside the Baton Rouge area): 1.877.ASK.TRSL (1.877.275.8775)

Teachers' Retirement System of Louisiana is an equal opportunity employer and complies with Americans with Disabilities Act.





- 5 Exhibits (A G)
- 12 Budget by Department at Category Level

2

- 23 Personnel Salary Schedule
- 31 Organizational Charts
- 43 Balanced Scorecard
- 44 Acronym List

# Teachers' Retirement System of Louisiana Four-Year Budget Comparison for Fiscal Years 2011-12 Through 2014-15

	Budget 2011-2012	Budget 2012-2013	ACTUAL 2012-2013	Budget 2013-2014	Budget Request 2014-2015	% Increase/ Decrease	2013-14 TO 2014-15 Variance
ADMINISTRATIVE EXPENSES							
Personnel Services:							
Salaries (staff)	\$ 9,407,600	\$ 9,430,390	\$ 9,046,339	\$ 9,417,000	\$ 9,975,000	5.93%	\$558,000
Overtime	15,000	15,000	11,781	125,000	75,000	-40.00%	(50,000)
Termination/Temporary Wages	25,000	98,286	122,547	95,000	82,000	-13.68%	(13,000)
Student labor	70,000	70,000	45,349	70,000	70,000	0.00%	0
Per Diem - Board Members	21,000	21,000	18,375	21,000	21,000	0.00%	0
Related benefits	3,845,400	4,160,324	3,618,565	4,374,000	4,720,000	7.91%	346,000
Total Personnel Services	\$13,384,000	\$13,795,000	\$12,862,956	\$14,102,000	\$14,943,000	5.96%	\$841,000
# of Positions	159	159	159	159	159	0.00%	
Travel Expenses	\$ 109,000	\$ 109,000	\$ 85,811	\$ 109,000	\$ 109,000	0.00%	\$ 0
Operating Services:							
Advertising	\$ 11,000	\$ 7,000	\$ 7,488	\$ 5,000	\$ 7,000	40.00%	\$ 2,000
Printing	159,000	126,800	88,671	84,000	81,000	-3.57%	(3,000)
Insurance	71,000	52,000	49,828	51,000	51,000	0.00%	0
Automotive repairs	4,000	5,000	3,275	4,000	4,000	0.00%	0
Maintenance - Equipment/Computer	556,000	428,000	428,853	480,000	535,000	11.46%	55,000
Rentals-building	824,000	834,000	834,000	834,000	834,000	0.00%	0
Rentals-equipment	96,000	89,000	64,249	87,500	98,000	12.00%	10,500
Rentals-data storage	98,000	92,000	88,965	92,000	92,000	0.00%	0
Rentals-Meeting Rooms	5,000	5,000	1,030	2,500	2,000	-20.00%	(500)
Dues and subscriptions	75,000	74,000	68,777	73,000	73,000	0.00%	0
Postage	675,000	583,200	439,592	496,000	541,000	9.07%	45,000
Telephone	90,000	109,000	73,003	87,000	87,000	0.00%	0
Bank Charges, Other Chgs., Mail Svcs.	180,000	180,000	158,313	178,000	178,000	0.00%	0
Total Operating Services	\$ 2,844,000	\$ 2,585,000	\$ 2,306,043	\$ 2,474,000	\$ 2,583,000	4.41%	\$109,000

3

get 2012 08,000 72,000 40,000 01,000 20,000 70,000 6,000 05,000 14,000	2012 \$	dget 2-2013 101,000 67,000 30,000 251,000 317,000 82,000 4,000 283,000 ,034,000		CTUAL 12-2013 73,563 73,890 15,023 249,680 88,878 82,063 2,511 187,367 699,411	201 \$	adget       3-2014       89,000       88,000       50,000       292,000       297,000       82,000       4,000       261,000	Re 201 \$	idget         quest         4-2015         89,000         90,000         47,000         312,000         277,000         93,000         4,000         281,000	% Increase/ Decrease           0.00%           2.27%           -6.00%           6.85%           -6.73%           13.41%           0.00%           7.66%	20	<b>3-14 TO</b> <b>14-15</b> riance 0 2,000 (3,000) 20,000 (20,000) 11,000 0
72,000       40,000       01,000       20,000       70,000       6,000       05,000       14,000	\$ 1,	67,000 30,000 251,000 317,000 82,000 4,000 283,000 ,034,000		73,890 15,023 249,680 88,878 82,063 2,511 187,367		88,000 50,000 292,000 297,000 82,000 4,000 261,000		90,000 47,000 312,000 277,000 93,000 4,000	2.27% -6.00% 6.85% -6.73% 13.41% 0.00%	\$	2,000 (3,000) 20,000 (20,000) 11,000
40,000       01,000       20,000       70,000       6,000       05,000       14,000	\$ 1,	30,000 251,000 317,000 82,000 4,000 283,000 ,034,000	\$	15,023 249,680 88,878 82,063 2,511 187,367	 	50,000 292,000 297,000 82,000 4,000 261,000		47,000 312,000 277,000 93,000 4,000	-6.00% 6.85% -6.73% 13.41% 0.00%		(3,000) 20,000 (20,000) 11,000
40,000       01,000       20,000       70,000       6,000       05,000       14,000	\$ 1,	30,000 251,000 317,000 82,000 4,000 283,000 ,034,000	\$	15,023 249,680 88,878 82,063 2,511 187,367		50,000 292,000 297,000 82,000 4,000 261,000		47,000 312,000 277,000 93,000 4,000	-6.00% 6.85% -6.73% 13.41% 0.00%		(3,000) 20,000 (20,000) 11,000
01,000 20,000 70,000 6,000 05,000 <b>14,000</b>	\$ 1,	251,000 317,000 82,000 4,000 283,000 ,034,000	\$	249,680 88,878 82,063 2,511 187,367		292,000 297,000 82,000 4,000 261,000		312,000 277,000 93,000 4,000	6.85% -6.73% 13.41% 0.00%		20,000 (20,000) 11,000
20,000 70,000 6,000 05,000 <b>14,000</b>	\$ 1,	317,000 82,000 4,000 283,000 ,034,000	\$	88,878 82,063 2,511 187,367	\$ 1	297,000 82,000 4,000 261,000		277,000 93,000 4,000	-6.73% 13.41% 0.00%		(20,000)
70,000 6,000 05,000 <b>14,000</b>	\$ 1,	82,000 4,000 283,000 ,034,000	\$	82,063 2,511 187,367	\$ 1	82,000 4,000 261,000		93,000 4,000	13.41% 0.00%		11,000
6,000 05,000 <b>14,000</b>	\$1,	4,000 283,000 <b>,034,000</b>	\$	2,511 187,367	\$ 1	4,000 261,000		4,000	0.00%		
05,000 <b>14,000</b>	\$1,	283,000 <b>,034,000</b>	\$	187,367	\$ 1	261,000					0
14,000	\$1,	,034,000	\$		\$ 1			281,000	7.66%		
			\$	699,411	\$ 1						20,000
72.000	\$	40.000				,074,000	<b>\$</b> 1	,104,000	2.79%	\$	30,000
72 000	\$	40.000									
72,000		40,000	\$	10,836	\$	20,000	\$	20,000	0.00%	\$	0
1,000		1,000		0		1,000		1,000	0.00%		0
73,000	\$	41,000	\$	10,836	\$	21,000	\$	21,000	0.00%	\$	0
38,000	\$	36,000	\$	41,551	\$	41,000	\$	46,000	12.20%	\$	5,000
0		3,000		720		3,000		2,000	N/A		(1,000)
38,000	\$	39,000	\$	42,271	\$	44,000	\$	48,000	9.09%	\$	4,000
70,000	\$17,	,704,000	\$1	6,080,890	\$17	,913,000	\$18	8,897,000	5.49%	\$	984,000
41,000	\$	253,000	\$	247,968	\$	208,000	\$	393,000	88.94%	\$	185,000
11,000	\$17,	,957,000	\$10	6,328,859	\$18	3,121,000	\$19	,290,000	6.45%	\$1,	169,000
											0
00 0C 0			32		35		38			2,	600,000
		630,000		494,202		663,000		660,000	-0.45%		(3,000)
70,000		311,000		265,353		315,000		300,000	-4.76%		(15,000)
70,000 07,000										\$2,	582,000
1(	160,000 990,000 170,000	460,000 \$ 990,000 34	460,000         \$ 440,000           990,000         34,470,000           170,000         630,000           307,000         311,000	460,000 \$ 440,000 \$ 990,000 34,470,000 3 170,000 630,000	460,000         \$ 440,000         \$ 432,046           990,000         34,470,000         32,476,075           470,000         630,000         494,202	460,000         \$ 440,000         \$ 432,046         \$           990,000         34,470,000         32,476,075         35           470,000         630,000         494,202         494,202	460,000         \$ 440,000         \$ 432,046         \$ 440,000           990,000         34,470,000         32,476,075         35,500,000           470,000         630,000         494,202         663,000	Image: Non-State         Image: Non-State<	Image: Mark Mark Mark Mark Mark Mark Mark Mark	460,000         \$ 440,000         \$ 432,046         \$ 440,000         \$ 440,000         0.00%           990,000         34,470,000         32,476,075         35,500,000         38,100,000         7.32%           470,000         630,000         494,202         663,000         660,000         -0.45%	160,000         \$ 440,000         \$ 432,046         \$ 440,000         \$ 440,000         0.00%         \$           190,000         34,470,000         32,476,075         35,500,000         38,100,000         7.32%         2,           170,000         630,000         494,202         663,000         660,000         -0.45%           307,000         311,000         265,353         315,000         300,000         -4.76%



	TOTAL PERSONNEL SERVICES	<u>\$14,943,000</u>
Related Benefits	Health and life insurance employer rates, employer pension contributions, etc.	4,720,000
Per Diem - Board	Per diem payments for trustees' monthly committee and board meetings.	21,000
Student Labor	Includes positions classified as undergraduate, graduate and Cooperative Office Education high school students.	70,000
Termination	Payout to employees for accrued leave when they retire or separate from service.	82,000
Overtime	Legislation implementation, increased retirements due to employer layoffs, and disaster recovery.	75,000
Permanent Staff	TRSL will fund 159 positions for 2014-2015. Merit increases of 4% are included.	\$ 9,975,000

NOTE: Refer to detailed salary report on pages 23-30





6

Division	Description	Cost
In-State Travel & Training		
Board of Trustees	Travel to attend board meetings and LAPERS	\$34,000
Executive	Routine travel and in-state travel and training	5,600
Legal	Legal staff related travel and training	1,000
Investments	Investment staff related travel and training	1,000
Accounting	Accounting staff related travel and training	1,000
Retirement	Retirement staff related travel and training	900
Audit	Audit staff continuing professional education	1,200
Public Information	Public Information staff related travel	1,000
Human Resources	Human Resources staff related training	500
	Total In-State Travel & Training	\$46,200
In-State Field Travel		
Employer Support	Employer Training	6,000
Accounting	Miscellaneous	100
Retirement	Miscellaneous	500
Public Information	Membership counseling and various trainings and workshops	26,450
Information Technology	Travel to disaster recovery site	1,000
	Total In-State Field Travel	\$34,050
	TOTAL IN-STATE TRAVEL	\$80,250

## Teachers' Retirement System of Louisiana Out-of-State Travel 2014-2015 Budget Supplemental Data





Division	Description	Cost
Out-of-State Travel		
Board of Trustees	Due diligence investment-related travel	\$ 4,000
Executive	NCTR	4,000
Legal	NAPPA	3,300
Investments	Due diligence investment-related travel, Financial Analyst Review, Style Ad- visors, Risk Metrics Annual Conference, NASIO, NASIP, Hamilton Lane Client Conference	9,300
Accounting	CORBA, GFOA, P2F2	2,500
Retirement	CEM	650
Public Information	NPEA	1,000
Audit	Out-of-state Investment Audits	4,000
	TOTAL OUT-OF-STATE TRAVEL	<u>\$28,750</u>

7

Teachers' Retirement System of Louisiana Dues and Subscriptions 2014-2015 Budget Supplemental Data			
--	--	--	--

# Exhibit D

Executive Department	LAPERS, LCPA, NCTR, NASRA, NIRS, Wall Street Journal, BR Business Report, Pension Benefits, Pension & Investments, LA Register, GAAFR Review Newsletter	\$18,610
Legal	NAPPA, LASBA, LADB Assessment, US District Court, BR Bar Association, BR Family Law, Legis- con, Westlaw Services, LA Legal Directory, Bound Acts of the Legislature, Public Affairs Research Council of LA Inc, Baton Rouge Business Report	27,165
Investments	CAIA, CFA, ILPA, Pensions Fund Data Exchange, Financial Times	6,750
Accounting	P2F2, Southern Financial Exchange, GFOA, GASB Comprehensive Plan, APA Guide to Payroll, GFOA Certification Review, (CAFR & PAFR), Payroll Managers Letter	3,105
Retirement	InFRE, AICPA	915
Information Technology	Experts Exchange	100
Audit	APPFA, IIA, ISACA	1,815
Public Information	NPEA, PRAL, Metro Press Clipping, Stock Photography, SMC, The Advocate, GoToMeeting	9,250
Human Resources	IPMA-HR, LASPC, M. Lee Smith Publishers - HR Laws, Prospera, G-Neil Poster Guard	5,040
Administrative Services	PCCGBR, LaPRIMA, Official Mail Guide	250
	TOTAL DUES & SUBSCRIPTIONS	\$73,000





9

Executive Department	Hall Actuarial Associates, Foster & Foster Actuaries & Consultants, CEM Admin- istration Benchmarking, Inc., Fiduciary Services, Member Statements	\$ 426,000
Legal	Ice Miller - LLC Tax Law, Avant & Falcon - Employment Law, Attorney General's Office, Klausner & Kaufman, Investor Responsibility Support Services, Inc Proxy Voting, Legal Remediation Settlements	302,000
Accounting	Hawthorn, Waymouth & Carroll, LLP, Sage Accounting System Support, Lexus Nexus, Postlethwaite & Netterville	80,650
Retirement	Medical Services, Pension Benefit Information, Inc.	100,350
Information Technology	Disaster Recovery Vendors, Data Integrity (IDS MONITORING RMJ), Prosource Data Center, NET IT Training - Momentum, Bowen ECM Solutions	72,000
Audit	Investment Audits, ACL Audit Support	15,000
Administrative Services	Sign Language Services	6,000
Public Information	VR Election Services, Inc., Modiphy, Inc., EMMA (electronic news service)	100,000
Human Resources	SECON, Kroll Background America, Inc.	2,000
	TOTAL PROFESSIONAL SERVICES AND RELATED TRAVEL	<u>\$1,104,000</u>

Teachers' Retirement System of Louisiana		
Investment-Related Expenses		
2014-2015 Budget Supplemental Data		
		Exhibit F
Investment Manager Fees		
Domestic Small Cap Equity		\$ 5,200,000
International Large Cap & Emerging Equity		11,000,000
Domestic Large/Mid Cap Equity		7,200,000
International Small Cap Equity		2,700,000
Domestic Fixed Income		2,500,000
Core Real Estate		4,500,000
Alternative Investment Manager		1,700,000
Global Fixed Income		3,300,000
Investment Custodian		\$ 440,000
Investment Performance Consultants		\$ 516,000
CEM Investments Benchmarking, Inc.		
Hewitt EnnisKnupp		
ORP Investment Performance Consultants		\$ 144,000
Hewitt EnnisKnupp		
Investment Monitoring & Compliance		\$ 300,000
Bloomberg		
Wilshire		
NYSE		
Risk Metrics		
MSCI/BARRA		
Broadridge		
Zephyr Associates		
	TOTAL INVESTMENT RELATED EXPENSES	\$39,500,000

Division	Description	Cost
Information Technology	Network Servers/Personal Computers, PC Printer Refresh- ment Plan, Network Devices Refreshment Plan, Systems Development Software Licenses	\$360,000
information rechnology	Total Capital Outlay-Computer	<u>\$360,000</u>
	Furniture and fixtures replacement	\$ 5,000
Administrative Services	Total Capital Outlay - Other	<u>\$ 5,000</u>
	Automobile - To replace the 2007 model used for Retirement seminar travel	\$ 28,000
	Total Capital Outlay - Automobile	<u>\$ 28,000</u>

# TOTAL CAPITAL OUTLAYS

\$393,000

Teachers' Retirement System of Louisiana			
Budget by Department at Category Level			
2014-2015 Budget Supplemental Data			
0 11			

BOARD OF TRUSTEES	PRIOR YEAR ACTUAL 2012-13	PRIOR YEAR OPERATING BUDGET 2012-13	EXISTING OPERATING BUDGET 2013-14	TOTAL REQUEST 2014-15
PERSONNEL SERVICES - PER DIEM	\$18,375	\$21,000	\$21,000	\$21,000
TRAVEL	31,745	38,000	38,000	38,000
OPERATING SERVICES	0	200	0	0
SUPPLIES	353	500	500	500
PROFESSIONAL SERVICES	0	0	0	0
OTHER CHARGES	0	0	0	0
INTERAGENCY TRANSFERS	0	0	0	0
ACQUISITIONS	0	0	0	0
INVESTMENT EXPENSES	0	0	0	0
TOTAL EXPENDITURES & REQUEST	<u>\$50,473</u>	<u>\$59,700</u>	<u>\$59,500</u>	<u>\$59,500</u>

Teachers' Retirement System of Louisiana Budget by Department at Category Level 2014-2015 Budget Supplemental Data						
--	--	--	--	--	--	--

EXECUTIVE	PRIOR YEAR ACTUAL 2012-13	PRIOR YEAR OPERATING BUDGET 2012-13	EXISTING OPERATING BUDGET 2013-14	TOTAL REQUEST 2014-15
PERSONNEL SERVICES	\$1,315,065	\$1,287,888	\$1,319,787	\$1,428,938
TRAVEL	27,276	17,850	20,900	15,600
OPERATING SERVICES	24,279	40,076	38,471	29,162
SUPPLIES	8,924	8,000	7,500	8,000
PROFESSIONAL SERVICES	309,601	365,000	406,000	426,000
OTHER CHARGES	0	0	0	0
INTERAGENCY TRANSFERS	0	0	0	0
ACQUISITIONS	0	0	0	0
INVESTMENT EXPENSES	0	0	0	0
TOTAL EXPENDITURES & REQUEST	<u>\$1,685,144</u>	<u>\$1,718,814</u>	<u>\$1,792,658</u>	<u>\$1,907,700</u>

Teachers' Retirement System of Louisiana Budget by Department at Category Level 2014-2015 Budget Supplemental Data				
LEGAL	PRIOR YEAR ACTUAL 2012-13	PRIOR YEAR OPERATING BUDGET 2012-13	EXISTING OPERATING BUDGET 2013-14	TOTAL REQUEST 2014-15
PERSONNEL SERVICES	\$679,764	\$599,558	\$734,700	\$ 799,013
TRAVEL	2,951	4,900	3,900	4,300
OPERATING SERVICES	29,415	27,064	27,104	28,089
SUPPLIES	270	500	500	500
PROFESSIONAL SERVICES	113,878	342,000	322,000	302,000
OTHER CHARGES	0	0	0	0
INTERAGENCY TRANSFERS	0	0	0	0
ACQUISITIONS	0	0	0	0
INVESTMENT EXPENSES	0	0	0	0
TOTAL EXPENDITURES & REQUEST	<u>\$826,278</u>	<u>\$974,022</u>	<u>\$1,088,204</u>	<u>\$1,133,902</u>

Teachers' Retirement System of Louisiana Budget by Department at Category Level 2014-2015 Budget Supplemental Data				
INVESTMENTS	PRIOR YEAR ACTUAL 2012-13	PRIOR YEAR OPERATING BUDGET 2012-13	EXISTING OPERATING BUDGET 2013-14	TOTAL REQUEST 2014-15
PERSONNEL SERVICES	\$ 1,115,839	\$ 1,121,125	\$ 1,158,941	\$ 1,304,386
TRAVEL	3,979	11,900	10,600	10,300
OPERATING SERVICES	15,220	10,178	8,583	9,875
SUPPLIES	156	1,000	1,000	500
PROFESSIONAL SERVICES	0	0	0	0
OTHER CHARGES	0	0	0	0
INTERAGENCY TRANSFERS	0	0	0	0
ACQUISITIONS	0	0	0	0
INVESTMENT EXPENSES	33,667,675	35,851,000	36,918,000	39,500,000
TOTAL EXPENDITURES & REQUEST	<u>\$34,802,870</u>	<u>\$36,995,203</u>	<u>\$38,097,124</u>	<u>\$40,825,061</u>

Teachers' Retirement System of Louisiana Budget by Department at Category Level 2014-2015 Budget Supplemental Data				
ACCOUNTING	PRIOR YEAR ACTUAL 2012-13	PRIOR YEAR OPERATING BUDGET 2012-13	EXISTING OPERATING BUDGET 2013-14	TOTAL REQUEST 2014-15
PERSONNEL SERVICES	\$2,544,913	\$2,904,169	\$2,815,945	\$2,708,361
TRAVEL	5,871	1,500	3,000	3,600
OPERATING SERVICES	1,025,790	1,069,184	1,046,568	1,115,505
SUPPLIES	4,640	4,000	3,500	3,500
PROFESSIONAL SERVICES	75,323	68,500	73,650	80,650
OTHER CHARGES	0	0	0	0
INTERAGENCY TRANSFERS	0	1,000	1,000	1,000
ACQUISITIONS	0	0	0	0
INVESTMENT EXPENSES	0	0	0	0
TOTAL EXPENDITURES & REQUEST	<u>\$3,656,538</u>	<u>\$4,048,353</u>	<u>\$3,943,663</u>	<u>\$3,912,616</u>

Teachers' Retirement System of Louisiana Budget by Department at Category Level 2014-2015 Budget Supplemental Data				
ADMINISTRATIVE SERVICES	PRIOR YEAR ACTUAL 2012-13	PRIOR YEAR OPERATING BUDGET 2012-13	EXISTING OPERATING BUDGET 2013-14	TOTAL REQUEST 2014-15
PERSONNEL SERVICES	\$ 394,103	\$ 413,839	\$ 421,910	\$ 444,297
TRAVEL	75	600	600	0
OPERATING SERVICES	551,578	702,118	632,510	733,249
SUPPLIES	38,687	46,500	46,500	46,000
PROFESSIONAL SERVICES	1,778	4,000	4,000	3,000
OTHER CHARGES	0	0	0	0
INTERAGENCY TRANSFERS	0	0	0	0
ACQUISITIONS	24,879	30,000	5,000	28,000
INVESTMENT EXPENSES	0	0	0	0
TOTAL EXPENDITURES & REQUEST	<u>\$1,011,100</u>	<u>\$1,197,057</u>	<u>\$1,110,520</u>	<u>\$1,254,546</u>

Teachers' Retirement System of Louisiana Budget by Department at Category Level 2014-2015 Budget Supplemental Data				
AUDIT	PRIOR YEAR ACTUAL 2012-13	PRIOR YEAR OPERATING BUDGET 2012-13	EXISTING OPERATING BUDGET 2013-14	TOTAL REQUEST 2014-15
PERSONNEL SERVICES	\$411,075	\$527,534	\$505,687	\$485,607
TRAVEL	20	1,200	1,200	5,200
OPERATING SERVICES	1,220	2,730	1,520	1,815
SUPPLIES	0	1,000	500	1,000
PROFESSIONAL SERVICES	0	10,000	20,000	15,000
OTHER CHARGES	0	0	0	0
INTERAGENCY TRANSFERS	0	0	0	0
ACQUISITIONS	0	0	0	0
INVESTMENT EXPENSES	0	0	0	0
TOTAL EXPENDITURES & REQUEST	<u>\$412,315</u>	<u>\$542,464</u>	<u>\$528,907</u>	<u>\$508,622</u>

Teachers' Retirement System of Louisiana Budget by Department at Category Level 2014-2015 Budget Supplemental Data				
HUMAN RESOURCES	PRIOR YEAR ACTUAL 2012-13	PRIOR YEAR OPERATING BUDGET 2012-13	EXISTING OPERATING BUDGET 2013-14	TOTAL REQUEST 2014-15
PERSONNEL SERVICES*	\$705,475	\$819,350	\$911,430	\$883,913
TRAVEL	617	500	500	500
OPERATING SERVICES	5,201	5,390	5,440	5,540
SUPPLIES	631	1,000	1,000	1,000
PROFESSIONAL SERVICES	691	2,000	1,000	2,000
OTHER CHARGES	10,836	41,000	21,000	21,000
INTERAGENCY TRANSFERS	42,271	37,000	42,000	46,000
ACQUISITIONS	0	0	0	0
INVESTMENT EXPENSES	0	0	0	0
TOTAL EXPENDITURES & REQUEST		<u>\$906,240</u>	<u>\$982,370</u>	<u>\$959,953</u>

\*Included in this category is TRSL retiree health insurance, which is \$472,444 for 2014-2015 up from \$451,448 in 2013-14

Teachers' Retirement System of Louisiana Budget by Department at Category Level 2014-2015 Budget Supplemental Data				
INFORMATION TECHNOLOGY	PRIOR YEAR ACTUAL 2012-13	PRIOR YEAR OPERATING BUDGET 2012-13	EXISTING OPERATING BUDGET 2013-14	TOTAL REQUEST 2014-15
PERSONNEL SERVICES	\$2,558,400	\$2,643,980	\$2,738,063	\$2,742,557
TRAVEL	320	5,000	1,000	1,000
OPERATING SERVICES	559,788	581,100	619,200	590,600
SUPPLIES	18,403	32,000	22,000	22,000
PROFESSIONAL SERVICES	37,776	56,000	79,000	75,000
OTHER CHARGES	0	0	0	0
INTERAGENCY TRANSFERS	0	0	0	0
ACQUISITIONS	223,089	223,000	203,000	360,000
INVESTMENT EXPENSES	0	0	0	0
TOTAL EXPENDITURES & REQUEST	<u>\$3,397,777</u>	<u>\$3,541,080</u>	<u>\$3,662,263</u>	<u>\$3,791,157</u>

Teachers' Retirement System of Louisiana Budget by Department at Category Level 2014-2015 Budget Supplemental Data				
PUBLIC INFORMATION	PRIOR YEAR ACTUAL 2012-13	PRIOR YEAR OPERATING BUDGET 2012-13	EXISTING OPERATING BUDGET 2013-14	TOTAL REQUEST 2014-15
PERSONNEL SERVICES	\$443,072	\$510,079	\$513,632	\$514,344
TRAVEL	12,616	25,500	27,250	28,450
OPERATING SERVICES	86,386	139,401	87,150	68,250
SUPPLIES	62	3,500	2,000	2,000
PROFESSIONAL SERVICES	71,135	97,000	80,000	100,000
OTHER CHARGES	0	0	0	0
INTERAGENCY TRANSFERS	0	0	0	0
ACQUISITIONS	0	0	0	0
INVESTMENT EXPENSES	0	0	0	0
TOTAL EXPENDITURES & REQUEST	<u>\$613,272</u>	<u>\$775,480</u>	<u>\$710,032</u>	<u>\$713,044</u>

Teachers' Retirement System of Louisiana Budget by Department at Category Level 2014-2015 Budget Supplemental Data				
RETIREMENT	PRIOR YEAR ACTUAL 2012-13	PRIOR YEAR OPERATING BUDGET 2012-13	EXISTING OPERATING BUDGET 2013-14	TOTAL REQUEST 2014-15
PERSONNEL SERVICES	\$2,676,874	\$2,946,478	\$2,960,905	\$3,615,584
TRAVEL	341	2,050	2,050	2,050
OPERATING SERVICES	7,165	7,559	7,454	915
SUPPLIES	1,437	3,000	4,000	4,000
PROFESSIONAL SERVICES	89,230	89,500	88,350	100,350
OTHER CHARGES	0	0	0	0
INTERAGENCY TRANSFERS	0	1,000	1,000	1,000
ACQUISITIONS	0	0	0	0
INVESTMENT EXPENSES	0	0	0	0
TOTAL EXPENDITURES & REQUEST	<u>\$2,775,046</u>	<u>\$3,049,587</u>	<u>\$3,063,759</u>	<u>\$3,723,899</u>



Employee Name	Position Number	Position Title	AS/TS Level	Annual Salary as of 06/30/2014	Increase/De- crease after 06/30/2014	Projected Salary for 2014-15
Executive Department						
Barousse, Elizabeth F.	50382436	Executive Staff Officer	AS616	\$ 71,618	\$ 2,140	\$ 73,758
Rhodes, Paula C.	50397821	Executive Management Officer 2	AS620	86,840	2,596	89,436
Westgard, Maureen H.	52750	Director (U/C)		250,000		250,000
Subtotal			3	408,458	4,736	413,194
Operations Division						
Cagle, Jr., Arthur S.	50371150	Deputy Director (U/C)		158,371	4,752	163,123
Farrar, Kyle S.	50383032	Executive Management Officer 2	AS620	91,747	2,741	94,488
Haltom, Dana L.	52762	Administrative Assistant 6	AS614	59,195	1,769	60,964
Lachney, Sharon A.	163812	Retirement Benefits Specialist	AS617	52,826	1,579	54,405
Subtotal			4	362,139	10,841	372,980
Members Services Division						
Vicknair, Dana L.	50317481	Assistant Director (U/C)		147,534	4,426	151,960
Walker, Brenda J.	52777	Administrative Assistant 5	AS613	52,785	1,577	54,362
Subtotal			2	200,319	6,003	206,322
Accounting Department						
Ackerman, Donna Caver	50341732	Accountant 3	AS615	66,941	2,001	68,942
Ardoin-Ursin, Ella Marie	50380340	Accountant 3	AS615	53,620	1,602	55,222
Brown, Sharhonda J.	52776	Administrative Assistant 4	AS611	29,503	883	30,386
Burke, Marlene C.	50359676	Accountant Supervisor 2	AS617	61,784	1,847	63,631
Campbell, Beverly A. Martin	189279	Accountant Manager 1	AS618	73,414	2,194	75,608
Cassidy, Laurie Anne L.	50339797	Accounting Technician	AS611	34,243	1,023	35,266
Chenevert, Darrel James	50313172	Accountant Manager 1	AS618	73,644	2,201	75,845
Christopher, Taymekian T.	50362824	Accountant 3	AS615	55,770	1,667	57,437
Clark, Venetia	50363694	Accountant Manager 1	AS618	68,319	2,042	70,361



Employee Name	Position Number	Position Title	AS/TS Level	Annual Salary as of 06/30/2014	Increase/De- crease after 06/30/2014	Projected Salary for 2014-15
Accounting Department (cont)						
Crochet, Peggy J.	50380333	Accountant 3	AS615	\$ 51,553	\$ 1,540	\$ 53,093
Edwards, Leslie Martina	50362823	Accountant 3	AS615	55,770	1,667	57,437
Fekete, Jr., Gene R.	52774	Accountant Manager 3	AS621	83,374	2,491	85,865
Fekete, Jodi Lynn	50343301	Accountant 3	AS615	55,770	1,667	57,437
Fisher, Jacqueline D.	50339798	Accountant Manager 1	AS618	66,127	1,976	68,103
Foster, IV, Ben D.	50414126	Accountant Manager 4	AS622	102,124	3,052	105,176
Guilbeau, Stacey Kelley	52767	Accountant 3	AS615	66,941	2,001	68,942
Hall, Frances D.	189835	Administrative Assistant 3	AS609	25,432	760	26,192
He, Ling	50352451	Accountant 3	AS615	40,583	1,213	41,796
Henderson, Karla K.	50380335	Accountant 3	AS615	53,620	1,602	55,222
Johnson, Karissa L.	201254	Accountant 3	AS615	57,754	1,726	59,480
Johnson, Vicki M.	50344507	Accountant Manager 1	AS618	66,294	1,981	68,275
LeBlanc, Lisa M.	50332605	Accountant 3	AS615	46,061	1,377	47,438
Miller, Sylvia Guidry	52766	Accountant Manager 3	AS621	77,340	2,311	79,651
Nelson, Wesley	50332604	Accountant Manager 1	AS618	60,489	1,808	62,297
Rome, Joanna S.	52726	Accountant Manager 2	AS619	83,771	2,503	86,274
Stone, LaTrina	50361945	Accountant 2	AS613	35,445	1,949	37,394
Warner, Jessica	50341733	Accountant 2	AS613	43,119	1,470	44,589
Wilson, Charlene T.	52769	Accountant Administrator 4	AS623	99,264	2,966	102,230
Young, Latasha L.	50339793	Accountant 3	AS615	55,770	1,667	57,437
Vacant	52739	Accountant 3	AS615	40,586	1,212	41,798
Vacant	50313171	Accountant 3	AS615	40,586	1,212	41,798
Vacant	50411285	Accountant 4	AS617	46,468	1,390	47,858
Turnover Savings (Salaries)					(90,304)	(90,304)
Subtotal			32	1,871,479	(33,303)	1,838,176



Employee Name	Position Number	Position Title	AS/TS Level	Annual Salary as of 06/30/2014	Increase/De- crease after 06/30/2014	Projected Salary for 2014-15
Administrative Services Dept.						
Brown, Tanya A.	50351671	Administrative Supervisor 2	AS611	\$ 31,654	\$ 946	\$ 32,600
Ennis, Sharon S.	50346920	Administrative Supervisor 2	AS611	51,072	1,527	52,599
Hillhouse, Brenda J.	198697	Administrative Coordinator 2	AS607	26,893	805	27,698
Mazie, Ronnie D.	166102	Administrative Program Manager 1	AS614	40,090	1,198	41,288
McAlister, Rebecca M.	181224	Administrative Coordinator 3	AS609	23,490	702	24,192
Portier, J. Shane	50346921	Administrative Coordinator 4	AS611	28,125	841	28,966
Ross, Tynia Patrice	204778	Administrative Coordinator 2	AS607	23,720	708	24,428
Schroeder, Krystal A.	52720	Administrative Coordinator 2	AS607	21,256	635	21,891
Venable, Brad D.	202417	Administrative Coordinator 3	AS609	26,893	805	27,698
Vacant	50328602	Administrative Coordinator 2	AS607	22,321	666	22,987
Subtotal			10	295,514	8,833	304,347
Audit Department						
Branagan, Edward	50339616	Audit Manager	AS621	67,296	2,011	69,307
Castro, Leigh Ann	127271	Auditor 3	AS617	56,752	1,696	58,448
LaCour, Jeffrey A.	146291	Audit Director 2	AS623	105,089	3,140	108,229
Mitchell, Marlies	146951	Auditor 3	AS617	46,470	1,389	47,859
Pereira, Ryan	50464986	Auditor 2	AS615	40,578	1,552	42,130
Subtotal			5	316,185	9,788	325,973
Human Resources Department						
Dardeau, Tammy Sheree	50385472	Human Resource Specialist	AS617	51,782	1,548	53,330
Jones, Alicia Marie	184579	Human Resource Analyst C	AS615	44,057	1,317	45,374
Rabalais, Dionne B.	52747	Human Resource Director A	AS619	70,929	2,120	73,049
Subtotal			3	166,768	4,985	171,753



Employee Name	Position Number	Position Title	AS/TS Level	Annual Salary as of 06/30/2014	Increase/De- crease after 06/30/2014	Projected Salary for 2014-15
Info Technology Department						
Antonova, Krassimira Marinova	50327801	Information Technology Appl Prog/Analyst 2	TS312	\$ 57,399	\$ 1,716	\$ 59,115
Blanchard, Robert J.	50381758	Information Technology Mgmt Consultant 1	TS314	69,322	2,072	71,394
Cautrell, Heidi Allison	174908	Information Technology Appl Prog/Analyst 2	TS312	46,020	1,375	47,395
Daigle, Stephanie Storey	50327764	Information Technology Tech Support Supervisor	TS315	80,054	2,393	82,447
Diebold, Gregory L.	50314332	Information Technology Appl Prog/Analyst 2	TS312	67,171	2,008	69,179
Fischer, Jay	174945	Information Technology Appl Prog/Analyst 2	TS312	49,052	1,466	50,518
Gu, Ying	52722	Information Technology Appl Prog/Analyst 2	TS312	55,374	1,655	57,029
Hodges, Mark Ray	144726	Information Technology Appl Project Leader	TS314	60,594	1,811	62,405
Howell, Shannon	50464479	Information Technology Appl Prog/Analyst 2	TS312	49,052	1,466	50,518
Huang, Chi-jen Jan	52807	Information Technology Appl Prog/Analyst 2	TS312	71,618	2,140	73,758
James, Eric Charles	187240	Information Technology Supp Analyst 2	TS309	39,756	1,187	40,943
Jungk, Steven J.	50381759	Information Technology Mgmt Consultant 1	TS314	89,596	2,677	92,273
Labat, Sean	144728	Information Technology Mgmt Consultant 1	TS314	73,315	2,191	75,506
LaSalle, Dant P.	185358	Information Technology Appl Manager 2	TS316	102,563	3,064	105,627
Marangos, Steven	52721	Information Technology Director 3	TS320	103,690	3,098	106,788
Marshall, Desiree Penton	174907	Information Technology Office Specialist 2	TS304	31,383	938	32,321
Milner, Donald S.	50305736	Information Technology Tech Supp Specialist 3	TS313	66,273	1,981	68,254
O'Rourke, Shawn	50314331	Information Technology Appl Prog/Analyst 2	TS312	49,052	1,466	50,518
Otken, Bahar Malia	52811	Administrative Assistant 4	AS611	44,537	1,331	45,868
Rayburn, Mark A.	50339617	Information Technology Tech Support Supervisor	TS315	78,676	2,351	81,027
Schroeder, Debra F.	52724	Information Technology Appl Prog/Analyst 1	TS310	54,372	1,624	55,996
Sewell, Shawn K.	52781	Information Technology Appl Prog/Analyst 2	TS312	65,396	1,955	67,351
Street, Kirsten Odden	50327763	Information Technology Appl Project Leader	TS314	64,749	1,935	66,684
Troyer, Kety M.	50396313	Information Technology Mgmt Consultant 2-DCL	TS315	83,896	2,507	86,403
Valsaraj, Nisha	50381760	Information Technology Mgmt Consultant Supv	TS316	72,600	2,170	74,770



Employee Name	Position Number	Position Title	AS/TS Level	Annual Salary as of 06/30/2014	Increase/De- crease after 06/30/2014	Projected Salary for 2014-15
Info Technology Dept. (cont)						
Washington, Genett	50339619	Information Technology Office Specialist 3	TS305	\$ 34,222	\$ 1,023	\$ 35,245
Woodall, Peggy Ann	50339618	Information Technology Tech Supp Specialist 3	TS313	60,844	1,819	62,663
Woods, Melvin L.	52756	Information Technology Equipment Operator 3	TS305	28,292	846	29,138
Young, Pamela Ann	50359927	Information Technology Office Specialist 2	TS304	29,357	878	30,235
Vacant	50445905	Information Technology Deputy Director 1	TS317	68,800	2,056	70,856
Vacant	50467632	Information Technology Program Analyst 2	TS312	49,052	1,466	50,518
Subtotal			31	1,896,077	56,665	1,952,742
Investments Department						
Bezard, Paula M.	201251	Investments Officer 3	AS620	81,745	2,443	84,188
Britt, Michelle	50351952	Investments Officer 2	AS618	64,018	1,913	65,931
Brown, Dana T.	50391478	Investment Director of Public Markets (U/C)		107,515	3,225	110,740
Coleman, Maurice J.	50391448	Investment Director of Alternatives (U/C)		135,013	4,050	139,063
Creoli, Arlene Marie	201252	Investments Officer 3	AS620	64,686	1,933	66,619
Edmonson, Patricia H.	52778	Investments Officer 2	AS618	65,730	1,964	67,694
Griffith, Philip M.	179550	Chief Investment Officer (U/C)		190,008	5,700	195,708
Prestigiacomo, Rosena M.	164023	Investments Officer 3	AS620	78,258	2,339	80,597
Ventress, Melissa Anne	93768	Administrative Assistant 5	AS613	49,548	1,481	51,029
Vacant	50346419	Investments Officer 2	AS618	55,207	1,649	56,856
Subtotal			10	891,728	26,697	918,425
Legal Department						
Jenkins-King, Robyn	50393606	Policy Planner 3	AS617	66,837	1,997	68,834
Mills, Marion D.	135834	Administrative Assistant 5	AS613	48,212	1,441	49,653
Mongrue, Jr., Roy A.	50364834	Executive Counsel (U/C)		160,638	4,819	165,457
Stone, III, John L.	140376	Attorney 4	AS621	78,112	2,334	80,446
Tessier, Matthew G.	50446027	Attorney 3	AS620	69,238	2,069	71,307
Whitney, Katherine M.	50413880	Attorney-Deputy General Counsel 1	AS623	104,024	3,109	107,133
Subtotal			6	527,061	15,769	542,830



Employee Name	Position Number	Position Title	AS/TS Level	Annual Salary as of 06/30/2014	Increase/De- crease after 06/30/2014	Projected Salary for 2014-15
Public Information Department						
Courtney, Jill	50374782	Public Information Officer 3	AS615	\$ 47,961	\$ 1,434	\$ 49,395
Deville, Melanie Antoinette	183046	Administrative Assistant 4	AS611	31,236	934	32,170
Honore, Lisa Robinson	136720	Public Information Director 3	AS621	94,774	2,833	97,607
Horn, Clifton	50331995	Public Information Officer 3	AS615	48,400	1,446	49,846
Hyer, Kaitlyn	52810	Public Information Officer 3	AS615	40,586	1,212	41,798
Landry, Heather M.	50326647	Public Information Officer 3	AS615	45,665	1,364	47,029
Vacant	52732	Retirement Education Consultant	AS616	43,430	1,298	44,728
Subtotal			7	352,052	10,521	362,573
Retirement Department						
Bagby, Jennifer R.	50336204	Retirement Benefits Specialist	AS617	52,826	1,579	54,405
Beeson, Jennifer	166735	Retirement Benefits Analyst 3	AS615	46,134	1,379	47,513
Breeden, Laurie Allison	50464683	Retirement Benefits Analyst 1	AS612	37,668	3,111	40,779
Broussard, Kelly Koger	114100	Retirement Benefits Supervisor	AS618	56,522	1,689	58,211
Brown, Consuello A.	140676	Retirement Benefits Analyst 3	AS615	46,134	1,379	47,513
Buras, James	185963	Retirement Benefits Administrator	AS622	100,997	3,017	104,014
Butler, Jason E.	171587	Retirement Benefits Analyst 3	AS615	46,134	1,379	47,513
Coco, Megan	50380382	Retirement Benefits Specialist	AS617	52,826	1,579	54,405
Ficklin, Michael A.	171588	Retirement Benefits Analyst 3	AS615	47,084	1,407	48,491
Freeman, Deborah H.	50328604	Retirement Benefits Analyst 3	AS615	64,979	1,941	66,920
Fry, Lynette C.	136241	Retirement Benefits Analyst 3	AS615	63,433	1,897	65,330
Furlong, Marilyn L.	50337695	Retirement Benefits Analyst 3	AS615	55,436	1,657	57,093
George, Jeffrey A.	50396341	Retirement Benefits Supervisor	AS618	62,891	1,879	64,770
George, Jennifer L.	50347937	Retirement Benefits Supervisor	AS618	56,522	1,689	58,211
Hale, Carla Elizabeth	50317483	Retirement Benefits Analyst 3	AS615	57,879	1,730	59,609
Harrison, Kelli Anne	52780	Retirement Benefits Supervisor	AS618	57,629	1,722	59,351



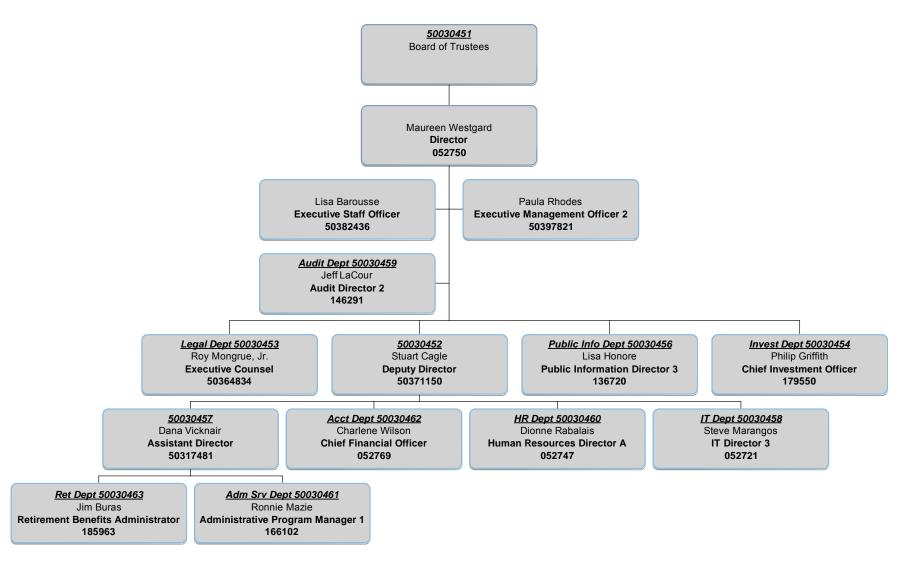
Employee Name	Position Number	Position Title	AS/TS Level	Annual Salary as of 06/30/2014	Increase/De- crease after 06/30/2014	Projected Salary for 2014-15
Retirement Department (cont)						
Harrison, Randall Sylvest	52729	Retirement Benefits Manager	AS619	\$ 60,479	\$ 1,808	\$ 62,287
Hart, Aricka G.	151568	Retirement Benefits Analyst 3	AS615	54,246	1,621	55,867
Haymer, LaCara Broussard	50342713	Retirement Benefits Analyst 3	AS615	46,134	1,379	47,513
Johnson, Lynnie D.	198573	Retirement Benefits Supervisor	AS618	56,522	1,689	58,211
Landry, Chantelle	50337698	Retirement Benefits Analyst 2	AS613	40,304	3,650	43,954
Landry, Philip	140675	Retirement Benefits Analyst 3	AS615	46,142	1,379	47,521
Landry, Theresa Benoit	116584	Administrative Coordinator 2	AS607	26,497	791	27,288
McCray, Lationa	151576	Retirement Benefits Analyst 3	AS615	46,134	1,379	47,513
Oatley, Shannon	50393251	Retirement Benefits Specialist	AS617	52,826	1,579	54,405
Ourso, Candice	52772	Retirement Benefits Specialist	AS617	52,826	1,579	54,405
Ourso, Lucille R.	50328615	Retirement Benefits Analyst 3	AS615	55,395	1,655	57,050
Parker, Sharon Denay	86293	Retirement Benefits Analyst 3	AS615	48,567	1,451	50,018
Powell, Gregory T.	161723	Retirement Benefits Analyst 3	AS615	46,134	1,379	47,513
Radecker, Eric	50342437	Retirement Benefits Analyst 1	AS612	37,668	3,131	40,799
Reese, Linda G.	114101	Retirement Benefits Supervisor	AS618	56,522	1,689	58,211
Roberson, Julius	136240	Retirement Benefits Analyst 2	AS613	40,304	4,302	44,606
Rosa, Martha K.	50336203	Retirement Benefits Specialist	AS617	53,870	1,610	55,480
Rose, Dara Fontaine	92487	Administrative Assistant 4	AS611	41,901	1,253	43,154
Runnels, Jessica S.	52804	Retirement Benefits Analyst 3	AS615	46,134	1,379	47,513
Russell, Brandi	141698	Retirement Benefits Analyst 3	AS615	46,134	1,379	47,513
Savignol, Sharon Ann	50337697	Retirement Benefits Analyst 3	AS615	60,072	1,795	61,867
Smith, Kacy L.	50342436	Retirement Benefits Analyst 3	AS615	46,134	1,379	47,513
Soileau, Melanie	198586	Retirement Benefits Analyst 3	AS615	46,142	1,379	47,521
Watts, Pamela Villar	50317484	Retirement Benefits Analyst 3	AS615	60,615	1,811	62,426
Worthen, Mary Beth	50347913	Retirement Benefits Analyst 1	AS612	37,668	3,184	40,852
Wright, Laurie Ganaway	50316283	Retirement Benefits Assistant Administrator	AS620	76,296	2,279	78,575



Employee Name	Position Number	Position Title	AS/TS Level	Annual Salary as of 06/30/2014	Increase/De- crease after 06/30/2014	Projected Salary for 2014-15
Retirement Department (cont)						
Zeringue, Anthony P.	176669	Retirement Benefits Analyst 3	AS615	\$ 66,252	\$ 1,980	\$ 68,232
Vacant	52773	Retirement Benefits Analyst 3	AS615	46,134	1,379	47,513
Vacant	50316281	Retirement Benefits Analyst 3	AS615	46,134	1,379	47,513
Vacant	50464687	Retirement Benefits Analyst 3	AS615	46,134	1,379	47,513
Premium Pay for 17 positions				0	69,195	0
Subtotal			46	2,391,414	152,255	2,474,474
TRSL'S TOTAL SALARIES EXCLUDING STUDENT/INTERN WAGES				<u>\$9,679,194</u>	<u>\$273,790</u>	<u>\$9,952,984</u>

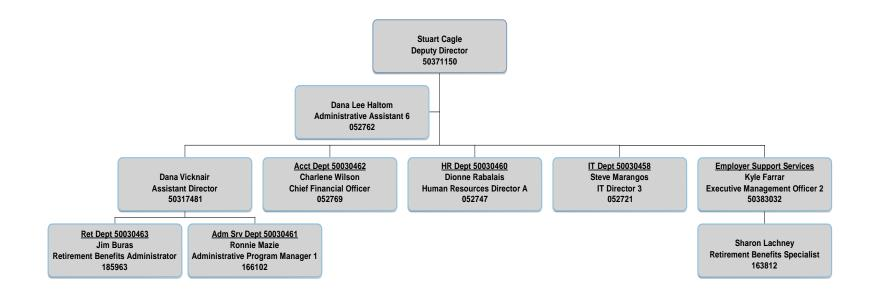


Teachers' Retirement System of Louisiana 152 classified • 7 unclassified • 6 students • 1 MBA intern



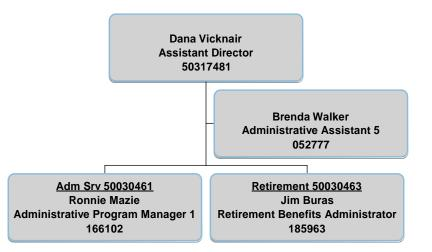


Teachers' Retirement System of Louisiana Operations Division 130 classified • 2 unclassified • 4 students



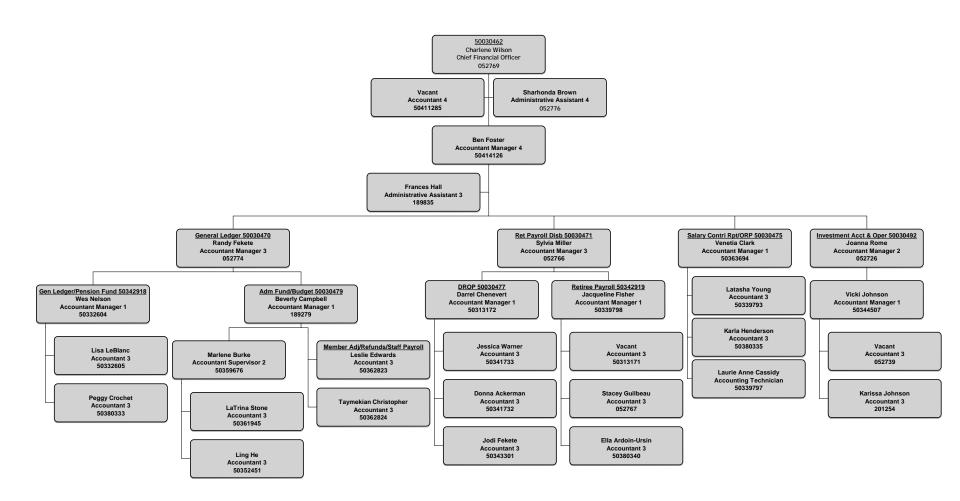


Teachers' Retirement System of Louisiana Member Services Division 58 classified • 1 unclassified • 3 students



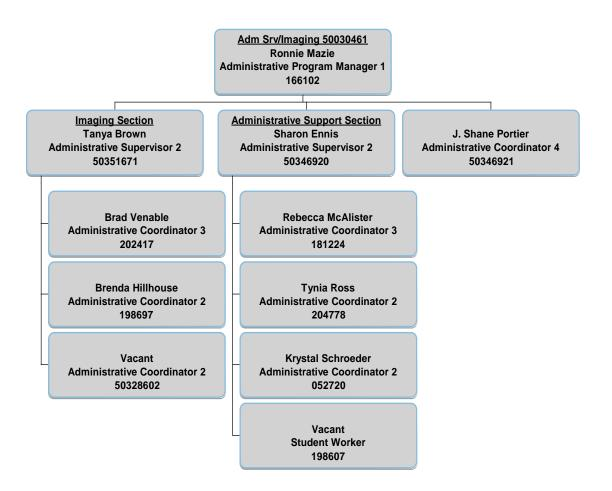


Teachers' Retirement System of Louisiana Accounting Department 32 classified



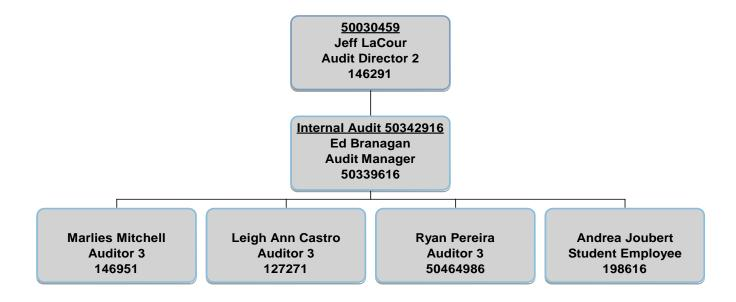


Teachers' Retirement System of Louisiana Administrative Services Department 10 classified • 1 student





Teachers' Retirement System of Louisiana Auditing Department 5 classified • 1 student





Teachers' Retirement System of Louisiana Human Resources Department 3 classified

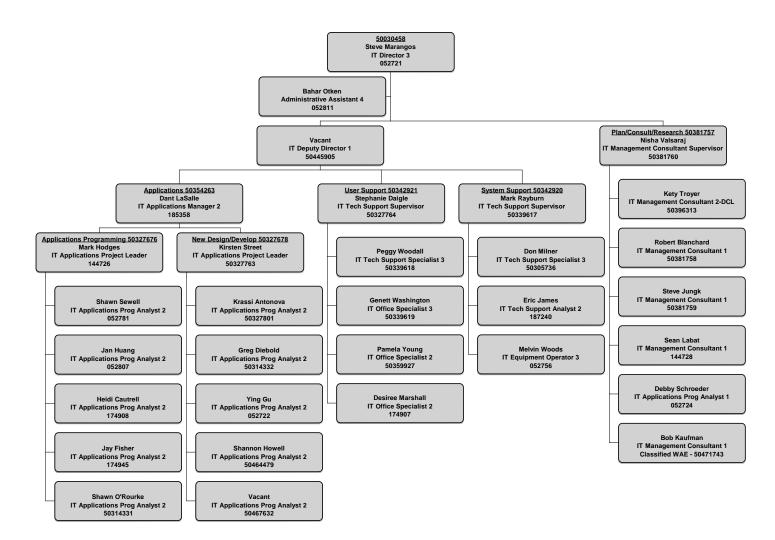
> 50030460 Dionne Rabalais Human Resources Director A 052747

> > Tammy Dardeau Human Resources Specialist 50385472

Alicia Jones Human Resource Analyst C 184579

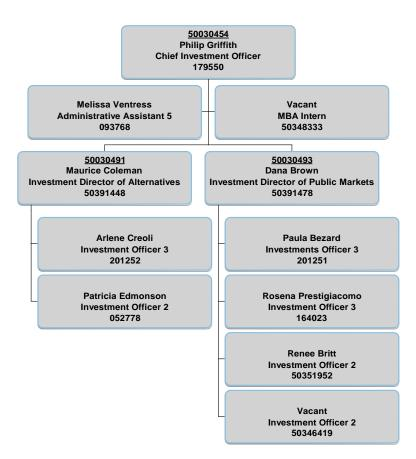


# Teachers' Retirement System of Louisiana Information Technology Department 31 classified



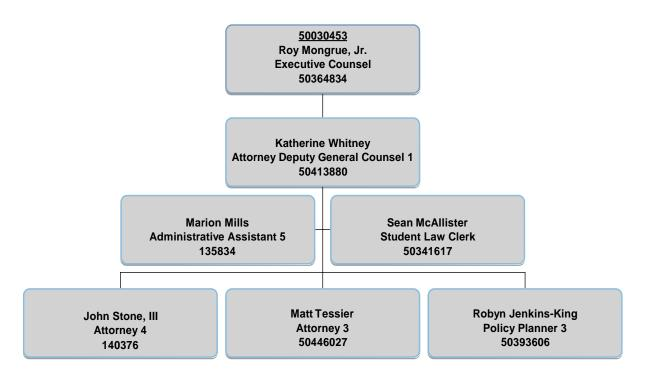


Teachers' Retirement System of Louisiana Investment Department 7 classified • 3 unclassified • 1 MBA intern



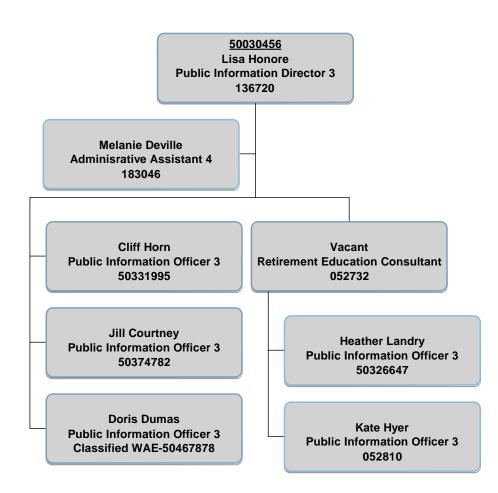


Teachers' Retirement System of Louisiana Legal Division 5 classified • 1 unclassified • 1 student



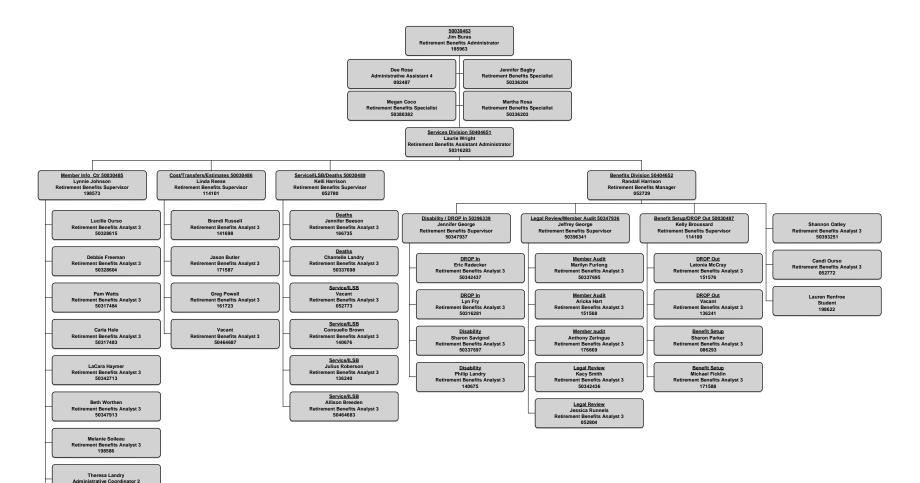


Teachers' Retirement System of Louisiana Public Information Department 7 classified





Vacant Student 198621 Teachers' Retirement System of Louisiana Retirement Department 46 classified • 2 students



### **Customer Perspective**

To achieve our mission and vision, how should we appear to our customers?

- Deliver innovative and convenient services
- Improve service quality
- Increase awareness of trust fund stewardship
- Promote retirement education and communication
- Administer retirement laws timely, accurately, and consistently
- Ensure privacy and security of customer data

### **Internal Processes**

At what internal processes must we excel?

- Improve productivity
- Practice effective planning
- Effectively manage projects and initiatives
- Promote effective communication
- Promote data-based decision making
- Create a flexible and responsive infrastructure

### **Financial Perspective**

•**ZTRSL** 

**Balanced Scorecard** 

**Fiscal Year 2014-2015** 

To succeed financially, what must we do to satisfy our financial contributors?

- Maintain high standards of financial accountability and transparency
- Achieve the long-term actuarial rate of return
- Sustain cost effective administration
- Ensure budget credibility
- Effectively manage contribution processing

### Value and Benefit

To achieve our mission and vision, what public benefits must we create?

- Provide retirement security for plan members
- Preserve the long-term sustainability of the trust
- Attract and retain qualified educators
- Deliver responsive and efficient public services
- Raise awareness of the system's economic value

### Learning and Growth

To achieve our vision, how will we sustain our ability to change and improve?

- Recruit a diverse and skilled work force
- Employ and retain highly capable employees
- Offer relevant training and development opportunities
- Foster a positive, innovative work environment
- Promote and recognize accountability and results

# Teachers' Retirement System of Louisiana Acronym List 2014-2015 Budget Supplemental Data

AICPA	American Institute of Certified Public Accountants	LA GFOA	Louisiana Government Finance Officers Association
APA	American Payroll Association	LAPERS	Louisiana Association of Public Employee Retirement Systems
APPFA	Association of Public Pension Fund Auditors	La PRIMA	Louisiana Public Risk Management Association
CAFR	Comprehensive Annual Financial Report	LASBA	Louisiana State Bar Association
CAIA	Chartered Alternative Investment Analyst	LASPC	Louisiana State Personnel Council
CEM	Cost Effective Management	NAPPA	National Association of Public Pension Attorneys
CFA	Chartered Financial Analyst	NASIO	National Association of State Investment Officers
CIA	Certified Internal Auditor	NASIP	National Association of State Investment Professionals
CORBA	Committee on Retirement Benefits Administration	NASRA	National Association of State Retirement Administrators
CPA	Certified Public Accountant	NCTR	National Council on Teachers' Retirement
CPE	Continuing Professional Education	NIRS	National Institute for Retirement Security
DROP	Deferred Retirement Option Plan	NPEA	National Pre-Retirement Education Association
FAR	Financial Analyst Review	NPMA	National Property Management Association
GASB	Government Accounting Standards Board	NYSE	New York Stock Exchange
GAAFR	Government Accounting Auditing Financial Reporting	ORP	Optional Retirement Plan
GFOA	Government Finance Officers Association	PCCGBR	Postal Customer Council of Greater Baton Rouge
HR	Human Resources	P2F2	Public Pension Financial Forum
IIA	Institute of Internal Auditors	PAFR	Popular Annual Financial Report
ILPA	International Limited Partners Association	PPCC	Public Pension Coordinating Council
InFRE	International Foundation for Retirement Education	PRAL	Public Relations Association of Louisiana
INV	Investment(s)	PRIMA	Public Risk Management Association
IPMA-HR	International Public Management Association for Human Resources	RIA	Research Institute of America
ISACA	Information Systems Audit and Control Association	SCTR	Southern Conference on Teachers' Retirement
IT	Information Technology	SHRM	Society for Human Resource Management
LADB	Louisiana Attorney Disciplinary Board	SMC	Survey Monkey
LCPA	Louisiana Certified Public Accountant	TBD	To Be Determined
LADP	Louisiana Disciplinary Board	VR	Voice Retrieval

44