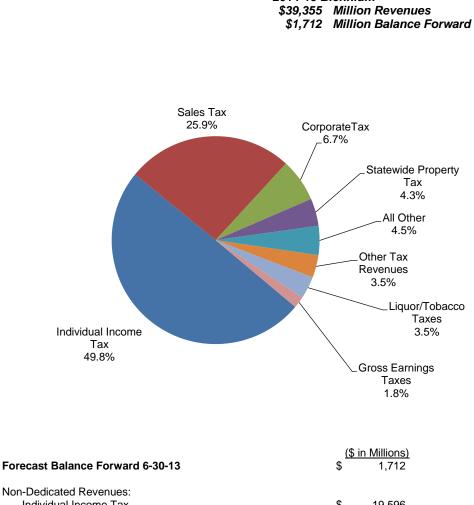
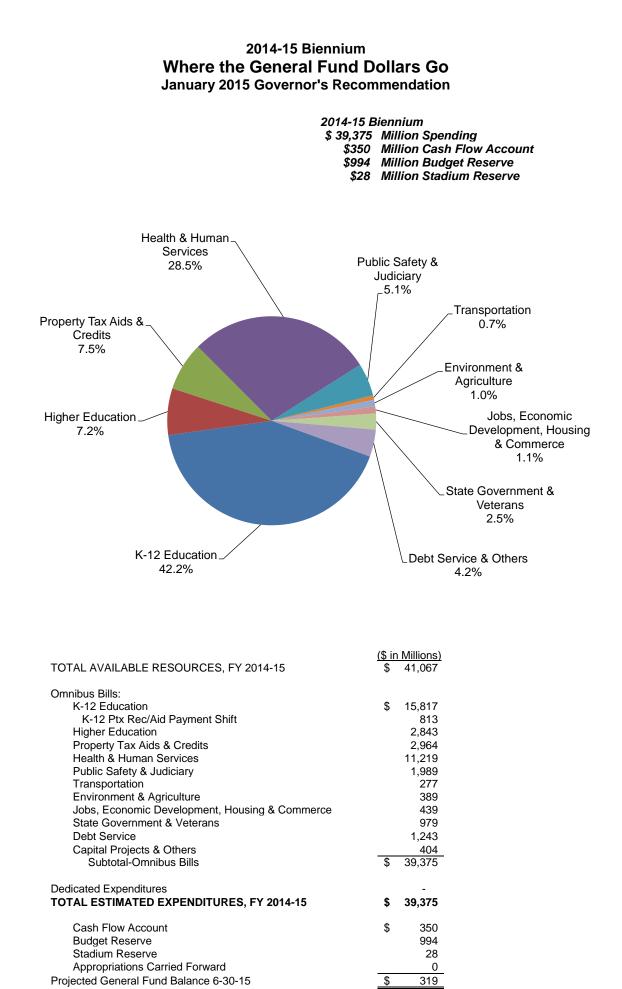
## 2014-15 Biennium Where the General Fund Dollars Come From January 2015 Governor's Recommendation

2014-15 Biennium

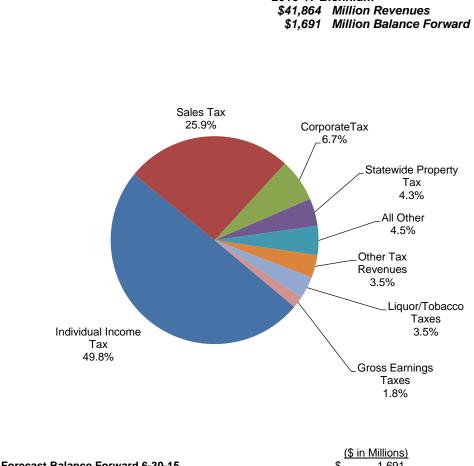


Non-Dedicated Revenues:		
Individual Income Tax	\$	19,596
Sales Tax		10,202
Corporate Tax		2,636
Statewide Property Tax		1,675
Gross Earnings Taxes		714
Liquor, Wine, Beer Taxes		169
Cigarette & Tobacco Taxes		1,193
Other Tax Revenues		1,383
All Other Revenues		1,430
Subtotal Non-Dedicated Revenues	\$	38,998
	Ŷ	00,000
Dedicated Revenue	\$	1
Transfers From Other Funds	+	257
Prior Year Adjustments		99
Subtotal Other Resources	\$	356
	•	
SUBTOTAL CURRENT RESOURCES	\$	39,355
TOTAL AVAILABLE RESOURCES, FY 2014-15	\$	41,067
Less: Estimated Expenditures	\$	39,375
Cash Flow Account		350
Budget Reserve		994
Stadium Reserve		28
Appropriations Carried Forward		0
Projected General Fund Balance 6-30-15	\$	319

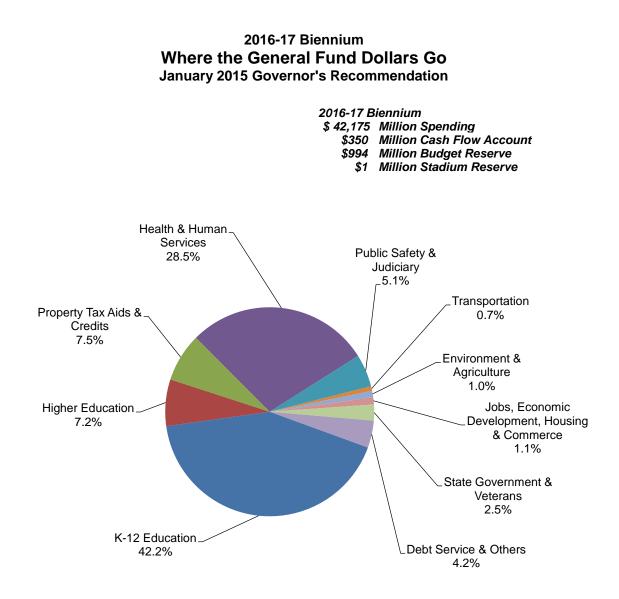


## 2016-17 Biennium Where the General Fund Dollars Come From January 2015 Governor's Recommendation

2016-17 Biennium



Forecast Balance Forward 6-30-15	\$ 1,691
Non-Dedicated Revenues:	
Individual Income Tax	\$ 21,584
Sales Tax	10,804
Corporate Tax	2,636
Statewide Property Tax	1,742
Gross Earnings Taxes	774
Liquor, Wine, Beer Taxes	175
Cigarette & Tobacco Taxes	1,187
Other Tax Revenues	1,340
All Other Revenues	1,394
Subtotal Non-Dedicated Revenues	\$ 41,637
Dedicated Revenue	\$ 1
Transfers From Other Funds	156
Prior Year Adjustments	 70
Subtotal Other Resources	\$ 227
SUBTOTAL CURRENT RESOURCES	\$ 41,864
TOTAL AVAILABLE RESOURCES, FY 2016-17	\$ 43,556
Less: Estimated Expenditures	\$ 42,175
Cash Flow Account	350
Budget Reserve	994
Stadium Reserve	1
Appropriations Carried Forward	 0
Projected General Fund Balance 6-30-17	\$ 35



TOTAL AVAILABLE RESOURCES, FY 2016-17	<u>(\$ in</u> \$	<u> Millions)</u> 43,556
Omnibus Bills:		
K-12 Education	\$	17,192
K-12 Ptx Rec/Aid Payment Shift		0
Higher Education		2,985
Property Tax Aids & Credits		3,373
Health & Human Services		12,943
Public Safety & Judiciary		2,143
Transportation		242
Environment & Agriculture		359
Jobs, Economic Development, Housing & Commerce State Government & Veterans		397
Debt Service		1,008
Capital Projects & Others		1,277 256
Subtotal-Omnibus Bills	\$	42,175
Subtotal-Offinibus Dins	Ψ	42,175
Dedicated Expenditures		-
TOTAL ESTIMATED EXPENDITURES, FY 2016-17	\$	42,175
Cash Flow Account	\$	350
Budget Reserve	*	994
Stadium Reserve		1
Appropriations Carried Forward		0
Projected General Fund Balance 6-30-17	\$	35