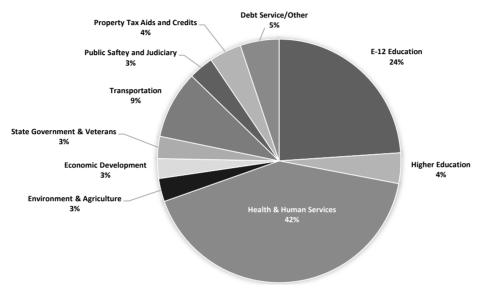
### **2016-17 Biennium**

# Where All Funds Dollars Go

### **February Forecast Budget**

2016-17 Biennium \$76,413 Million Spending \$4,517 Million Budget Reserve



	(\$ in Millions)	
TOTAL AVAILABLE RESOURCES, FY 2016-17	\$	84,077
Omnibus Bills:		
E-12 Education	\$	18,718
Higher Education		3,176
Health & Human Services		32,531
Environment & Agriculture		2,405
Economic Development		2,060
State Government & Veterans		2,299
Transportation		7,056
Public Saftey and Judiciary		2,578
Property Tax Aids and Credits		3,345
Debt Service/Other		4,031
Inter-Fund Expenditure Adjustment		(1,785)
Subtotal-Omnibus Bills	\$	76,413
TOTAL ESTIMATED EXPENDITURES, FY 2016-17	\$	76,413
Balance Before Reserves	\$	7,664
Budget Reserves		4,517
Appropriations Carried Forward		42
Projected Balance	\$	3,105

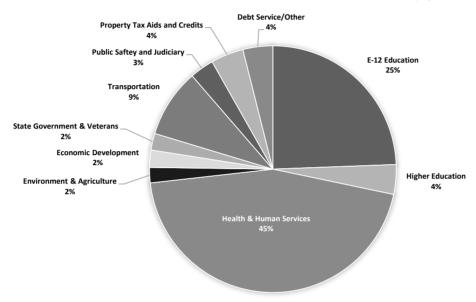


#### **2018-19 Biennium**

# Where All Funds Dollars Go

### **February Forecast Budget**

2018-19 Biennium \$78,900 Million Spending \$4,729 Million Budget Reserve



	(\$ in	(\$ in Millions)	
TOTAL AVAILABLE RESOURCES, FY 2018-19	\$	89,027	
Omnibus Bills:			
E-12 Education	\$	19,654	
Higher Education		3,134	
Health & Human Services		36,178	
Environment & Agriculture		1,622	
Economic Development		1,827	
State Government & Veterans		1,753	
Transportation		7,231	
Public Saftey and Judiciary		2,545	
Property Tax Aids and Credits		3,446	
Debt Service/Other		3,151	
Inter-Fund Expenditure Adjustment		(1,640)	
Subtotal-Omnibus Bills	\$	78,900	
TOTAL ESTIMATED EXPENDITURES, FY 2018-19	\$	78,900	
Balance Before Reserves	\$	10,127	
Budget Reserves		4,729	
Appropriations Carried Forward	<u></u>	46	
Projected Balance	\$	5,352	

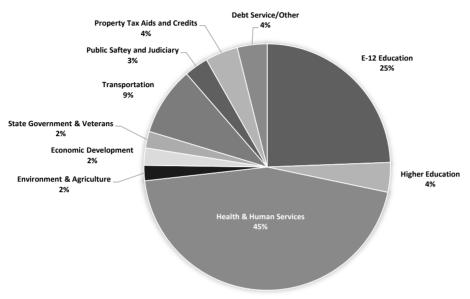


### **2020-21 Biennium**

### Where All Funds Dollars Go

### **February Forecast Budget**

2020-21 Biennium \$82,957 Million Spending \$4,971 Million Budget Reserve



	(\$ in Millions)	
TOTAL AVAILABLE RESOURCES, FY 2018-19	\$	96,162
Omnibus Bills:		
E-12 Education	\$	20,282
Higher Education		3,129
Health & Human Services		39,407
Environment & Agriculture		1,596
Economic Development		1,875
State Government & Veterans		1,729
Transportation		7,356
Public Saftey and Judiciary		2,521
Property Tax Aids and Credits		3,520
Debt Service/Other		3,232
Inter-Fund Expenditure Adjustment		(1,689)
Subtotal-Omnibus Bills	\$	82,957
TOTAL ESTIMATED EXPENDITURES, FY 2020-21	\$	82,957
Balance Before Reserves	\$	13,205
Budget Reserves		4,971
Appropriations Carried Forward		47
Projected Balance	\$	8,186

