StudyintheStates.dhs.gov Web Performance Metrics

Nov 1, 2016 - Nov 30, 2016



Total Visits

277,738

% of Total: 100.00% (277,738)

Avg. Visit Duration

00:02:22

Avg for View: 00:02:22 (0.00%)



Pageviews

345,787

% of Total: 100.00% (345,787)



Unique Visitors

117,031

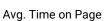
% of Total: 100.00% (117,031)



Avg. Pages / Visit

2.23

Avg for View: 2.23 (0.00%)



00:01:54

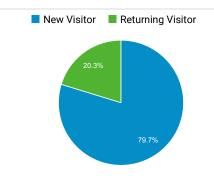


Bounce Rate

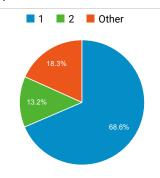
54.06%

Avg for View: 54.06% (0.00%)





Avg. Visits per Visitor



Visits and Bounce Rate by Source/Medium

Source / Medium	Sessions	Bounce Rate
google / organic	81,071	60.02%
(direct) / (none)	28,229	50.61%
ice.gov / referral	10,609	36.59%
bing / organic	3,251	53.98%
search.usa.gov / referral	3,246	31.64%
educationusa.state.gov / referra I	3,187	31.22%
uscis.gov / referral	2,268	38.98%
yahoo / organic	1,619	54.23%
m.facebook.com / referral	1,393	69.06%
facebook.com / referral	1,232	66.40%

Total Pageviews

Page Title	Pageviews	Bounce Rate
School Search S tudy in the States	59,398	27.41%
Paying your I-901 SEVIS Fee Stud y in the States	19,860	34.32%
What is the Form I-20? Study in th e States	15,018	71.26%
Study in the Stat es	12,384	48.31%
Students Study i n the States	10,903	49.13%

Sessions by Social Network

Social Network	Sessions
Facebook	2,809
Twitter	371
Quora	93
WordPress	54
LinkedIn	45
Naver	40
reddit	33
VKontakte	26
Sina Weibo	13
Disqus	9