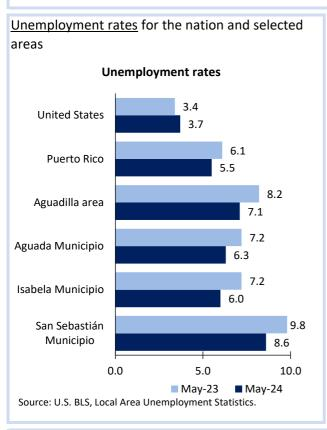
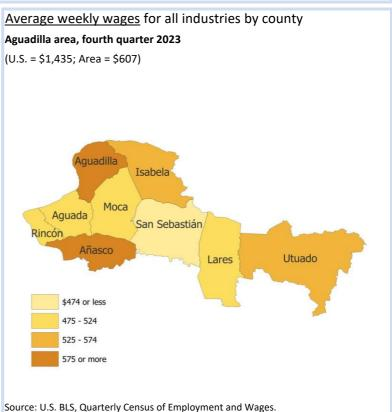
Aguadilla Area Economic Summary

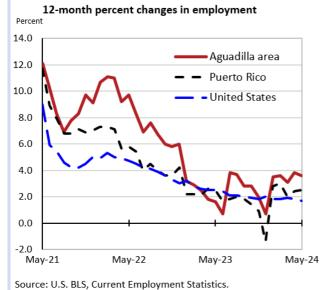
Updated July 05, 2024

This summary presents a sampling of economic information for the area; supplemental data are provided for regions and the nation. Subjects include unemployment, employment, wages, prices, spending, and benefits. All data are not seasonally adjusted and some may be subject to revision. Area definitions may differ by subject. For more area summaries and geographic definitions, see www.bls.gov/regions/economic-summaries.htm.





Over-the-year changes in employment on nonfarm payrolls and employment by major industry sector



Aguadilla area employment (number in thousands)	May 2024	Change from May 2023 to May 2024	
		Number	Percent
Total nonfarm	59.8	2.1	3.6
Mining, logging, and construction	-	-	-
Manufacturing	8.5	0.5	6.3
Trade, transportation, and utilities	11.9	0.4	3.5
Information	-	-	-
Financial activities	1.7	0.0	0.0
Professional and business services	-	-	-
Education and health services	-	-	-
Leisure and hospitality	6.6	0.4	6.5
Other services	-	-	-
Government	14.6	0.5	3.5

Source: U.S. BLS, Current Employment Statistics.

