
Quick Facts SASKATCHEWAN | 2022-2023 (Re)Settlement Program

IRCC's **Settlement Program** provides services that enable permanent residents (PR), including refugees and protected persons, to contribute to the economic, social, and cultural development needs of Canada.

IRCC's **Resettlement Program** (RAP) provides immediate essential services and financial support for government-assisted refugees (GAR) upon their arrival in Canada. Privately sponsored refugees (PSR) and blended visa office-referred (BVOR) refugees are eligible for limited RAP services at ports of entry.

(Re)Settlement services are funded through contribution agreements and delivered by third-party service provider organizations (SPOs).



1,016

Saskatchewan's Key Figures:

40.9M allocated settlement fundina

Funded SPOs

25,830 24,904 PR

Settlement Resettlement Clients Clients Admissions


2019-20 2020-21 2021-22 2022-23 **Service Type** % change **Needs and Assets** 2,676 1,700 3,828 6,005 +57% **Assessment and Referrals Information and Orientation** 14,045 10,329 12,667 21,373 +69% **Employment-related Services** 1,685 1,496 2,507 +68% 1,389 **Language Assessment** +126% 3,915 1,812 2,222 5,019 **Language Training** 5,883 4,357 4,341 5,595 +29% **Community Connections** 5,888 4,059 5,988 +48% 3,729 **Support Services** 7,403 +69% 6,641 3,572 4,388 **Service Delivery** 55 30 -100% 18 \cap **Improvement Resettlement Assistance** 635 146 699 1,016 +45% Program **Total Unique Clients** 20,106 14,630 16,264 26,001

Since a client can receive multiple services, the sum of clients by service type may be higher than the total unique clients. The total unique clients counts each client only once regardless of how many services they have received.

11% of clients receiving (re)settlement services in Saskatchewan in 2022-2023 had been in Canada for 6 or more years.

Number of years since admission Percentage of

clients served



Those receiving services beyond six years were largely refugees (40%) and sponsored family (31%).



There were **923** Afghan clients **(4%)** and **2,775** Ukrainian clients (11%) in 2022-2023.



Without these clients, there would have been 22,303 clients of (re)settlement services, compared to 26,001.

Demographics of (Re)Settlement Service Clients Served in Saskatchewan in 2022-2023





2%



66% Over 18



34% Jnder 18

Economic Class

Principal
Applicants
18%

Spouses & Dependants 41%

Sponsored Family 7%

Refugees 19% Other / Not Stated 15%

Top Countries of Birth		
(India	17%
	Ukraine	11%
	Nigeria	10%
*1	China	8%
>	Philippines	7%

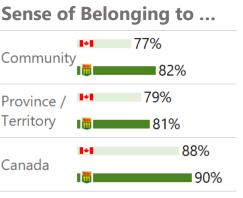
Official Languages Spoken		
64%		
1%		
1%		
24%		
10%		


Top Languages of Service		
English	96%	
Ukrainian	6%	
Arabic	5%	
Dari	3%	
Mandarin	2%	

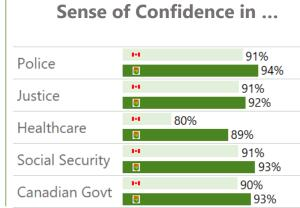
Settlement Outcomes of Newcomers in Canada and Saskatchewan











About this fact sheet ...

Data Sources: IRCC Settlement Services and Permanent Resident Cubes, June 30, 2023 data (data extracted in August 2023); Newcomer Outcomes Survey, 2022 Survey Wave.

Data caveats and notes:

- Data includes pre-arrival and domestic settlement, resettlement assistance program, service delivery improvement, and pilot programs reported by IRCC-funded Service Provider Organizations located in Alberta.
- "Other" category includes Humanitarian category and Not Stated (Non PRs).
- "Refugees" includes Resettled Refugees and Protected Persons.
- Percentages may not add to 100% due to rounding.
- Knowledge of official languages is self-reported.
- Data reflects reporting by SPOs at the time of the tabulation. Reports, for the same period and different times, may contain slightly different data. This occurs due to on-going data entry by SPOs, resulting in changes. IRCC is actively reviewing data quality and integrity.

Permanent resident data is preliminary and subject to change.

