

CHRIS CHRISTIE Governor

KIM GUADAGNO Lt. Governor State of New Jersey Office of the Attorney General Department of Law and Public Safety Division of New Jersey Racing Commission PO Box 088 Trenton, NJ 08625-0088

December 7, 2010

ANTHONY T. ABBATIELLO ANTHONY R. CAPUTO PETER J. COFRANCESCO, III NOEL LOVE GROSS FRANCIS X. KEEGAN, JR. Commissioners

PAULA T. Dow

Attorney General

DENNIS A. DRAZIN

Chairman

FRANCESCO ZANZUCCKI Executive Director

The Honorable Chris Christie Governor of the State of New Jersey State House P. O. Box 001 Trenton, New Jersey 08625

Dear Governor Christie:

Pursuant to the provisions of Chapter 17 of the laws of 1940, as amended and supplemented, the Division of the New Jersey Racing Commission presents herewith its Seventieth Annual Report, covering the period from January 1, 2009 to December 31, 2009.

Sincerely,

John J. Tucker, Chairman James G. Aaron, Commissioner Anthony T. Abbatiello, Commissioner Anthony R. Caputo, Commissioner Noel Love Gross, Commissioner Francis X. Keegan, Jr., Commissioner Edward R. McGlynn, Commissioner Daniel A. Monaco, Commissioner Joseph C. Spicuzzo, Commissioner

Enclosure

 c Deborah R. Edwards, Chief of Staff, Office of the Attorney General Robert Lougy, Special Assistant, Office of the Attorney General David Wald, Director of Communications Frank Zanzuccki, Executive Director







CHRIS CHRISTIE Governor

KIM GUADAGNO Lt. Governor State of New Jersey Office of the Attorney General Department of Law and Public Safety Division of New Jersey Racing Commission PO Box 088 Trenton, NJ 08625-0088

December 7, 2010

ANTHONY T. ABBATIELLO ANTHONY R. CAPUTO PETER J. COFRANCESCO, III NOEL LOVE GROSS FRANCIS X. KEEGAN, JR. Commissioners

PAULA T. Dow

Attorney General

DENNIS A. DRAZIN

Chairman

FRANCESCO ZANZUCCKI Executive Director

Paula T. Dow, Attorney GeneralState of New JerseyDepartment of Law and Public SafetyP. O. Box 080Trenton, New Jersey 08625

Dear Attorney General Milgram:

Pursuant to the provisions of Chapter 17 of the laws of 1940, as amended and supplemented, the Division of the New Jersey Racing Commission presents herewith its Seventieth Annual Report, covering the period from January 1, 2009 to December 31, 2009.

Sincerely,

John J. Tucker, Chairman James G. Aaron, Commissioner Anthony T. Abbatiello, Commissioner Anthony R. Caputo, Commissioner Noel Love Gross, Commissioner Francis X. Keegan, Jr., Commissioner Edward R. McGlynn, Commissioner Daniel A. Monaco, Commissioner Joseph C. Spicuzzo, Commissioner

Enclosure

 c Deborah R. Edwards, Chief of Staff, Office of the Attorney General Robert Lougy, Special Assistant, Office of the Attorney General David Wald, Director of Communications Frank Zanzuccki, Executive Director





Members of The New Jersey Racing Commission

John J. Tucker, Morris Township Chairman, 1999 - July 1, 2009

Mr. Tucker was elected Chairman in January 2002, three years after his appointment to the Commission. Now retired, he had a long and distinguished career in the consumer products industry, most recently having served in senior management positions at Philip Morris Co., Inc. and Kraft, Inc. from 1985-1994. He received a BA in Business Administration from Upsala College and a MS in Business from Northwestern University. Mr. Tucker continues to be active in many professional and civic organizations and is a member of the Advisory Council for Human Resource Management for the Conference Board. Prior to his appointment to the Commission, Mr. Tucker owned and bred thoroughbred horses for over 15 years. Mr. Tucker had officially resigned as Chairman effective July 1, 2009.

James G. Aaron Appointed 2006

Mr. Aaron is a distinguished attorney practicing presently with the firm Ansell, Zaro, Grimm and Aaron, whose offices are located in Ocean Township, New Jersey. Mr. Aaron graduated from Long Branch High School in 1962, earned a B.A. degree from Dickinson College in Carlisle, Pa. in 1966, and a J. D. Degree from New York University School of Law in 1969. Mr. Aaron has founded, incorporated and is a member of the Board of Directors of the Monmouth Community Bank. Mr. Aaron is the Vice-President of ERBA Company, Inc. which is a Real Estate and Equity Investment Firm. Mr. Aaron has vast experience in the horse racing and breeding industry having owned standardbred horses from 1983 - 2006. Mr. Aaron was part owner of "San Gimignanao" who was the New Jersey Sire Stakes three year old pacer of the year in 2001. Mr. Aaron and his wife Madlyn, have been married 37 years and reside in West Long Branch, New Jersey.

Anthony T. Abbatiello Appointed 2006

Anthony T. Abbatiello's love for horses has resulted in 53 years dedicated to the horse racing industry. For 28 years, Mr. Abbatiello served the Standardbred Breeders and Owners Association of New Jersey, both as Co-Founder and as President. Mr. Abbatiello's previous titles included, Chairman of the Board for the United States Trotting Association, Director of the Standardbred Owners' Association of New York, Chairman of the New Jersey Sire Stakes Board of Directors, Trustee Chairman of the Board of American Horse Council in Washington D.C. and Trustee of the Trotting Horse Museum in Goshen, New York.

On July 2, 1995, Mr. Abbatiello was inducted into the Living Hall of Fame in Goshen, New York with his brother Carmine, a 1985 inductee. His induction resulted in the first brother tandem in the Hall of Fame. A decorated war veteran, Mr. Abbatiello served in the Korean War rising to the rank of Captain. Mr. Abbatiello demonstrated courage under fire, receiving numerous commendations including the Combat Infantry Badge, Silver Star, The Bronze Star with Valor, two Purple Hearts, the Presidential Unit Citation, Korean Campaign Ribbon with four Battle Stars and the Korean Service Medal.

Anthony R. Caputo, M.D. Commissioner since 2005

Dr. Anthony R. Caputo was born in Newark and raised in Belleville where he attended public school. For high school he enrolled at Seton Hall Prep where he excelled as their Quarterback for three years. After high school, he received his B.S. degree from St. Bonaventure University. Years later he was granted an Honorary Doctorate from St. Bonaventure University.

Dr. Caputo earned his Medical Degree in 1969 from University of Bologna. His internship and ophthalmology training was completed at the New Jersey Medical School. In 1974, he was offered a Heed Fellowship at the Wills Eye Hospital in Philadelphia for pediatric ophthalmology. Upon returning to Newark, he was appointed Director of Fight for Sight Children's Eye Care Center and became the first pediatric ophthalmologist to practice in New Jersey.

Noel Love Gross, Saddle River Former Chair and Commissioner since 1994

Mrs. Gross served as chair of the New Jersey Racing Commission from 1994 to 2001. She received her college education at Sarah Lawrence College in Bronxville, New York. In the private sector, she is President and Chief Administrative Officer of the Hudson Landing Corporation. In the public sector, Mrs. Gross has had a notable career highlighted by her appointment by President Reagan to serve as United States Alternate Representative to the 41<sup>st</sup> and 43<sup>rd</sup> United Nations General Assembly. She was asked to head the US Delegation to the UN Economic and Social Council Organizational Session, and was named head of the US delegation to the Special Session of the UN Development Program. She has also held various positions in the Republican National Committee and, locally, is a member of the Board of Trustees of 70001 Limited Development Foundation. Mrs. Gross is an owner/operator of two horse farms and her horses have won many competitions including multiple Grand Championships by Westfields and first-year Green Hunter of the Year National Championship by Ever So Dark.

Francis X. Keegan, Jr. Appointed 2006

Mr. Keegan, a lifelong horseman, was appointed to the Commission in 2006. He is a past President of the New Jersey Thoroughbred Breeders' Association, a past President of the New Jersey Thoroughbred Horsemen's Association and was a member of many horsemen organizations, including the Thoroughbred Club of America, the Green Mountain Horse Association, the National Hunt Association, and a patron of the Monmouth County Hunt. Mr. Keegan has bred, owned and raced horses in New Jersey since 1963, and has also been a successful consignor at numerous thoroughbred auction sales including Saratoga and Keeneland. Mr. Keegan is a graduate of Seton Hall University and attended Fordham Law School and served as an infantry officer after college in the United States Army. Mr. Keegan is a Wealth Management Advisor and First Vice President of Investments with UBS Financial Services, Inc. and in March 2006 celebrated 40 years with the firm. Over the years he has served on numerous bank boards, including Carteret S & L Bank of Commerce in Newark and Monmouth Community Bank. Edward R. McGlynn, Point Pleasant Beach Commissioner since 1996

Mr. McGlynn received a B.A. degree from McKendree College in Lebanon III. and a J.D. from Seton Hall University School of Law. His career encompassed both the public and private sector. Mr. McGlynn served as Deputy and Chief of Staff to Governor Thomas H. Kean, and Executive and Special Assistant to Attorney General Irwin I. Kimmelman. Currently, he is President of ERM Government Affairs, Inc., Senior Vice President of Government Affairs for the Alman Group, LLC, and is of Counsel to Stone Mandia, Counsellors at Law. His community and professional affiliations are many and include medical and educational groups, and State Commissions.

Daniel A. Monaco, Woodbury 1985 - March 2009

Dr. Monaco earned a B.S. in chemistry from Mt. Saint Mary's College and a DDS from Temple Dental School. Dr. Monaco served in the Army as captain in the U.S. Army Dental Corps. In 1957, he went into the general practice of dentistry and retired from practice in 1997. His professional and community affiliations include several dental associations and was a member of the dental staff of Underwood Memorial Hospital having served as chief of its Department of Dentistry. In public service, he served on several environmental commissions in West Deptford Township. Dr. Monaco was a co-founder and general partner of the Gloucester County Cable TV Co. He also was an incorporator and director of the Lenape State Bank and the Bank of Gloucester County having retired from banking in 2001. Prior to joining the Commission, Dr. Monaco was an owner and breeder of both thoroughbred and standardbred race horses for over 25 years. Mr. Monaco passed away on March 1, 2009.

Joseph C. Spicuzzo, New Brunswick Appointed December 2008

Mr. Spicuzzo began his public service career when he was elected Mayor for the Borough of Spotswood where he was also appointed Democratic Municipal Chairman in 1979. Mr. Spicuzzo is currently serving as the Sheriff of Middlesex County a position which he has held since being elected in 1980. Mr. Spicuzzo is also the current Middlesex County Democratic Chairman, a position which he has held since 1994. In addition to serving communities through elected positions, Mr. Spicuzzo is also very active in a wide variety of numerous community organizations. Mr. Spicuzzo had officially resigned as Commissioner effective November 27, 2009. Frank Zanzuccki, Wall Township Executive Director since 1992

Mr. Zanzuccki received a B.S. in Accounting from St. Francis College, Loretto, Pa. He was the Chief Accountant for United Mine Workers of America from 1975-1978. He started his career with the New Jersey Racing Commission in 1978 and served in various positions and was appointed Executive Director in 1992. Mr. Zanzuccki was awarded the prestigious Len Foote Award in 1998 in recognition of outstanding contributions to the horse racing industry. He is also the first non-commissioner to be elected to the Association of Racing Commissioners International Board of Directors. In addition to this honor, Mr. Zanzuccki was subsequently elected as an officer of this international organization and served as its chairman from April 2004 through April 2005.

#### **MISSION STATEMENT**

The New Jersey Racing Commission ("NJRC") governs, directs and regulates horse racing and parimutuel wagering. The NJRC is a member of the Department of Law and Public Safety and is responsible for regulating the horse racing industry in the State through vigilant oversight of all racing and wagering related activities to ensure the integrity of the sport and the safety of its participants.

#### **Commission Structure**

Horse racing in New Jersey is regulated by nine Commissioners who, by law, are appointed by the Governor, with the advice and consent of the Senate. They set policy and rule on all matters affecting racing such as issuing permits to conduct horse racing meets, approving expenditures and adjudicating licensing matters. They also consider the issuance of licenses for off-track wagering sites, are responsible for the oversight and regulation of account wagering which includes telephone and internet wagering in New Jersey. This year, the following individuals served as Commissioners: John J. Tucker, Chair, James G. Aaron, Anthony T. Abbatiello, Anthony R. Caputo, Noel Love Gross, Francis X. Keegan, Jr., Edward R. McGlynn, Daniel A. Monaco, and Joseph C. Spicuzzo.

The NJRC employs staff to effect policy, including an Executive Director who is responsible for overseeing the day-to-day operations of the Commission in accordance with accepted business and financial practices. Francesco Zanzuccki serves as the Executive Director.

NJRC has a staff of 62 full-time employees who conduct the daily functions of regulating horse racing. It also maintains a pool of 11 part-time workers to supplement staff as needed. Activities are divided and budgeted into four functional areas:

Administrative/Financial		\$2,131,026
Racing Operations Licensing Veterinarians Chemical Testing Officials	\$ 731,395 \$ 959,522 \$4,073,422 \$ 965,555	\$6,729,894
Pari-Mutuels		\$ 469,601
Investigations		<u>\$ 475,949</u>
Total Operating Budget		\$9,806,470

### Administrative/Financial

Much of the general administrative functions are performed by the Department of Law & Public Safety's Consolidated Administrative and Support Services unit specifically organized to streamline the personnel, budget and logistics functions of several State agencies.

Commission personnel perform administrative functions specific to racing matters including rule and regulation composition, staffing and scheduling, communications with and oversight of industry-related organizations, adjudication support, and report writing. Commission staff maintains a horse racing financial system that records and calculates all receipts and payments of funds from pari-mutuel wagering. In addition, it monitors the finances of certain industry organizations as required or requested.

### **Racing Operations**

All matters related to the regulation of the actual "running of the races" are the responsibility of the employees in this functional area.

Each individual and entity associated with horse racing must be licensed by Commission personnel. All participants must also be fingerprinted. A state-of- the-art computer system networks the Trenton office with all satellite racetrack locations. The Commission has a very successful mail-out program and participates in the Association of Racing Commissioners International multi-jurisdictional licensing program for owners, and is a member of the National Racing Compact.

The Commission employs racing officials who are present at each racetrack to monitor the running of every race in New Jersey. They issue penalties for rule infractions and rule on matters affecting the integrity of racing, including licensing concerns.

Veterinarians are also present at every live race meet to ensure the safety of the animals and to verify that each horse is fit to race.

Race horse samples are tested for the presence of illegal drugs after each race, and on occasion, before a race and in out-of-competition settings. These randomly selected samples undergo a complete chemical analysis at a State Police Forensic Laboratory at the Meadowlands Racetrack.

### Pari-Mutuels

Every wager made on every live and simulcast race is recorded and checked for accuracy and compliance with Commission rules and regulations. Commission staff calculate financial information from these wagers for proper distribution of funds. Racing Commission staff oversee all aspects of pari-mutuel operations to ensure they are conducted with integrity.

### Investigations

The investigative staff is responsible for monitoring activities at all New Jersey racetracks, off-track wagering facilities, participating casinos, and off-track stabling facilities.

An in-house investigative unit provides the Commission with the ability to oversee the integrity of racing by conducting investigations into alleged rule violations, performing inspections to determine compliance with regulations, monitoring activity on racetracks and off-track stabling facilities, providing testimony at administrative hearings and much more.

## HIGHLIGHTS AND 2009 KEY ISSUES

The Commission continues to be very active in the oversight and expansion of the Racing Industry.

The Commission continues to be very active in the oversight and expansion of the Racing Industry. In September 2009, approval was granted for New Jersey to construct its fourth OTW facility. The New Jersey Sports and Exposition Authority was granted the approval to move forward with what will be the first "new construction" OTW facility, as the current facilities had all been renovation projects. The new site will be located in Bayonne, New Jersey. Pursuant to law, the Commission conducted a public hearing in the municipality where the OTW will be situated. The Commission then rendered a decision for the project which approval, as required by law, was reviewed and approved by the Attorney General. The facility is scheduled to open in Spring 2011.

The state of the art Quantum Data Center East, operated by Scientific Games Racing, Inc. now processes all wagers made at New Jersey Racetracks, Casino Race Books in Atlantic City, as well as the three operational OTW facilities located in Vineland, Woodbridge and Toms River. In addition, the Quantum Data Center East is a regional hub servicing pari-mutuel wagering from outof state locations and is proving to be a cost effective way of doing business. The Racing Commission maintains a staff at this hub during all hours when wagers are placed and ensures that such activities are conducted properly.

Racing Commission staff monitors all aspects of pari-mutuel wagering to ensure compliance with rules and regulations governing betting. On-site supervisors of mutuels check for accuracy of system configuration relative to wagering options, proper transmission of wagers and television signals, and accuracy of pay-outs.

Recording and reporting of all wagers occurs at the Quantum Data Center East and are reviewed by Commission staff. These reports are subsequently forwarded to the Commission audit section for further compilation to effectuate the distribution of funds from wagers pursuant to law.

The Commission promulgates rules and regulations to support and enforce its regulatory functions.

During 2009, the following rules were either proposed or adopted:

#### N.J.A.C. 13:71-17.1, STARTING GATE

The proposed amendment to N.J.A.C. 13:71-17.1, Starting Gate, will implement a "fair start pole," which will be erected approximately 200 feet before the start. The fair start pole shall be yellow and protrude at least two feet above the inner rail. The fair start pole would be used to disqualify a horse from the parimutuel wagering pools if the horse has not reached the fair start pole when the starting gate reaches the starting point. The proposed rule provides an opportunity for bettors to receive a refund of their wagers if a horse they wagered on did not receive a fair start and was disqualified.

#### N.J.A.C. 13:71-21.2, DASHES

The proposed amendment to N.J.A.C. 13:71-21.2, Dashes, amends the formula used in the distribution of purses in overnight races. The proposed distribution method contains additional language which distributes the money beyond the top five (5) finishers. The formula in the current rule distributes the money to the top five (5) finishers in the following manner, 50 percent, 25 percent, 12 percent, 8 percent and percent to first through fifth, respectively. The proposed distribution method provides for a portion of the money going to all finishers, up to a ten (10) horse field.

### N.J.A.C. 13:71-27.56, THE PICK (N)

The proposed amendment to N.J.A.C. 13:71-27.56, Pick (N), adds a method of distribution in event of a carry-over and a special event progressive jackpot. The method of distribution in the proposed amendment retained the same major 75 percent payout and 25 percent minor payout with the following changes to the 25 percent minor payout distribution. The 25 percent minor payout is to be distributed 15 percent to the winning patrons who selected the first-place finisher in the greatest number of Pick (N) races, in the event no one had selected the first-place finisher in each of the Pick (N) races, and the remaining 10 percent carrying over to the progressive jackpot. The 75 percent major payout is to remain as a full distribution to the carry-over.

#### N.J.A.C. 13:71-4.1, BREAKING

The proposed amendment to N.J.A.C. 13:71-4.1, Breaking, clarifies terms and definitions within the breaking rule, including "extended break" or "extended run" and "lapped on breaks."

### N.J.A.C. 13:70-6.53, ELIGIBILITY

The adopted rule N.J.A.C. 13:70-6.53, Eligibility, changes the deadline to register mares for state bred purposes from September 1 to November.

N.J.A.C. 13:70-14A.17 and 13:71-23.16, ANABOLIC STEROIDS The adopted rules N.J.A.C. 13:70-14A.17 and 13:71-23.16, Anabolic Steroids, permits use of certain steroids while banning use of most steroids.

#### NEW JERSEY EQUINE TESTING LABORATORY

NJRC's Equine Drug Testing Program is administered at the New Jersey State Police Forensic Science Laboratory located at the Meadowlands racetrack. A staff of 14 chemists use modern testing equipment and methods to detect the presence of illegal substances in horses. In 2009, 36,516 blood/urine samples were tested resulting in 46 violations of the Commission's medication rules.

Total Samples Tested	36,516
Positives by Type	
Clenbuterol	2
Flunixin	17
Guaifenesin	1
Ketoprofen	1
Lasix	18
Phenylbutazone	6
Promazine-Sulfoxide	1
Total Positives	46

The Commission also randomly tests jockeys and drivers for the presence of illegal drugs. It also tests for alcohol abuse by race participants and officials. In 2009, 6 positives were detected from 795 samples tested.

#### NEW JERSEY HORSE RACING INJURY COMPENSATION RACING BOARD

The Commission encouraged the creation of this Board that provides low cost group workers' compensation insurance for the horse racing industry. The Board consists of representatives of the public and private sector including members of horse race organizations, insurance providers, state insurance departments, and the NJRC. The program covers employees of the Board, namely drivers, jockeys and exercise riders with 2009 premiums established at \$1,413,449.

#### NEW JERSEY RACETRACKS

#### **Atlantic City Race Course**

4501 Black Horse Pike Mays Landing, New Jersey 08830 609-641-2190

Atlantic City Race Course is owned and operated by Greenwood ACRA, Inc.

#### Freehold Raceway

130 Park Avenue Freehold, New Jersey 07728 732-462-3800 www.freeholdraceway.com

Freehold Raceway is owned and operated by Pennwood Racing Inc. Pennwood Racing, Inc. is a company, 50% owned by Greenwood Limited Jersey, Inc. and 50% owned by Penn National GSFR, Inc.

#### **Meadowlands Racetrack**

50 State Route 120 East Rutherford, New Jersey 07073 201-935-8500 www.thebigm.com

### **Monmouth Park Racetrack**

175 Oceanport Avenue Oceanport, New Jersey 07757 732-222-5100 www.monmouthpark.com

Meadowlands Racetrack and Monmouth Park Racetrack are owned and operated by the New Jersey Sports and Exposition Authority.

## NEW JERSEY OFF-TRACK WAGERING FACILITIES

#### **Favorites at Toms River**

1071 Highway 37 West Toms River, New Jersey 08755 732-240-1210

Favorites at Toms River is a property owned by Freehold Raceway doing business as Freehold Raceway Off-track, LLC.

#### **Favorites at Vineland**

1332 South Delsea Drive Vineland, New Jersey 08361 856-696-5290

Favorites at Vineland is a property owned by Greenwood Racing doing business as ACRA Turf Club, LLC.

#### **Favorites at Woodbridge**

3 Lafayette Road Fords, New Jersey 07095

Favorites at Woodbridge is a property owned by the New Jersey Sports and Exposition Authority.

#### NEW JERSEY ACCOUNT WAGERING

New Jersey Account Wagering Meadowlands Racetrack 50 State Route 120 East Rutherford, New Jersey 07073 800-498-9557 and/or 201-460-4141 www.4njbets.com

New Jersey Account wagering is operated pursuant to law by the New Jersey Sports and Exposition Authority.

### NEW JERSEY CASINOS APPROVED FOR CASINO SIMULCASTING

#### Bally's Park Place Hotel/Casino and Resort

Park Place and the Boardwalk Atlantic City, New Jersey 08401 609-340-2000 www.ballysac.com Owned by: Bally's Park Place, Inc.

### **Caesars Atlantic City Hotel/Casino**

2100 Pacific Avenue Atlantic City, New Jersey 08401 609-348-4411 <u>www.caesarsac.com</u> Owned by: Boardwalk Regency Corporation

## Showboat Hotel/Casino

801 Boardwalk Atlantic City, New Jersey 08401 609-343-4000 <u>www.showboatac.com</u> Owned by: Showboat Atlantic City Operating Company, LLC

# Trump Taj Mahal Casino Resort

1000 Boardwalk at Virginia Avenue Atlantic City, New Jersey 08401 609-755-4424 <u>www.trumptaj.com</u> Owned by: Trump Taj Mahal Associates, LLC

#### **Borgata Hotel Casino and Spa**

One Borgata Way Atlantic City, New Jersey 08401 1-866-MY BORGATA (692-6742) <u>www.theborgata.com</u> Owned by: Marina District Development Company, LLC

### Harrah's Casino Hotel

777 Harrah's Boulevard Atlantic City, New Jersey 08401 800-645-6774 and/or 609-441-5165 <u>www.harrahsresort.com</u> Owned by: Harrah's Atlantic City Operating Company

### **Tropicana Casino Resort**

2831 Boardwalk Atlantic City, New Jersey 08401 609-340-4000 www.tropicana.net Owned by: Adamar of New Jersey

### THOROUGHBRED ORGANIZATIONS

*Thoroughbred Horsemen's Association of New Jersey*, a not-for-profit corporation which advocates thoroughbred racing in the State. It provides general administrative services to its members including a group health benefits program.

*Thoroughbred Breeders Association of New Jersey* is an organization devoted to promoting and enhancing the breeding of New Jersey thoroughbreds. The Racing Commission administers the Breeders Award Program that provides monetary incentives to owners and breeders by offering purse enhancements for races for New Jersey breds.

# STANDARDBRED ORGANIZATIONS

*Standardbred Breeders and Owners Association of New Jersey* is a not-for-profit organization dedicated to advancing the cause of standardbred racing in the State. It provides general administrative services to its members including a group health benefits program.

*New Jersey Sires Stakes*, an agency within the State Department of Agriculture, promotes the owning and breeding of New Jersey standardbreds. Nearly \$11 million in purse money is devoted to Sires Stake races restricted to horses sired by stallions resident in New Jersey. The program is funded by distributions from pari-mutuel handle at harness tracks and from nominating and sustaining payments by horse owners.

#### NEW JERSEY 2009 HARNESS RACING DATES

Freehold Raceway

January 1 through June 6

<ul> <li>Dark: Sundays and Mondays during January, February, March (Except: January 19 and February 16) January 20, February 17, March 31 Tuesdays, March 10, 17, 24* Sundays, Mondays, Tuesdays during April Sundays through Wednesdays during May and June (Except: Wed., May 6, 13, 20* and May 25)</li> </ul>	99 Dates
August 12*** through December 31	
Dark: Sundays, Mondays and Tuesdays**** (Except: Monday, September 7) (Except: Monday, October 12 and Tuesday, December 29) November 26 December 23, 24, 25	79 Dates
Meadowlands Racetrack	
January 1 through August 22 December 18, 19, 26**	
<ul> <li>Dark: Mondays and Tuesdays during January through March (Except: February 16)</li> <li>Sundays through Tuesdays during April through August (Except: April 5, May 10, May 25, June 21)</li> <li>Wednesdays, May 6, 20 and June 17</li> <li>Friday, August 14**</li> </ul>	151 Dates
Total Harness Dates:	329 Dates

\*Amended: Eliminated 3/10,17,24; added 5/6,13,20 \*\*Amended: Eliminated 8/14; 5/6,20, 6/17; added 8/22; 12/18,19,26 \*\*\*Amended: Eliminated 8/1,5,6,7,8,11,18,25/09 \*\*\*\*Amended: Eliminated 9/1,9,15,22,29; 10/14/09 Amended: Eliminated 12/18, 19, 26

# NEW JERSEY 2009 THOROUGHBRED RACING DATES

# Atlantic City Race Course

April 16, April 17, April 23, April 2 (*Request authorization to run an ac upon receipt of sufficient purse su available sources.)	lditional 14 days contingent	6 Dates
Monmouth Park		
May 9, 10, 16, 17, 22, 23, 24, 25, 29 June 3 through September 27	9, 30, 31	
Dark: Mondays and Tuesdays durin Mondays, Tuesdays and We (Except: September 2 and S	dnesdays during September	94 Dates
Meadowlands Racetrack		
October 1 through December 5		47 Dates
Dark: Sundays and Wednesdays November 26		
	Total Thoroughbred Dates:	147 Dates
	Total Programs: (Thoroughbred and Harness)	476 Dates

					NEW JEKSE	EY LIVE AND SIMU	LCASTING MEETS	5					
					(	GROSS HANDLE S	UMMARY						
						<u>2009</u>							
Thru 12/31/09													
NJ - TRACK	R A C I N ( PERIOD	G DAYS	GROSS HANDLE	OUT-OF-STATE GENERATED	N J HANDLE	ON-TRACK LIVE	TO N J TRACKS	ТО А С	то <i>асні</i>	TO FRA	TO MDLS	то <i>М Р</i>	ON-TRACK ATTENDANCE
NJ - TRACK	FERIOD	DATS	HANDLE	GENERATED	HANDLE	LIVE	N J TRACKS	AC	ACHI	FRA	WDL3	M F	ATTENDANCE
T-BRED TRACK													
ACRA	upr 16, 17, 23, 24 and May	6	3,038,850	2,058,826	980,024	771,243	208,782	0	32,434	0	106,288	70,060	25,673
MDLS	10/01 thru 12/05	47	58,801,204	50,782,349	8,018,855	6,550,773	1,468,082	117,742	0	359,338	0	991,002	106,933
MP	5/09 thru 10/27	93	280,739,092	233,452,296	47,286,796	38,072,743	9,214,053	736,206	306,290	1,450,342	6,721,215	0	650,612
SUB-TOTAL (T)		146	\$342,579,145	\$286,293,471	\$56,285,675	\$45,394,758	\$10,890,917	\$853,948	\$338,724	\$1,809,680	\$6,827,503	\$1,061,062	783,218
HARNESS TRACK													
ACHI	1/01 thru 6/06	96	39,922,411	30,257,618	9,664,794	6,540,938	3,123,855	92,556	0	0	2,492,473	538,827	113,971
FRA	8/01 thru 12/31	78	29,066,789	21,725,304	7,341,485	4,944,589	2,396,895	81,992	0	0	1,895,788	419,116	87,264
MDLS	1/01 thru 8/21	147	329,698,285	277,037,931	52,660,354	45,823,443	6,836,912	486,326	3,550,521	1,070,173	0	1,729,892	427,334
SUB-TOTAL (H)		321	\$398,687,485	\$329,020,853	\$69,666,633	\$57,308,970	\$12,357,662	\$660,873	\$3,550,521	\$1,070,173	\$4,388,261	\$2,687,834	628,569
TOTAL LIVE-2009		467	\$741,266,631	\$615,314,323	\$125,952,307	\$102,703,728	\$23,248,580	\$1,514,822	\$3,889,246	\$2,879,853	\$11,215,764	\$3,748,897	1,411,787
OUT-OF-	-STATE SIGNAL RECEIVED	)											
ACHI (H) L	1/1 thru 6/09	3,385	29,253,359	0	29,253,359								
			, ,										
ACRA (T) D	1/1 thru 4/25	5,258	13,704,718	0	13,704,718								
ACRA (T) L	upr 16, 17, 23, 24 and May	1,075	3,517,068	0	3,517,068								
ACRA TOTA	AL	6,333	17,221,786	0	17,221,786								
FRA (H)	5/28 thru 7/31	1,464	6,831,728	0	6,831,728								
FRA (H)L	8/01 thru 12/31	3,581	21,980,986	0	21,980,986								

# NEW JERSEY LIVE AND SIMULCASTING MEETS

L	= Generated during	the period of Live	Racing			FIG	GURES THRU:	12/31/09				
TOTAL 2009		29,887	\$1,122,390,141	\$615,314,323	\$507,075,818	\$102,703,728	\$23,248,580	\$1,514,822	\$3,889,246	\$2,879,853	\$11,215,764	\$3,748,897
TOTAL SIGNAL REC'D		29,420	\$381,123,510	\$0	\$381,123,510	\$0	\$0	\$0	\$0	\$0	\$0	\$0
MP TOTAL		7,175	88,734,805	0	88,734,805							
MP (T)L	5/29 thru 9/05	3,196	46,688,070	0	46,688,070							
MP (T)	1/01 thru 5/28	3,979	42,046,735	0	42,046,735							
MDL TOTAL		12,846	217,100,847	0	217,100,847							
TOTAL (T)		2,118	53,474,724		53,474,724							

0

1,411,787

28,812,714

154,870,166

8,755,957

163,626,123

18,610,406

34,864,318

0

0

0

0

0

0

FRA TOTAL

TOTAL (H)

1/01 thru 8/21

12/12 thru 12/31

8/13 thru 9/23

10/01 thru 12/05

MDLS (H)L

MDLS (H)

MDLS (T)

MDLS (T)L

28,812,714

154,870,166

8,755,957

163,626,123

18,610,406

34,864,318

5,045

5,005

359

5,364

755

1,363

### NEW JERSEY RACING COMMISSION SUMMARY OF HANDLE GENERATED IN NEW JERSEY Figures through 12/31/2009 & 12/31/2008

	2009	2008		2009				2008				RCENT CH	ANGE	NJ - TRACK		
	RACE	RACE	NJ-TRACK	IN-STATE	OUT-OF-STATE	TRACK	NJ-TRACK	IN-STATE	OUT-OF-STATE	TRACK	NJ-TRACK	IN-STATE	OUT-OF-STATE	ATTEN	DANCE	PERCENT
NJ TRACK WAGERING	DAYS	DAYS	LIVE	signal received	signal received	TOTAL	LIVE	signal received	signal received	TOTAL	LIVE	signal received	signal received	2009	2008	CHANGE
<u>REGULAR MEET:</u>																
ATLANTIC CITY HARNESS, INC.	96	101	\$6,540,938	\$3,889,246	\$29,253,359	\$39,683,543	\$9,282,316	\$4,283,096	\$36,420,162	\$49,985,574				113,971	121,255	
AVERAGE DAILY			68,135	n/a	193,731		91,904	n/a	241,193		-25.86%	n/a	-19.68%	1,187	1,201	-1.11%
A. C. RACING ASSOC.	6	6	771,243	1,514,822	17,221,786	19,507,851	807,932	1,588,703	18,650,775	21,047,410				25,673	25,485	
AVERAGE DAILY			128,541	n/a	70,872		134,655	n/a	76,752		n/a	n/a	-7.66%	4,279	4,248	0.74%
FREEHOLD RACEWAY	78	90	4,944,589	2,879,853	28,812,714	36,637,156	7,965,533	4,450,344	42,196,542	54,612,419				87,264	101,316	
AVERAGE DAILY			63,392	n/a	313,182		88,506	n/a	458,658		-28.38%	n/a	-31.72%	1,119	1,126	-0.62%
MEADOWLANDS (H)	147	149	45,823,443	8,324,678	163,626,123	217,774,244	56,796,638	9,195,620	189,046,438	255,038,696				427,334	472,109	
AVERAGE DAILY			311,724	n/a	673,359		381,185	n/a	777,969		-18.22%	n/a	-13.45%	2,907	3,169	-8.25%
MEADOWLANDS (T)	47	41	6,550,773	2,603,937	53,474,724	62,629,434	6,683,206	5,156,981	65,529,632	77,369,819				106,933	103,564	
AVERAGE DAILY			n/a	n/a	1,909,812		n/a	n/a	2,520,370		n/a	n/a	-24.22%	n/a	n/a	n/a
MONMOUTH PARK	93	100	38,072,743	3,774,409	88,734,805	130,581,957	42,516,559	4,687,624	104,402,121	151,606,304				650,612	676,046	
AVERAGE DAILY			409,384	n/a	365,164		425,166	n/a	429,638		n/a	n/a	-15.01%	6,996	6,760	3.48%
TOTAL NJ TRACKS	467	487	\$102,703,729	\$22,986,945	\$381,123,511	\$506,814,185	\$124,052,184	\$29,362,368	\$456,245,670	609,660,222	-17.21%	-21.71%	-16.47%	1,411,787	1,499,775	-5.87%

#### **NON-TRACK WAGERS:**

NO. 01	F DAYS		2009			2008		PER	CENT CHANGE					
2009	2008	IN-STATE	OUT-OF-STATE	TOTAL	IN-STATE	OUT-OF-STATE	TOTAL	IN-STATE	OUT-OF-STATE	TOTAL				
		signal received	signal received		signal received	signal received	-	signal received	signal received					
365	247	6,114,701	34,779,734	40,894,435	5,021,534	24,690,618	29,712,152			n/a				
4		n/a	143,126	n/a	n/a	115,918	n/a	n/a	n/a	n/a				
265	266	11 499 010	70 976 224	01 265 144	12 608 461	92 142 401	05 840 862			1670/				
303	500							n/a	-15 79%					
1		<i>n/u</i>	520,707	11/11	<i>n/u</i>	570,540	11/4	11/4	-13.7770	11/4				
365	366	983,805	13,994,765	14,978,570	998,624	14,235,406	15,234,030			-1.68%				
		n/a	57,592	n/a	n/a	66,833	n/a	n/a	-13.83%	n/a				
	1										_			
365	366	11,988,249	71,290,229	83,278,478	11,530,110	67,560,625	79,090,735			5.29%				
	ļ	n/a	293,375	n/a	n/a	317,186	n/a	n/a	-7.51%	n/a				
365	366	1,815,632	7,383,893	9,199,525	2,008,452	7,977,535	9,985,987			-7.88%				
<u> </u>		n/a	30,386	n/a	n/a	37,453	n/a	n/a	-18.87%	n/a				
		622 201 207	¢207 224 955	\$220 716 152	622 257 249	\$107 (0( (5)	enn 062 022		İ.					
<u>ــــــــــــــــــــــــــــــــــــ</u>	i	\$32,391,297	\$207,524,655	\$239,710,152	\$32,257,240	\$197,000,052	\$229,803,833				-			
365	366	7,624,085	77,251,944	84,876,029	8,755,192	85,739,639	94,494,831			-10.18%				
	İ	n/a	317,909	n/a	n/a	402,534	n/a	n/a	-21.02%	n/a				
	i						 		1					
		\$40,015,382	\$284,576,799	\$324,592,181	\$41,012,440	\$283,346,291	\$324,358,664							
			200	<i>)9</i>			20	08		PE	RCENT CHA	NGE	NJ - T.	RACK
		NJ-TRACK	IN-STATE	OUT-OF-STATE	TRACK	NJ-TRACK	IN-STATE	OUT-OF-STATE	TRACK	NJ-TRACK	IN-STATE	OUT-OF-STATE	ATTEN	DANCE
		LIVE	signal received	signal received	TOTAL	LIVE	signal received	signal received	TOTAL	LIVE	signal received	signal received	2009	2008
RING		\$102,703,729	\$63,002,327	\$665,700,310	\$831,406,366	\$124,052,184	\$70,374,808	\$739,591,961	\$934,018,886	-17.21%	-10.48%	-9.99%	1,411,787	1,499,7
	NO. OJ           2009         365           365         365           365         365           365         365	NO. OF DAYS           2009         2008           365         247           365         366           365         366           365         366           365         366           365         366           365         366           365         366	NO. OF DAYS           2009         2008         IN-STATE           365         247         6,114,701           365         366         11,488,910           365         366         983,805           365         366         983,805           365         366         11,988,249           365         366         1,815,632           365         366         1,815,632           365         366         7,624,085           365         366         7,624,085           1/a         \$40,015,382           NJ-TRACK           LIVE	NO. OF DAYS         2009           2009         2008         IN-STATE         OUT-OF-STATE           365         247         6,114,701         34,779,734           365         247         6,114,701         34,779,734           1         1/a         143,126           365         366         11,488,910         79,876,234           1         n/a         328,709           365         366         983,805         13,994,765           365         366         11,988,249         71,290,229           365         366         1,815,632         7,383,893           365         366         1,815,632         7,383,893           365         366         7,624,085         77,251,944           365         366         7,624,085         77,251,944           365         366         7,624,085         77,251,944           1/a         317,909         201         201           NJ-TRACK         IN-STATE         signal received	NO. OF DAYS         2009           2009         2008         IN-STATE         OUT-OF-STATE         T O T A L           365         247         6,114,701         34,779,734         40,894,435           365         247         6,114,701         34,779,734         40,894,435           365         366         11,488,910         79,876,234         91,365,144           365         366         11,488,910         79,876,234         91,365,144           365         366         983,805         13,994,765         14,978,570           365         366         11,988,249         71,290,229         83,278,478           365         366         1,815,632         7,383,893         9,199,525           365         366         1,815,632         7,383,893         9,199,525           365         366         7,624,085         77,251,944         84,876,029           365         366         7,624,085         77,251,944         84,876,029           365         366         7,624,085         77,251,944         84,876,029           365         366         7,624,085         77,251,944         84,876,029           365         366         7,624,085         77,251,944 <td>NO. OF DAYS         2009           2009         2008         IN-STATE         OUT-OF-STATE         T O T A L         IN-STATE           365         247         6,114,701         34,779,734         40,894,435         5,021,534           365         247         6,114,701         34,779,734         40,894,435         5,021,534           365         366         11,488,910         79,876,234         91,365,144         12,698,461           365         366         11,888,910         79,876,234         91,365,144         12,698,461           365         366         983,805         13,994,765         14,978,570         998,624           365         366         11,988,249         71,290,229         83,278,478         11,530,110           365         366         1,815,632         7,383,893         9,199,525         2,008,452           365         366         1,815,632         7,383,893         9,199,525         2,008,452           365         366         7,624,085         77,251,944         84,876,029         8,755,192           365         366         7,624,085         77,251,944         84,876,029         8,755,192           365         366         7,624,085         77,2</td> <td>NO. OF DAYS         2009         2008         IN-STATE         OUT-OF-STATE         T O T A L         IN-STATE         OUT-OF-STATE           365         247         6,114,701         34,779,734         40,894,435         5,021,534         24,690,618           365         247         6,114,701         34,779,734         40,894,435         5,021,534         24,690,618           365         366         11,488,910         79,876,234         91,365,144         12,698,461         83,142,401           365         366         11,488,910         79,876,234         91,365,144         12,698,461         83,142,401           365         366         983,805         13,994,765         14,978,570         998,624         14,235,406           66,833         365         366         11,988,249         71,290,229         83,278,478         11,530,110         67,560,625           n/a         293,375         n/a         n/a         317,186           365         366         1,815,632         7,383,893         9,199,525         2,008,452         7,977,535           a         532,391,297         \$207,324,855         \$239,716,152         \$32,257,248         \$197,606,652           365         366         7,624,085</td> <td>NO. OF DAYS         2009         2008         IN-STATE         OUT-OF-STATE         T O T A L         IN-STATE         OUT-OF-STATE         T O T A L           365         247         6,114,701         34,779,734         40,894,435         5,021,534         24,690,618         29,712,152           365         247         6,114,701         34,779,734         40,894,435         5,021,534         24,690,618         29,712,152           365         366         11,488,910         79,876,234         91,365,144         12,698,461         83,142,401         95,840,862           365         366         11,488,910         79,876,234         91,365,144         12,698,461         83,142,401         95,840,862           365         366         11,488,910         79,876,234         91,365,144         12,698,461         83,142,401         95,840,862           365         366         11,988,249         71,220,229         83,278,478         11,530,110         67,550,625         79,090,735           365         366         1,815,632         7,383,893         9,199,525         2,008,452         7,977,535         9,985,987           365         366         1,815,632         7,383,893         9,199,525         2,008,452         7,977,535</td> <td>NO. OF DAYS         2009         2008         IN-STATE         OUT-OF-STATE         T O T A L         IN-STATE         Signal received         Signal</td> <td><math display="block"> \begin{array}{c c c c c c c c c c c c c c c c c c c </math></td> <td><math display="block"> \begin{array}{ c c c c c c c c c c c c c c c c c c c</math></td> <td><math display="block"> \begin{array}{ c c c c c c c c c c c c c c c c c c c</math></td> <td><math display="block"> \begin{array}{ c c c c c c c c c c c c c c c c c c c</math></td> <td><math display="block"> \begin{array}{ c c c c c c c c c c c c c c c c c c c</math></td>	NO. OF DAYS         2009           2009         2008         IN-STATE         OUT-OF-STATE         T O T A L         IN-STATE           365         247         6,114,701         34,779,734         40,894,435         5,021,534           365         247         6,114,701         34,779,734         40,894,435         5,021,534           365         366         11,488,910         79,876,234         91,365,144         12,698,461           365         366         11,888,910         79,876,234         91,365,144         12,698,461           365         366         983,805         13,994,765         14,978,570         998,624           365         366         11,988,249         71,290,229         83,278,478         11,530,110           365         366         1,815,632         7,383,893         9,199,525         2,008,452           365         366         1,815,632         7,383,893         9,199,525         2,008,452           365         366         7,624,085         77,251,944         84,876,029         8,755,192           365         366         7,624,085         77,251,944         84,876,029         8,755,192           365         366         7,624,085         77,2	NO. OF DAYS         2009         2008         IN-STATE         OUT-OF-STATE         T O T A L         IN-STATE         OUT-OF-STATE           365         247         6,114,701         34,779,734         40,894,435         5,021,534         24,690,618           365         247         6,114,701         34,779,734         40,894,435         5,021,534         24,690,618           365         366         11,488,910         79,876,234         91,365,144         12,698,461         83,142,401           365         366         11,488,910         79,876,234         91,365,144         12,698,461         83,142,401           365         366         983,805         13,994,765         14,978,570         998,624         14,235,406           66,833         365         366         11,988,249         71,290,229         83,278,478         11,530,110         67,560,625           n/a         293,375         n/a         n/a         317,186           365         366         1,815,632         7,383,893         9,199,525         2,008,452         7,977,535           a         532,391,297         \$207,324,855         \$239,716,152         \$32,257,248         \$197,606,652           365         366         7,624,085	NO. OF DAYS         2009         2008         IN-STATE         OUT-OF-STATE         T O T A L         IN-STATE         OUT-OF-STATE         T O T A L           365         247         6,114,701         34,779,734         40,894,435         5,021,534         24,690,618         29,712,152           365         247         6,114,701         34,779,734         40,894,435         5,021,534         24,690,618         29,712,152           365         366         11,488,910         79,876,234         91,365,144         12,698,461         83,142,401         95,840,862           365         366         11,488,910         79,876,234         91,365,144         12,698,461         83,142,401         95,840,862           365         366         11,488,910         79,876,234         91,365,144         12,698,461         83,142,401         95,840,862           365         366         11,988,249         71,220,229         83,278,478         11,530,110         67,550,625         79,090,735           365         366         1,815,632         7,383,893         9,199,525         2,008,452         7,977,535         9,985,987           365         366         1,815,632         7,383,893         9,199,525         2,008,452         7,977,535	NO. OF DAYS         2009         2008         IN-STATE         OUT-OF-STATE         T O T A L         IN-STATE         Signal received         Signal	$ \begin{array}{c c c c c c c c c c c c c c c c c c c $	$ \begin{array}{ c c c c c c c c c c c c c c c c c c c$	$ \begin{array}{ c c c c c c c c c c c c c c c c c c c$	$ \begin{array}{ c c c c c c c c c c c c c c c c c c c$	$ \begin{array}{ c c c c c c c c c c c c c c c c c c c$

# New Jersey Racing Commission

## 5-Year Comparison New Jersey Thoroughbred Tracks

ATLANTIC CITY RACING ASSOCIATION	2005- 4 DATES	2006- 4 DATES	2007- 4 DATES	2008- 6 DATES	2009- 6 DATES
Total Mutuel Handle	\$412,528	\$692,856	\$731,283	\$807,932	\$980,024
Daily Average Mutuel Handle	\$103,132	\$173,214	\$182,821	\$134,655	\$163,337
Total Attendance	8,463	16,344	17,239	25,485	25,673
Daily Average Attendance	2,116	4,086	4,310	4,248	4,279
MONMOUTH PARK JOCKEY CLUB	2005- 90 DATES	2006- 87 DATES	2007- 79 DATES	2008-100 DATES	2009-93 DATES
Total Mutuel Handle	\$72,599,780	\$63,138,541	\$74,786,712	\$53,671,702	\$47,286,796
Daily Average Mutuel Handle	\$806,664	\$725,730	\$946,667	\$536,717	\$508,460
Total Attendance	797,262	712,782	755,916	676,046	650,612
Daily Average Attendance	8,858	8,193	9,569	6,760	6,996
NJ SPORTS & EXPOSITION AUTHORITY	2005- 27 DATES	2006- 33 DATES	2007- 41 DATES	2008-41 DATES	2009-47 DATES
Total Mutuel Handle	\$10,923,873	\$10,407,263	\$12,313,856	\$8,440,013	\$8,018,855
Daily Average Mutuel Handle	\$404,588	\$315,372	\$300,338	\$205,854	\$170,614
Total Attendance	109,582	115,460	131,275	103,564	106,933
Daily Average Attendance	4,059	3,499	3,202	2,526	2,275

# 5-Year Comparison New Jersey Harness Tracks

FREEHOLD RACING ASSOCIATION	2005- 96 DATES	2006- 95 DATES	2007- 92 DATES	2008-90 DATES	2009-78 DATES
Total Mutuel Handle	\$21,868,445	\$18,586,173	\$16,227,032	\$11,313,411	\$7,341,485
Daily Average Mutuel Handle	\$227,796	\$195,644	\$176,381	\$125,705	\$94,122
Total Attendance	131,884	126,948	119,641	101,316	87,264
Daily Average Attendance	1,374	1,336	1,300	1,126	1,119
ATLANTIC CITY HARNESS, INC.	2005- 95 DATES	2006- 97 DATES	2007- 98 DATES	2008-101 DATES	2009-96 DATES
Total Mutuel Handle	\$21,279,817	\$22,231,323	\$18,084,739	\$14,248,405	\$9,664,794
Daily Average Mutuel Handle	\$223,998	\$229,189	\$184,538	\$141,073	\$100,675
Total Attendance	136,329	134,973	132,001	121,255	113,971
Daily Average Attendance	1,435	1,391	1,347	1,201	1,187
NJ SPORTS & EXPOSITION AUTHORITY	2005- 157 DATES	2006- 157 DATES	2007- 147 DATES	2008-149 DATES	2009-147 DATES
Total Mutuel Handle	\$115,358,727	\$99,216,761	\$75,471,868	\$64,933,091	\$52,660,354
Daily Average Mutuel Handle	\$734,769	\$631,954	\$513,414	\$435,793	\$358,234
Total Attendance	675,270	644,859	549,127	472,109	427,334
Daily Average Attendance	4,301	4,107	3,736	3,169	2,907
TOTALS USED IN CHARTS===>					
NEW JERSEY TRACK HANDLE	\$242,443,170	\$214,272,917	\$197,615,490	\$153,414,554	\$125,952,308
ON TRACK ATTENDANCE	1,858,790	1,751,366	1,705,199	1,499,775	1,411,787

#### NEW JERSEY RACING COMMISSION SUMMARY OF OUT-OF-STATE SIGNAL RECEIVED BY TRACK 2009

		2009			
OUT-OF-STATE SIGNAL RECEIVED	ATLANTIC CITY RACING ASSOC.	FREEHOLD RACEWAY	MEADOWLANDS	MONMOUTH PARK T-BRED	T O T A L RECEIPTS
AQUEDUCT	\$1,092,711	4,997,906	13,908,061	6,213,445	26,212,123
ARAPAHOE		236			236
ARC DE Triomphe			2,491	309	2,800
ARLINGTON PARK	467,827	791,432	4,287,369	2,936,069	8,482,697
AT THE RACES		9,745			9,745
ATR IRISH RACING		8,450			8,450
AUSTRALIAN RACE			563,640	138,664	702,304
BALMORAL	159,568	950,919	3,877,288	238,487	5,226,262
BELMONT	1,260,128	3,780,655	13,540,395	11,527,615	30,108,793
BREEDERS CUP FUTURE	402	958	4,937	2,918	9,215
<b>BUELAH &amp; RIVERDOWN</b>	198,617	612,656	2,344,479	760,447	3,916,199
BUFFALO RACEWAY		125,817	225,487	30,976	382,280
CAL-EXPO	8,028		1,138,170	89,807	1,236,005
CALDER	410,013	981,045	3,888,081	2,461,987	7,741,126
CANTERBURY	2,522	13,371	26,892	66,359	109,144
CHARLES TOWN	297,581	797,313	4,569,219	1,413,834	7,077,947
CHESTER DOWNS	162,097	1,082,540	2,131,753	425,486	3,801,876
CHURCHILL	495,966	1,123,822	4,717,916	2,849,515	9,187,219
COLONIAL DOWNS	121,601	214,784	694,654	419,687	1,450,726
DELAWARE PK	535,280	758,962	3,836,323	2,026,289	7,156,854
DELMAR	148,929	582,009	2,510,051	1,354,029	4,595,018
DELTA DOWNS	152,605	410,653	2,583,714	609,651	3,756,623
DERBY FUTURE	2,840	6,448	21,149	20,865	51,302
DOVER DOWNS	140,149	899,894	2,260,738	262,934	3,563,715
DUBAI	7,769	14,904	71,604	34,590	128,867
DUQUIN	97 902	14,457 128 725	31,568	4,757	50,782
ELLIS PARK	86,892	128,735	819,173	520,649	1,555,449
EMERALD DOWNS	16,181	84,966 427 100	451,171	18,202	570,520
EVANGELINE	220,178	427,100	3,054,665	718,435	4,420,378
FAIRGROUND FAIRMOUNT	239,114	830,716 38,136	3,181,325 175,372	1,381,183 49,133	5,632,338 262,641
FAIRPLEX	28,287	82,213	294,271	189,539	594,310
FAIRFLEA FINGER LAKES	326,288	827,318	2,468,503	1,179,032	4,801,141
FLAMBORO	520,200	95,107	2,400,505	1,179,052	4,001,141 95,107
FORT ERIE RACETRACK	71,624	142,802	607,056	270,586	1,092,068
FRASIER DOWNS	/1,024	21,543	007,050	270,500	21,543
GEORGIAN DOWNS		9,200	174,465	20,392	204,057
GOLDEN GATE	259,156	807,711	3,635,347	1,343,753	6,045,967
GULFSTREAM	623,436	2,550,962	8,139,610	4,139,360	15,453,368
HARRINGTON	102,886	342,682	1,138,808	112,676	1,697,052
HASTINGS PARK RACE	102,000	26,217	1,100,000	112,070	26,217
HAWTHORNE	273,388	700,368	2,846,920	1,380,518	5,201,194
HAZEL PARK	18,250	33,119	136,458	4,306	192,133
HIALEAH	-,	43,775	150,719	60,979	255,473
HOLLYWOOD	367,946	1,274,612	5,425,272	2,126,769	9,194,599
HOOSIER PARK	121,067	772,842	1,873,607	648,071	3,415,587
INDIANA DOWNS	,	621,542	2,146,816	428,926	3,197,284
KEENELAND	338,678	954,208	2,964,696	1,779,438	6,037,020
KENTUCKY	6,052	6,175	34,155	17,126	63,508
LAUREL	403,834	994,831	3,583,208	1,705,946	6,687,819
LITTLE BROWN JUG	1,070	26,008	57,268	6,243	90,589
LONE STAR PARK	71,172	251,937	1,836,642	650,790	2,810,541
LOS ALAMITOS			400,624	12,593	413,217
LOUISIANA	179,296	412,375	2,344,730	1,154,962	4,091,363
	•				. , .

## **NEW JERSEY RACING COMMISSION** SUMMARY OF OUT-OF-STATE SIGNAL RECEIVED BY TRACK <u>99</u>

2	11	1
4	v	υ

		2007			
OUT-OF-STATE SIGNAL RECEIVED	ATLANTIC CITY RACING ASSOC.	FREEHOLD RACEWAY	MEADOWLANDS	MONMOUTH PARK T-BRED	T O T A L RECEIPTS
MAYWOOD	75,923	403,551	2,302,701	162,319	2,944,494
MEADOWS	248,106	895,683	2,418,678	422,811	3,985,278
MOHAWK	120,158	536,183	2,827,096	140,298	3,623,735
MONTAINEER	393,871	817,084	4,979,918	732,093	6,922,966
MONT'LLO RACEWAY	255,005	1,947,294	5,074,607	888,568	8,165,474
NORTHERN CALIF. FAIR		115,533	396,960	182,826	695,319
NORTHFIELD	339,442	1,160,492	5,105,808	347,658	6,953,400
NORTHLANDS		9,520			9,520
NORTHVILLE		66,471	239,961	21,543	327,975
OAKLAWN	165,004	515,559	2,463,117	965,152	4,108,832
OAK TREE @ SANTA	265,129	744,111	2,821,167	1,592,936	5,423,343
OCEAN DOWNS	5,084	50,785	112,421	6,584	174,874
PENN NATIONAL	394,787	686,515	4,693,765	1,322,024	7,097,091
PHILA PARK	1,137,150	2,395,788	7,074,371	3,865,857	14,473,166
PIMLICO	251,250	463,755	1,805,436	1,068,501	3,588,942
PINNICLE DOWNS	34,171	32,548	152,188	54,175	273,082
PLAINRIDGE		178,857	450,698	81,059	710,614
POCONO	89,811	778,106	1,851,556	210,821	2,930,294
POMPANO	39,527	238,108	810,359	84,094	1,172,088
PORTLAND MEADOWS	52,920	171,219	835,893	230,679	1,290,711
PRAIRE MEADOWS		54,742	393,811	147,018	595,571
PREMIER PICK 4-OAK	15,807				15,807
PRESQUE ISLE DOWNS	63,499	141,222	481,242	330,538	1,016,501
PRIX D'AMERIQUE			1,136		1,136
RACEWAY PARK		34,233			34,233
RED MILE		150,498	307,376	31,052	488,926
REMMINGTON	41,000	152,272	578,083	195,383	966,738
RETAMA PARK	37,618	222,192	1,516,359	269,177	2,045,346
RIVERDOWN	36,219	62,714	205,751	111,747	416,431
ROCKINGHAM	,	165,329	260,261	65,430	491,020
RUNNING ACRES		12,433	33,779	4,600	50,812
SAM HOUSTON	10,287	46,436	240,180	50,734	347,637
SANTA ANITA	354,425	1,720,715	6,774,737	2,020,176	10,870,053
SARATOGA	636,635	1,918,949	6,912,677	7,462,318	16,930,579
SCIOTO DOWNS	1,084	15,088	42,629	4,159	62,960
SOUTH AFRICAN RACE	,		50,108	16,643	66,751
SUFFOLK DOWNS	244,152	524,059	1,806,462	979,869	3,554,542
SUNLAND PARK	50,128	277,445	1,078,134	336,120	1,741,827
SWEDISH RACING	,	5,038	31,332	7,496	43,866
TAMPA BAY	647,850	2,163,912	6,979,883	3,182,162	12,973,807
THISTLEDOWN	240,105	582,029	2,175,606	823,041	3,820,781
TIMINIUM	10,725	15,459	53,449	35,706	115,339
TIOGA DOWNS	- ) -	97,149	268,002	63,495	428,646
TROPICAL	184,388	584,862	1,637,572	979,625	3,386,447
TURF PARADISE	200,731	635,193	2,643,868	875,972	4,355,764
TURFWAY	310,519	774,713	3,265,777	1,203,335	5,554,344
VERNON DOWNS		57,355	107,441	14,724	179,520
WESTERN FAIR RACEWAY	4,442	143,915	525,739	93,867	767,963
WINDSOR	13,051	139,967	390,693	28,934	572,645
WOODBINE	539,258	1,600,702	7,734,173	2,560,633	12,434,766
YAVAPAI	,200	45,740	.,	_,200,000	45,740
YONKERS	262,933	2,757,493	8,956,770	635,005	12,612,201
ZIA PARK	30,068	70,884	54,261	17,522	172,735
Total 2009	\$17,221,690	\$58,066,076	\$217,100,851	\$88,734,806	381,123,423

#### NEW JERSEY LIVE AND SIMULCASTING MEETS COMMISSION DISTRIBUTION SUMMARY

NJ-TRACKS	RACE DAY	NJ-GROSS HANDLE	<i>POSITIVE</i> BREAKAGE	TRACK SETTLEMENT	PAYOUT	TOTAL COMMISSION	TRACK SHARE	PURSE SHARE	STATE SETTLE	CHARITY	SIRE STAKES (HARNESS)	BREED/DEVLP (HARNESS)	BREED/STALL (HARNESS)	BREED/DEVLP (T-BRED)	T. B. A. (T-BRED)	BACKSTRETCH BENEVOLENCE	S.B.O.A. BENEFIT	HEADTAX	WORKERS COMP
T-BRED																			
A C R A	6	980,025	5,422	23,328	760,528	190,747	108,078	68,874	0	4,334	0	0	0	490	8,956	0	0	0	28,340
M D L S	47	8,018,855	44,054	159,834	6,279,492	1,538,048	1,078,878	427,144	0	6,097	0	0	0	4,009	21,240	680	0	0	460,465
M P	93	47,286,796	300,192	1,823,850	36,043,464	9,156,879	6,544,935	2,443,108	0	28,690	0	0	0	23,643	112,348	4,155	0	0	757,640
SUB-TOTAL (T)	146	\$56,285,676	\$349,669	\$2,007,012	\$43,083,484	\$10,885,673	\$7,731,890	\$2,939,127	\$0	\$39,120	\$0	\$0	\$0	\$28,143	\$142,543	\$4,835	\$0	\$0	\$1,246,445
HARNESS																			
ACHI	96	\$9,664,794	\$52,318	\$0	\$7,763,910	\$2,034,206	\$960,213	\$986,291	\$0	\$4,859	\$62,868	\$3,334	\$5,557	\$0	\$0	\$869	\$10,214	\$0	0
FRA	78	7,341,485	41,371	(28,850)	5,786,878	1,543,973	728,728	748,561	0	2,976	47,752	2,533	4,221	0	0	658	7,737	0	0
MDLS	147	52,660,354	250,389	0	40,424,588	10,401,151	6,626,453	3,378,608	0	22,154	267,682	15,798	28,963	0	0	4,823	56,670	0	0
SUB-TOTAL (H)	321	\$69,666,633	\$344,078	\$0	\$53,975,377	\$13,979,329	\$8,315,393	\$5,113,459	\$0	\$29,989	\$378,302	\$21,665	\$38,742	\$0	\$0	\$6,351	\$74,621	\$0	\$0
TOTAL LIVE-2009	467	\$125,952,308	\$693,747	\$2,007,012	\$97,058,860	\$24,865,003	\$16,047,284	\$8,052,586	\$0	\$69,109	\$378,302	\$21,665	\$38,742	\$28,143	\$142,543	\$11,186	\$74,621	\$0	\$1,246,445
OUT-OF-STATE H	HANDLE	RECEIVED																	
ACRA(T)	6,333	17,221,786	82,574	0	13,577,660	3,519,503	2,754,502	668,559	0	0	0	0	0	5,167	89,553	1,722	0	0	0
MDLS (T)	2,118	53,474,724	229,853	1,188,164	40,832,367	11,255,828	7,802,478	3,153,891	0	0	0	0	0	16,043	278,068	5,348	0	0	0
M P (T)	7,175	88,734,805	417,169	717,958	69,887,138	17,976,119	12,779,908	4,699,297	0	0	0	0	0	26,621	461,421	8,873	0	0	0
SUB-TOT (T)	15,626	159,431,315	729,596	1,906,122	124,297,166	32,751,450	23,336,888	8,521,747	0	0	0	0	0	47,830	829,043	15,943	0	0	0
ACHI (H)	3,385	29,253,359	116,277	16,750	22,953,458	6,175,130	4,508,632	1,524,100	0	0	88,785	8,776	7,540	0	0	2,925	34,373	0	0
FRA (H)	5,045	28,812,714	109,801	577,672	21,970,873	6,166,206	4,679,099	1,346,852	0	0	87,448	8,644	7,427	0	0	2,882	33,855	0	0
MDLS (H)	5,364	163,626,123	718,797	2,873,926	125,948,434	34,207,183	23,608,362	9,848,711	0	0	446,009	49,088	46,390	0	0	16,362	192,261	0	0
SUB-TOT (H)	13,794	221,692,196	944,875	3,468,347	170,872,764	46,548,519	32,796,093	12,719,663	0	0	622,242	66,508	61,356	0	0	22,169	260,488	0	0
TOTAL SIGNAL	29,420	\$381,123,510	\$1,674,471	\$5,374,469	\$295,169,930	\$79,299,969	\$56,132,980	\$21,241,410	\$0	\$0	\$622,242	\$66,508	\$61,356	\$47,830	\$829,043	\$38,112	\$260,488	\$0	\$0
TOTAL - 2009	29,887	\$507,075,819	\$2,368,218	\$7,381,482	\$392,228,790	\$104,164,972	\$72,180,264	\$29,293,995	\$0	\$69,109	\$1,000,544	\$88,173	\$100,098	\$75,973	\$971,586	\$49,298	\$335,109	\$0	\$1,246,445

Figures thru: DECEMBER 31

12/2/2010

# 2009 CHARITY DAYS' REVENUE

	BACKSTRECH	DEVEPMENTALLY	HORSE PARK	TOTAL
TRACK / DATE	BENEVOLENCE	DISABLED	OF NEW JERSEY	CHARITY
A.C. Harness, I	Inc.			
07-Mar-09	994.57			994.57
21-Mar-09	JJ <b>4.</b> 37		965.20	965.20
21-Mar-09 28-Mar-09		851.92	703.20	851.92
04-Apr-08		867.51		867.51
02-May-08		1,180.15		1,180.15
SUB-TOTAL	\$994.57	\$2,899.58	\$965.20	\$4,859.35
Atlantic City Ro		¢_,		4 1,007 00 0
17-Apr-09		905.58		905.58
23-Apr-09			696.81	696.81
24-Apr-09		910.56		910.56
30-Apr-09		882.41		882.41
01-May-09	938.15			938.15
SUB-TOTAL	\$938.15	\$2,698.55	\$696.81	\$4,333.51
Freehold Race	way			
07-Sep-09	781.91			781.91
10-Oct-09			661.65	661.65
17-Oct-09		833.31		833.31
24-Oct-09		699.08		699.08
14-Nov-09		0.00		0.00
SUB-TOTAL	\$781.91	\$1,532.39	\$661.65	\$2,975.95
<u>Meadowlands (</u>	<u>(H)</u>			
02-May-09			2,981.07	2,981.07
16-May-09		3,041.00		3,041.00
18-Jul-09		4,451.43		4,451.43
08-Aug-09	10,629.28			10,629.28
21-Aug-09		1,051.21		1,051.21
SUB-TOTAL	\$10,629.28	\$8,543.64	\$2,981.07	\$22,153.99
<u>Meadowlands (</u>	<u>(T)</u>			
02-Oct-09	1,166.16			1,166.16
03-Oct-09			1,569.42	1,569.42
09-Oct-09		697.89		697.89
10-Oct-09		1,410.42		1,410.42
16-Oct-09		1,252.86		1,252.86
SUB-TOTAL	\$1,166.16	\$3,361.17	\$1,569.42	\$6,096.75
Monmouth Par	<u>·k</u>			
23-May-09		4,105.73		4,105.73
24-May-09			3,471.48	3,471.48
04-Jul-09		5,226.95		5,226.95
02-Aug-09	13,531.70			13,531.70
12-Sep-09		2,353.72		2,353.72
SUB-TOTAL	\$13,531.70	\$11,686.40	\$3,471.48	\$28,689.58
CHARITY thru 1	<b>\$28,041.</b> 77	\$30,721.73	\$10,345.63	\$69,109.13

# New Jersey Racing Commission On-Track Handle & Attendance 2009

	Racing		Average Daily		Average Daily
Meets	Dates	Handle	Handle	Attendance	Attendance
THOROUGHBRED					
Atlantic City Racing Assoc.	6	\$771,243	\$128,541	25,673	4,279
Meadowlands	47	6,550,773	139,378	106,933	2,275
Monmouth Park Jockey Club	93	38,072,743	409,384	650,612	6,996
THOROUGHBRED TOTALS	146	\$45,394,759		783,218	
HARNESS					
Atlantic City Harness, Inc.	96	\$6,540,938	\$68,135	113,971	1,187
Freehold Raceway	78	4,944,589	63,392	87,264	1,119
Meadowlands	147	45,823,443	311,724	427,334	2,907
HARNESS TOTALS	321	\$57,308,970		628,569	
Total On-track	467	\$102,703,729			
Total NJ Track Simulcasting		\$29,362,368			
Gross New Jersey Track Handle		\$132,066,097	Total On-Track Attendance	1,411,787	

# New Jersey Racing Commission Inter-State Wagering

	Racing	
Meet	Dates	Handle
THOROUGHBRED		
Monmouth Park Jockey Club	93	\$88,734,805
Atlantic City Racing Assoc.	6	17,221,786
Meadowlands	47	53,474,724
Garden State Park	0	0
Sub-Total Thoroughbred Tracks	146	\$159,431,315
HARNESS		
Atlantic City Harness, Inc.	96	29,253,359
Freehold Raceway	78	28,812,714
Garden State Park	0	0
Meadowlands	147	163,626,123
Sub-Total Harness Tracks	321	\$221,692,196
Total Inter-State Wagering	467	\$381,123,511

# New Jersey Racing Commission Account Wagering In State 1/01/09 through 12/31/09

	Internet	Phone	OTW Facilities	Total
Purse Share: Thoroughbred Standardbred	270,668 467,881	42,972 68,812	423,233 721,256	736,874 1,257,949
Breeder & Development: Thoroughbred Standardbred	902 1,495	143 220	1,411 2,307	2,456 4,022
Sire Stakes Programs	25,609	3,750	39,956	69,315
ТВА	29,773	4,727	26,971	61,472
SBOA Health Benefits	4,486	660	4,441	9,587
Backstretch Benevolence	2,398	363	2,298	5,059
Breakage	61,270	12,180	55,054	128,504
Amount Returned to Patrons	9,577,735	1,456,385	9,150,496	20,184,616
State Settlement	0	0	0	0
Cost of Signal	0	0	0	0
Account Wagering Licensee	1,546,032	225,419	2,454,332	4,225,783
Total Pari-Mutuel Handle	11,988,249	1,815,632	18,587,415	32,391,296

# New Jersey Racing Commission Account Wagering Out of State 1/01/09 through 12/31/09

	Internet	Phone	OTW Facilities	Total
MDLS for Thoroughbred Overnight Purses and for programs to aid the Thoroughbred Horsemen	686,447	81,213	1,574,292	2,341,952
MP for Thoroughbred Overnight Purses and for programs to aid the Thoroughbred Horsemen	2,094,233	186,822	3,621,488	5,902,544
ACRA for Thoroughbred Overnight Purses and for programs to aid the Thoroughbred Horsemen	58,356	4,492	87,076	149,924
MDLS for Standardbred Overnight Purses and for programs to aid the Standardbred Horsemen	1,180,300	107,968	2,092,924	3,381,192
FRA for Standardbred Overnight Purses and for programs to aid the Standardbred Horsemen	348,412	38,778	751,691	1,138,880
Standardbred Breeders and Owners Association (SBOA) for Standardbred Health & Welfare	13,293	1,276	24,736	39,305
Thoroughbred Breeders and Stallions (TBA)	232,060	22,276	431,816	686,153
Thoroughbred Backstretch Benevolency	7,406	711	13,781	21,898
Thoroughbred Breeding and Development	7,406	711	13,781	21,898
Sire Stakes	99,699	9,570	185,518	294,787
Standardbred Breeders and Stallions	10,635	1,021	19,789	31,444
Standardbred Backstretch Benevolency	4,653	447	8,658	13,757
Standardbred Breeding and Development	4,653	447	8,658	13,757
Total New Jersey Racing Industry Special Fund	4,747,552	455,731	8,834,208	14,037,491
Breakage	280,320	43,208	586,261	909,790
Amount Returned to Patrons	56,408,764	5,910,198	107,132,956	169,451,918
State Settlement	134	115	1,182	1,431
Cost of Signal	2,732,129	291,044	4,550,473	7,573,645
Account Wagering Licensee	7,121,330	683,598	13,251,314	21,056,241
Total Pari-Mutuel Handle	71,290,229	7,383,893	128,650,734	207,324,856

# New Jersey Racing Commission Account Wagering In & Out of State 1/01/09 through 12/31/09

	Internet	Phone	OTW Facilities	Total
MDLS for Thoroughbred Overnight Purses and for programs to aid the Thoroughbred Horsemen	686,447	81,213	1,574,292	2,341,952
MP for Thoroughbred Overnight Purses and for programs to aid the Thoroughbred Horsemen	2,094,233	186,822	3,621,488	5,902,544
ACRA for Thoroughbred Overnight Purses and for programs to aid the Thoroughbred Horsemen	58,356	4,492	87,076	149,924
MDLS for Standardbred Overnight Purses and for programs to aid the Standardbred Horsemen	1,180,300	107,968	2,092,924	3,381,192
FRA for Standardbred Overnight Purses and for programs to aid the Standardbred Horsemen	348,412	38,778	751,691	1,138,880
Standardbred Breeders and Owners Association (SBOA) for Standardbred Health & Welfare	13,293	1,276	24,736	39,305
Thoroughbred Breeders and Stallions (TBA)	232,060	22,276	431,816	686,153
Thoroughbred Backstretch Benevolency	7,406	711	13,781	21,898
Thoroughbred Breeding and Development	7,406	711	13,781	21,898
Sire Stakes	99,699	9,570	185,518	294,787
Standardbred Breeders and Stallions	10,635	1,021	19,789	31,444
Standardbred Backstretch Benevolency	4,653	447	8,658	13,757
Standardbred Breeding and Development	4,653	447	8,658	13,757
Total New Jersey Racing Industry Special Fund	4,747,552	455,731	8,834,208	14,037,491
Purse Share:				
Thoroughbred	270,668	42,972	423,233	736,874
Standardbred	467,881	68,812	721,256	1,257,949
Breeder & Development:				
Thoroughbred	902	143	1,411	2,456
Standardbred	1,495	220	2,307	4,022
Sire Stakes Programs	25,609	3,750	39,956	69,315
ТВА	29,773	4,727	26,971	61,472
SBOA Health Benefits	4,486	660	4,441	9,587
Backstretch Benevolence	2,398	363	2,298	5,059
Breakage	341,590	55,388	641,315	1,038,294
Amount Returned to Patrons	65,986,499	7,366,583	116,283,452	189,636,534
State Settlement	134	115	1,182	1,431
Cost of Signal	2,732,129	291,044	4,550,473	7,573,645
Account Wagering Licensee	8,667,362	909,017	15,705,645	25,282,024
Total Pari-Mutuel Handle	83,278,478	9,199,525	147,238,149	239,716,152

#### INFORMATION THE ANNUAL REPORT New Jersey Racing Commission Summary of Pari-Mutuel Activity Atlantic City Casinos 1/1/09 through 12/31/09

			2					
		Trump		Bally's				
Host Track New Jersey Signals Received	Showboat	Taj Mahal	Caesar's	Park Place	Tropicana	Botgata	Harrah's	Hub Total
Atlantic City Racing Association	4,319	6,813	8,345	10,214	4,532	18,051	4,684	56,958
Atlantic City Harness, Inc.	37,861	94,666	71,122	110,108	37,569	169,054	42,297	562,677
Freehold	33,779	67,758	48,509	81,212	31,293	112,261	34,633	409,445
Meadowlands - Harness	239,577	398,685	342,081	522,475	227,512	1,181,057	280,506	3,191,893
Meadowlands - Thoroughbred	52,360	68,988	65,159	100,991	48,247	237,396	57,016	630,157
Monmouth Park - Thoroughbred Total N.J. Signals Received	165,717 533,613	225,711 862,621	336,393 871,609	481,551 1,306,551	222,196	1,120,789 2,838,608	220,598	2,772,955
iotai N.J. Signais Received	333,013	002,021	0/1,009	1,300,331	5/1,545	2,030,000	039,734	7,024,000
Out-of-State Signals Received								
Aqueduct	412,830	737,559 135,639	751,037	1,091,367	465,192 118,757	2,396,399	520,657 120,874	6,375,041
Arlington Balmoral	116,068 25,598	187,407	229,028 94,737	271,085 258,918	104,955	760,643 437,455	101,215	1,752,094 1,210,285
Belmont Park	445,906	614,139	801,724	1,085,574	506,106	2,673,019	598,741	6,725,209
Beulah	58,183	77,829	94,129	135,587	64,325	199,009	45,324	674,386
Cal-Expo	0	0	0	0	7,813	191,712	20,664	220,189
Calder	106,531	143,680	195,588	258,225	131,938	503,644	114,202	1,453,808
Canterbury Park Charlestown	333 151,585	6,793 245,817	11,614 237,606	10,870 329,382	4,979 140,563	25,894 620,685	6,514 125,266	66,997 1,850,904
Charlestown Chester Downs	84,517	119,507	118,031	160,160	63,898	324,958	81,829	952,900
Churchill Downs	132,723	182,038	319,609	440,853	184,694	1,178,514	213,687	2,652,118
Colonial Downs	31,250	35,012	53,553	79,607	29,396	149,869	35,243	413,930
Del Mar	76,414	81,104	113,992	138,904	88,885	550,623	89,366	1,139,288
Delaware Park	145,291	151,325	238,693	336,014	143,281	549,756	133,897	1,698,257
Delta Downs Dover Downs	0 59,276	85,909 138,853	81,295 123,296	136,581 182,723	49,384 68,794	271,416 285,478	52,142 73,386	676,727 931,806
Ellis Park	15,384	23,914	35,045	49,890	17,003	82,625	17,206	241,067
Emerald Downs	10,001	37,416	8,822	69,914	31,916	147,359	30,336	325,763
Evangeline	0	96,629	92,535	176,634	69,482	293,324	61,514	790,118
Fair Grounds	93,903	155,670	224,463	248,411	83,779	583,370	100,433	1,490,029
Fairplex	13,579	10,606	15,621	24,109	7,738	75,300	9,413	156,366
Finger Lakes Golden Gate	99,966 106,087	120,962 152,412	202,777 157,821	264,759	118,639	391,195	87,349 83,512	1,285,647 1,288,999
Gulfstream	181,180	265,904	374,937	244,260 445,762	76,334 209,478	468,573 1,266,833	222,504	2,966,598
Harrington Raceway	35,562	70,853	57,255	88,649	41,846	160,483	41,544	496,192
Hawthorne T	64,672	109,179	138,825	170,768	75,202	343,280	68,116	970,042
Hazel Park	0	12,469	13,624	18,661	9,738	31,379	11,786	97,657
Hialeah	0	1,306	4,048	2,716	301	5,062	654	14,087
Hollywood Park Hoosier Park	117,003 0	127,496 60,759	174,188 73,504	265,335 106,284	113,506 39,777	791,479 155,771	146,977 38,622	1,735,984 474,717
Kenneland	61,227	69,891	140,456	169,350	58,874	473,066	72,990	1,045,854
Kentucky Downs	0	1,138	975	1,703	1,420	4,478	811	10,525
Laurel	86,182	136,049	170,258	229,390	98,694	490,311	98,305	1,309,189
Little Brown Jug	0	517	1,002	513	198	1,707	182	4,119
Lone Star	0	44,922	63,806	75,390	29,228	128,757	22,491	364,594
Los Alamitos Louisiana Downs	0 70,226	0 83,082	0 125,626	0 143,521	28,288 61,991	221,181 279,904	31,031 45,253	280,500 809,603
Maywood	,0,220	98,935	66,672	122,779	49,984	224,323	58,058	620,751
Meadows	62,397	106,074	98,723	143,744	63,114	214,564	56,752	745,368
Monticello Raceway H	100,678	156,242	175,120	261,431	108,079	344,015	87,282	1,232,847
Mountaineer	148,175	254,607	203,236	403,296	193,691	699,127	192,334	2,094,466
Northfield	134,162	290,699	196,886	429,768	154,369	528,327	157,818	1,892,029
Oaklawn Ocean Downs	47,573 0	70,860 9,984	113,505 5,924	116,992 13,065	38,512 6,659	235,898 19,257	43,735 5,771	667,075 60,660
Penn National	157,902	189,139	214,154	301,770	156,877	666,308	147,401	1,833,551
Philadelphia Park	283,462	329,554	443,975	724,319	322,844	1,065,352	313,800	3,483,306
Pimlico	52,249	77,504	100,104	124,882	69,820	327,439	60,490	812,488
Pinnacle Downs	0	17,505	26,840	44,039	12,275	50,883	12,433	163,975
Pocono Downs Pompano	25,825 25,843	48,134 47,034	57,040 48,525	65,466 56,873	28,275 25,704	126,580 99,642	33,195 32,074	384,515 335,695
Presque Isle Downs	23,628	28,662	48,525 32,846	54,492	25,373	146,149	25,254	336,404
Portland Meadows	11,840	40,534	37,035	57,039	23,058	96,174	21,578	287,258
Raceway Park	0	7,537	3,040	8,896	3,960	15,690	5,032	44,155
Remington Park	2	38,145	41,297	58,822	23,685	116,821	25,518	304,290
Retama Park	6,116	25,597	30,088	42,372	19,963	85,085	18,859	228,080
Riverdowns Running Acres	11,094 0	20,855 4,589	21,463 2,248	32,527 4,472	17,628 2,466	46,046 7,210	11,399 1,705	161,012 22,690
Sam Houston	0	28,573	25,732	29,607	12,456	55,955	15,842	168,165
Santa Anita	210,169	314,972	375,599	536,637	202,031	1,566,559	236,037	3,442,004
Saratoga	211,397	334,691	379,799	559,042	298,185	1,491,491	332,977	3,607,582
Scioto Downs	0	3,647	5,219	6,050	3,073	9,291	1,990	29,270
Suffolk Tampa Bay Downs	66,104 146 516	77,614 239 945	120,780 304 037	163,962 402 025	75,748	245,074 796 464	55,704 149 589	804,986 2,214,514
Tampa Bay Downs Thistledown	146,516 84,879	239,945 114,159	304,037 134,528	402,025 196,286	175,938 101,064	796,464 307,378	149,589 64,693	2,214,514 1,002,987
Timonium	1,876	3,647	3,904	6,414	3,556	8,881	2,216	30,494
Tropical	54,330	68,494	112,224	111,701	53,722	260,844	65,174	726,489
Turf Paradise	90,527	147,259	152,559	194,428	79,786	304,188	74,493	1,043,241
Turfway	70,759	108,914	158,143	172,398	74,555	363,882	87,796	1,036,447
Vernon Downs Yonkers	0 182,819	2,044 327,044	1,959 291,738	3,767 357,495	818 194,643	4,591 790,186	905 219,888	14,084 2,363,813
Zia Park	182,819	16,063	18,574	27,332	8,841	27,055	7,801	105,666
Total Out-of-State Signals Received	5,001,798	8,173,041	9,543,036	13,546,056	5,977,144	28,861,240	6,149,629	77,251,944
Total Pari-Mutuel Activity	5,535,411	9,035,662	10,414,645	14,852,607	6,548,493	31,699,848	6,789,363	84,876,029

#### New Jersey Racing Commission Pari-Mutuel Takeout Atlantic City Casinos In-State Simulcasting 1/1/09 through 12/31/09

	Showboat	Trump Taj Mahal	Caesar's	Bally's Park Place	Tropicana	Botgata	Harrah's	Hub Total
Racing Days					·	Ū		
Casino Simulcasting Fund	2,669.19	4,314.33	4,359.18	6,533.88	2,857.88	14,194.19	3,199.86	38,128.51
Casino - Placement of Signal	0.00	0.00	0.00	0.00	0.00	0.00	0.00	0.00
A.C.R.A. Contingency Fund - State	0.00	0.00	0.00	0.00	0.00	0.00	0.00	0.00
Casino Share	52,750.37	82,934.72	84,170.51	127,773.27	55,747.86	277,989.68	62,319.53	743,685.94
Special Trust - Harness Sire Stakes Track Purses Breeder & Stallion Awards	808.04 661.12 86.90	1,467.18 1,182.63 155.81	1,202.94 976.99 128.64	1,861.63 1,508.66 198.64	769.64 629.46 82.75	3,779.66 3,122.41 409.73	926.41 760.86 99.99	10,815.50 8,842.13 1,162.46
Special Trust - Thoroughbred Thoroughbred Breeders	1,112.36	1,507.94	2,049.81	2,964.17	1,375.21	6,881.55	1,411.88	17,302.92
Breeding & Development Harness Thoroughbred	93.38 66.77	168.38 90.48	138.53 123.03	214.13 177.80	88.92 82.52	438.73 412.83	107.16 84.68	1,249.23 1,038.11
Purse Allocation In State Out of State	24,039.18	38,006.39	38,930.50	59,337.46	25,760.52	127,018.71	28,574.40	341,667.16
Track Share Allocation In State Out of State	23,925.26 0.00	37,887.21 0.00	38,862.30 0.00	59,190.03 0.00	25,626.35 0.00	125,582.73 0.00	28,463.89 0.00	339,537.77 0.00
Casino Simulcasting Special Fund Total Commissions	0.00 106,212.57	0.00	0.00 170,942.43	0.00 259,759.67	0.00 113,021.11	0.00 559,830.22	0.00 125,948.66	0.00 1,503,429.73
Breakage Total Amount Distributed	3,000.60 109,213.17	<u>5,803.25</u> 173,518.32	5,770.48 176,712.91	8,374.31 268,133.98	<u>3,717.68</u> 116,738.79	<u>16,788.63</u> 576,618.85	3,522.08 129,470.74	<u>46,977.03</u> 1,420,936.02
Amount Returned to Patron Total Pari-Mutuel Handle	424,399.83 533,613.00	689,102.68 862,621.00	694,896.09 871,609.00	1,038,417.02 1,306,551.00	454,610.21 571,349.00	2,261,989.15 2,838,608.00	510,263.66 639,734.40	6,073,678.64 7,624,085.40

#### New Jersey Racing Commission Pari-Mutuel Takeout Atlantic City Casinos Out-of-State Simulcasting 1/1/09 through 12/31/09

	Showboat	Trump Taj Mahal	Caesar's	Bally's Park Place	Tropicana	Botgata	Harrah's	Hub Total
Racing Days						-		
Casino Simulcasting Fund	25,021.66	40,881.58	47,730.95	67,746.74	29,902.00	144,323.07	30,763.46	386,369.46
Casino - Placement of Signal	154,010.35	250,974.18	294,652.47	417,237.22	185,382.87	893,172.18	190,395.86	2,385,825.13
A.C.R.A. Contingency Fund - State								
Casino Share	423,767.83	679,030.75	796,332.77	1,139,253.99	506,384.28	2,424,293.38	508,741.53	6,477,804.53
Sire Stakes Track Purses Breeder & Stallion Awards	7,090.15 4,763.93 650.40	11,585.37 7,784.53 1,062.59	13,527.46 9,089.28 1,240.35	19,202.16 12,902.54 1,761.00	8,472.98 5,692.72 777.07	40,911.20 27,490.29 3,751.78	8,717.03 5,856.76 799.24	109,506.35 73,580.05 10,042.43
Special Trust - Thoroughbred Thoroughbred Breeders	12,510.75	20,440.88	23,865.70	33,873.29	14,951.58	72,161.73	15,382.26	193,186.19
Breeding & Development Harness Thoroughbred	750.11 750.11	1,225.93 1,225.93	1,431.38 1,431.38	2,031.95 2,031.95	896.63 896.63	4,329.05 4,329.05	922.44 922.44	11,587.49 11,587.49
Purse Allocation In State Out of State	0.00 170,808.04	0.00 273,339.39	0.00 320,657.76	0.00 458,990.08	0.00 204,105.49	0.00 976,653.27	0.00 204,726.40	0.00 2,609,280.43
Track Share allocation In State Out of State	0.00 170,807.41	0.00 273,337.62	0.00 320,656.94	0.00 458,989.02	0.00 204,104.50	0.00 976,652.51	0.00 204,725.66	0.00 2,609,273.66
Casino Simulcasting Special Fund Total Commissions	<u>55,612.25</u> 1,026,542.99	88,995.00 1,649,883.75	104,400.58 1,935,017.02	<u>149,439.12</u> 2,763,459.06	<u>66,453.49</u> 1,228,020.24	<u>317,980.81</u> 5,886,048.32	<u>66,655.28</u> 1,238,608.36	849,536.53 15,727,579.74
Breakage Total Amount Distributed	24,945.49 1,051,488.48	43,994.24 1,693,877.99	<u>53,324.65</u> 1,988,341.67	<u>69,787.59</u> 2,833,246.65	<u>30,381.99</u> 1,258,402.23	<u>137,673.42</u> 6,023,721.74	<u>30,704.52</u> 1,269,312.88	<u>390,811.90</u> 16,247,862.38
Amount Returned to Patron Total Pari-Mutuel Handle	3,950,309.72 5,001,798.20	6,479,162.81 8,173,040.80	7,554,694.13 9,543,035.80	10,712,809.65 13,546,056.30	4,718,741.77 5,977,144.00	22,837,518.06 28,861,239.80	<u>4,880,316.42</u> <u>6,149,629.30</u>	61,133,552.56 77,251,944.20

#### New Jersey Racing Commission Pari-Mutuel Takeout Atlantic City Casinos In-State & Out-of-State Simulcasting 1/1/09 through 12/31/09

	Showboat	Trump Taj Mahal	Caesar's	Bally's Park Place	Tropicana	Botgata	Harrah's	Hub Total
Racing Days		,			·	J. J. J. J. J. J. J. J. J. J. J. J. J. J		
Casino Simulcasting Fund	27,690.85	45,195.91	52,090.13	74,280.62	32,759.88	158,517.26	33,963.32	424,497.97
Casino - Placement of Signal	154,010.35	250,974.18	294,652.47	417,237.22	185,382.87	893,172.18	190,395.86	2,385,825.13
A.C.R.A. Contingency Fund - State								
Casino Share	476,518.20	761,965.47	880,503.28	1,267,027.26	562,132.14	2,702,283.06	571,061.06	7,221,490.47
Special Trust - Harness Sire Stakes Track Purses	7,898.19 5,425.05	13,052.55 8,967.16	14,730.40 10,066.27	21,063.79 14,411.20	9,242.62 6,322.18	44,690.86 30,612.70	9,643.44 6,617.62	120,321.85 82,422.18
Breeder & Stallion Awards	737.30	1,218.40	1,368.99	1,959.64	859.82	4,161.51	899.23	11,204.89
Special Trust - Thoroughbred Thoroughbred Breeders	13,623.11	21,948.82	25,915.51	36,837.46	16,326.79	79,043.28	16,794.14	210,489.11
Breeding & Development Harness Thoroughbred	843.49 816.88	1,394.31 1,316.41	1,569.91 1,554.41	2,246.08 2,209.75	985.55 979.15	4,767.78 4,741.88	1,029.60 1,007.12	12,836.72 12,625.60
Purse Allocation In State Out of State	24,039.18 170,808.04	38,006.39 273,339.39	38,930.50 320,657.76	59,337.46 458,990.08	25,760.52 204,105.49	127,018.71 976,653.27	28,574.40 204,726.40	341,667.16 2,609,280.43
Track Share allocation In State Out of State	23,925.26 170,807.41	37,887.21 273,337.62	38,862.30 320,656.94	59,190.03 458,989.02	25,626.35 204,104.50	125,582.73 976,652.51	28,463.89 204,725.66	339,537.77 2,609,273.66
Casino Simulcasting Special Fund Total Commissions	55,612.25 1,132,755.56	88,995.00 1,817,598.82	<u>104,400.58</u> 2,105,959.45	<u>149,439.12</u> 3,023,218.73	<u>66,453.49</u> 1,341,041.35	<u>317,980.81</u> 6,445,878.54	<u>66,655.28</u> 1,364,557.02	849,536.53 17,231,009.47
Breakage Total Amount Distributed	27,946.09 1,160,701.65	<u>49,797.49</u> 1,867,396.31	<u>59,095.13</u> 2,165,054.58	78,161.90 3,101,380.63	34,099.67 1,375,141.02	<u>154,462.05</u> 6,600,340.59	<u>34,226.60</u> 1,398,783.62	437,788.93 17,668,798.40
Amount Returned to Patron Total Pari-Mutuel Handle	4,374,709.55 5,535,411.20	7,168,265.49 9,035,661.80	8,249,590.22 10,414,644.80	11,751,226.67 14,852,607.30	5,173,351.98 6,548,493.00	25,099,507.21 31,699,847.80	5,390,580.08 6,789,363.70	67,207,231.20 84,876,029.60

#### EXPIRED OUTSTANDING MUTUEL TICKET REPORT

				I	N STATE	OUT OF STATE	Revenue					
	Date Ticket Purchased	Total	MDLS-H	MDLS-T	FRA/ACHI	MP	ACRA	Vouchers		Racing Costs	TBA	Horsemens Groups
ACRA	06/28/08 - 07/02/09	\$81,192.61	\$2,628.90	\$215.08	\$505.10	\$2,495.50	\$4,144.70	\$4,791.24	\$65,298.79	\$7,390.36	\$5,822.76	\$0.00
ACHI/FRA	06/28/08 - 07/02/09	\$320,241.66	\$16,272.06	\$1,918.60	\$35,623.31	\$6,879.45	\$94.00	18,143.43	\$241,310.81	\$39,465.57	\$4,446.01	\$0.00
MDLS	06/28/08 - 07/02/09	\$1,083,147.60	\$177,632.62	\$22,757.59	\$12,868.53	\$19,156.36	\$55.10	49,654.15	\$795,482.95	\$138,796.81	\$20,984.48	\$0.00
MP	06/28/08 - 07/02/09 Grand Total	\$625,643.05 \$2,110,224.92	<i></i>	<i>+•</i> ,•••==	1 )	\$254,385.12 \$282,916.43			\$326,263.09 \$1,428,355.64	+ - /	\$142,448.75 \$173,702.00	\$0.00 \$0.00

# New Jersey Racing Commission Revenue to State 2009 January 1 through December 31, 2009

Racing Association/Source	Expired Outstanding Pari-Mutuel Tickets	Breakage & Expired Outstanding Pari-Mutuel Tickets	License Fees	Total State Revenue
Atlantic City Racing Association	\$7,390.36		\$24,510.00	\$31,900.36
Freehold Raceway	39,465.57		95,850.00	135,315.57
Meadowlands	138,796.81		174,295.00	313,091.81
Monmouth Park Jockey Club	149,690.14		120,735.00	270,425.14
Trenton	0.00		171,750.00	171,750.00
Computer/Phone		353,339.23		353,339.23
Woodbridge		661,570.98		661,570.98
Vineland		113,110.67		113,110.67
Tom's River		322,883.19		322,883.19
Total State Revenue	\$335,342.88	\$1,450,904.07	\$587,140.00	\$2,373,386.95

# New Jersey Racing Commission CY 2009 License Revenue Received (12/31/09)

Harness

		ACRA		Fre	ehold	Mead	owlands	Tre	nton	Moni	nouth	Total	
Cat Classification	Fee	Qty	Total	Qty	Total	Qty	Total	Qty	Total	Qty	Total	Qty	Total
All Licenses Issued in CY 2009													
1 Owner	\$50	2	\$100	632	\$31,600	746	\$37,300	518	\$25,900	3	\$150	1,901	\$95,050
2 Trainer	\$50		\$0	188	\$9,400	266	\$13,300	43	\$2,150	2	\$100	499	\$24,950
3 Assistant Trainer	\$30		\$0		\$0		\$0		\$0		\$0	0	\$
4 Driver	\$50		\$0	43	\$2,150	85	\$4,250	13	\$650		\$0	141	\$7,050
5 Driver / Trainer	\$50		\$0	309	\$15,450	195	\$9,750	45	\$2,250		\$0	549	\$27,45
6 Jocky	\$50		\$0		\$0		\$0		\$0		\$0	0	\$
7 Jockey Apprentice	\$30		\$0		\$0		\$0		\$0		\$0	0	\$
8 Jockey Agent	\$50		\$0		\$0		\$0		\$0		\$0	0	\$
9 Stable Employee	\$5		\$0	509	\$2,545	432	\$2,160	6	\$30		\$0	947	\$4,73
10 C.I.D.	\$10		\$0	121	\$1,210	1,122	\$11,220	8	\$80		\$0	1,251	\$12,51
11 C.I.D Vendors	\$10		\$0	28	\$280	216	\$2,160	9	\$90	1	\$10	254	\$2,54
12 Pari-Mutuel Employee	\$25		\$0	33	\$825	203	\$5,075	2	\$50		\$0	238	\$5,95
13 Veterinarian	\$50		\$0	30	\$1,500	8	\$400		\$0		\$0	38	\$1,90
14 Valet	\$20		\$0		\$0		\$0		\$0		\$0	0	\$
15 Plater	\$20		\$0	2	\$40	5	\$100		\$0		\$0	7	\$14
16 Vendor	\$50		\$0	9	\$450	18	\$900	6	\$300		\$0	33	\$1,65
17 Stable Name	\$50		\$0	75	\$3,750	172	\$8,600	146	\$7,300	2	\$100	395	\$19,75
18 Multiple Ownership	\$50		\$0	88	\$4,400	358	\$17,900	91	\$4,550	1	\$50	538	\$26,90
19 Corporate Stable Name	\$50		\$0	26	\$1,300	92	\$4,600	63	\$3,150		\$0	181	\$9,05
20 Authorized Agent	\$50		\$0		\$0		\$0		\$0	1	\$50	1	\$5
21 Off-Track Stables	\$50		\$0		\$0		\$0	27	\$1,350		\$0	27	\$1,35
23 Veternarian - NJRC	\$0		\$0	5	\$0	5	\$0		\$0		\$0	10	\$
25 C.I.D NJRC	\$0		\$0	14	\$0	19	\$0		\$0		\$0	33	\$
26 Off-Track Proprietors	\$0		\$0		\$0		\$0		\$0		\$0	0	\$
27 Official - NJRC	\$0		\$0	5	\$0		\$0		\$0		\$0	5	\$
28 Partnership	\$0		\$0	20	\$0		\$0	24	\$0		\$0	44	\$
31 Owner - 3 Year	\$150		\$0	96	\$14,400	202	\$30,300	289	\$43,350	5	\$750	592	\$88,80
All Licenses wo/dups Issued in CY	2009	2	\$100	2,233	\$89,300	4,144	\$148,015	1,290	\$91,200	15	\$1,210	7,684	\$329,82
OUP Duplicate License Fees	\$5		\$0	1	\$5	1	\$5		\$0		\$0	2	\$1
Cotal Licenses w/dups Issued in C	V 2009	_	\$100	_	\$89,305	-	\$148,020	_	\$91,200	_	\$1,210	-	\$329,83

#### New Jersey Racing Commission CY 2009 License Revenue Received (12/31/09)

Thoroughbred

Note: All license data is based on transactions that occurred in CY 2009 ACRA Freehold Meadowlands Trenton Monmouth Total Cat Classification Fee Qty Total Qty Total Otv Total Qty Total Qty Total Qty Total All Licenses Issued in CY 2009 1 Owner \$50 \$8,050 35 \$1,750 181 \$9,050 427 \$21,350 \$28,800 1,380 \$69,000 161 576 2 Trainer \$50 140 \$7,000 11 \$550 \$3,300 57 \$2,850 286 \$14,300 560 \$28,000 66 3 Assistant Trainer \$30 4 \$120 \$0 4 \$120 \$0 95 \$2,850 103 \$3,090 4 Driver \$50 \$0 \$0 \$0 \$0 \$0 0 \$0 5 Driver / Trainer \$50 \$0 \$0 \$0 \$0 \$0 0 \$0 \$50 54 \$2,700 \$0 21 \$1,050 \$0 80 \$4,000 155 \$7,750 6 Jocky 7 Jockey Apprentice \$30 \$150 \$0 \$210 \$0 \$510 29 \$870 5 7 17 8 Jockey Agent \$50 \$0 \$0 \$0 \$0 17 \$850 17 \$850 9 Stable Employee \$5 \$35 \$20 \$35 \$0 1,029 \$5,145 1,047 \$5,235 7 4 7 10 C.I.D. \$10 46 \$460 28 \$280 21 \$210 24 \$240 371 \$3,710 490 \$4,900 11 C.I.D. - Vendors \$10 \$10 \$10 \$0 \$0 280 \$2,800 282 \$2,820 1 1 12 Pari-Mutuel Employee \$25 19 \$475 35 \$875 \$0 2 \$50 118 \$2,950 174 \$4,350 13 Veterinarian \$50 \$0 1 \$50 \$0 \$0 16 \$800 17 \$850 14 Valet \$20 13 \$260 \$0 \$0 \$0 13 \$260 26 \$520 15 Plater \$20 \$0 \$0 \$0 \$0 21 \$420 21 \$420 16 Vendor \$50 \$0 \$0 \$0 2 \$100 28 \$1,400 30 \$1,500 17 Stable Name \$50 \$2,400 \$700 \$2,950 243 \$12,150 297 \$14,850 661 \$33,050 48 14 59 18 Multiple Ownership \$50 2 \$100 2 \$100 21 \$1,050 17 \$850 53 \$2,650 95 \$4,750 19 Corporate Stable Name \$50 \$400 10 \$500 33 \$1,650 36 \$1,800 88 \$4,400 8 1 \$50 20 Authorized Agent \$50 \$0 \$0 5 \$250 2 \$100 37 \$1,850 44 \$2,200 21 Off-Track Stables \$50 \$0 \$0 \$0 19 \$950 \$0 19 \$950 23 Veternarian - NJRC \$0 \$0 \$0 \$0 \$0 1 \$0 1 \$0 25 C.I.D. - NJRC \$0 5 \$0 \$0 \$0 \$0 2 \$0 7 \$0 26 Off-Track Proprietors \$0 \$0 \$0 \$0 \$0 \$0 0 \$0 27 Official - NJRC \$0 \$0 2 \$0 \$0 \$0 \$0 2 \$0 28 Partnership \$0 2 \$0 2 \$0 \$0 11 \$0 12 \$0 27 \$0 \$29,550 31 Owner - 3 Year \$150 \$2,250 9 \$1,350 \$6,900 \$39,600 197 531 \$79,650 15 46 264 3,582 All Licenses wo/dups Issued in CY 2009 530 \$24,410 145 \$5,735 448 \$25,625 1,101 \$79,890 \$119,495 5,806 \$255,155 **DUP** Duplicate License Fees \$5 \$0 \$0 \$0 \$0 4 \$20 4 \$20 Total Licenses w/dups Issued in CY 2009 \$24,410 \$5,735 \$25,625 \$79,890 \$119,515 \$255,175

#### New Jersey Racing Commission CY 2009 License Revenue Received (12/31/09)

#### **Account Wagering**

Note: All license data is based on transactions that occurred in CY 2009

		AC	RA	F	reehold	Mead	lowlands	Tr	enton	М	onmouth	Т	`otal
Cat Classification	Fee	Qty	Total	Qty	Total	Qty	Total	Qty	Total	Qty	Total	Qty	Total
All Licenses Issued in CY 2	009												
1 Owner	\$50		\$0		\$0		\$0		\$0		\$0	0	\$0
2 Trainer	\$50		\$0		\$0		\$0		\$0		\$0	0	\$0
3 Assistant Trainer	\$50		\$0		\$0		\$0		\$0		\$0	0	\$0
4 Driver	\$50		\$0		\$0		\$0		\$0		\$0	0	\$0
5 Driver / Trainer	\$50		\$0		\$0		\$0		\$0		\$0	0	\$0
6 Jocky	\$50		\$0		\$0		\$0		\$0		\$0	0	\$0
7 Jockey Apprentice	\$30		\$0		\$0		\$0		\$0		\$0	0	\$0
8 Jockey Agent	\$50		\$0		\$0		\$0		\$0		\$0	0	\$0
9 Stable Employee	\$5		\$0		\$0		\$0		\$0		\$0	0	\$0
10 C.I.D.	\$10		\$0	36	\$360	17	\$170	14	\$140		\$0	67	\$670
11 C.I.D Vendors	\$10		\$0	10	\$100	43	\$430	42	\$420	1	\$10	96	\$960
12 Pari-Mutuel Employee	\$25		\$0	14	\$350		\$0	4	\$100		\$0	18	\$450
13 Veterinarian	\$50		\$0		\$0		\$0		\$0		\$0	0	\$0
14 Valet	\$20		\$0		\$0		\$0		\$0		\$0	0	\$0
15 Plater	\$20		\$0		\$0		\$0		\$0		\$0	0	\$0
16 Vendor	\$50		\$0		\$0	1	\$50		\$0		\$0	1	\$50
17 Stable Name	\$50		\$0		\$0		\$0		\$0		\$0	0	\$0
18 Multiple Ownership	\$50		\$0		\$0		\$0		\$0		\$0	0	\$0
19 Corporate Stable Name	\$50		\$0		\$0		\$0		\$0		\$0	0	\$0
20 Authorized Agent	\$50		\$0		\$0		\$0		\$0		\$0	0	\$0
21 Off-Track Stables	\$50		\$0		\$0		\$0		\$0		\$0	0	\$0
23 Veternarian - NJRC	\$0		\$0		\$0		\$0		\$0		\$0	0	\$0
25 C.I.D NJRC	\$0		\$0		\$0		\$0	3	\$0		\$0	3	\$0
26 Off-Track Proprietors	\$0		\$0		\$0		\$0		\$0		\$0	0	\$0
27 Official - NJRC	\$0		\$0		\$0		\$0		\$0		\$0	0	\$0
28 Partnership	\$0		\$0		\$0		\$0		\$0		\$0	0	\$0
31 Owner - 3 Year	\$150		\$0		\$0		\$0		\$0		\$0	0	\$0
All Licenses wo/dups Issued in	n CY 2009	0	\$0	60	\$810	61	\$650	63	\$660	1	\$10	185	\$2,130
DUP Duplicate License Fees	\$5		\$0		\$0		\$0		\$0		\$0	0	\$0
Total Licenses w/dups Issued	in CV 2000	_	\$0		\$810	-	\$650	-	\$660	-	\$10		\$2,130

#### New Jersey Racing Commission

#### CY 2009 License Revenue Received (12/31/09)

#### Harness, Thoroughbred, Account Wagering, and Off Track Wagering Combined

Note: All license data is based on transactions that occurred in CY 2009

		AC	CRA	Fre	eehold	Mead	lowlands	Tr	enton	Moi	nmouth	Т	`otal
Cat Classification	Fee	Qty	Total	Qty	Total	Qty	Total	Qty	Total	Qty	Total	Qty	Total
All Licenses Issued in CY 2009													
1 Owner	\$50	163	\$8,150	667	\$33,350	927	\$46,350	945	\$47,250	579	\$28,950	3,281	\$164,050
2 Trainer	\$50	140	\$7,000	199	\$9,950	332	\$16,600	100	\$5,000	288	\$14,400	1,059	\$52,950
3 Assistant Trainer	\$30	4	\$120	0	\$0	4	\$120	0	\$0	95	\$2,850	103	\$3,090
4 Driver	\$50	0	\$0	43	\$2,150	85	\$4,250	13	\$650	0	\$0	141	\$7,050
5 Driver / Trainer	\$50	0	\$0	309	\$15,450	195	\$9,750	45	\$2,250	0	\$0	549	\$27,450
6 Jocky	\$50	54	\$2,700	0	\$0	21	\$1,050	0	\$0	80	\$4,000	155	\$7,750
7 Jockey Apprentice	\$30	5	\$150	0	\$0	7	\$210	0	\$0	17	\$510	29	\$870
8 Jockey Agent	\$50	0	\$0	0	\$0	0	\$0	0	\$0	17	\$850	17	\$850
9 Stable Employee	\$5	7	\$35	513	\$2,565	439	\$2,195	6	\$30	1,029	\$5,145	1,994	\$9,970
10 C.I.D.	\$10	46	\$460	185	\$1,850	1,160	\$11,600	46	\$460	371	\$3,710	1,808	\$18,080
11 C.I.D Vendors	\$10	1	\$10	39	\$390	259	\$2,590	51	\$510	282	\$2,820	632	\$6,320
12 Pari-Mutuel Employee	\$25	19	\$475	82	\$2,050	203	\$5,075	8	\$200	118	\$2,950	430	\$10,750
13 Veterinarian	\$50	0	\$0	31	\$1,550	8	\$400	0	\$0	16	\$800	55	\$2,750
14 Valet	\$20	13	\$260	0	\$0	0	\$0	0	\$0	13	\$260	26	\$520
15 Plater	\$20	0	\$0	2	\$40	5	\$100	0	\$0	21	\$420	28	\$560
16 Vendor	\$50	0	\$0	9	\$450	19	\$950	8	\$400	28	\$1,400	64	\$3,200
17 Stable Name	\$50	48	\$2,400	89	\$4,450	231	\$11,550	389	\$19,450	299	\$14,950	1,056	\$52,800
18 Multiple Ownership	\$50	2	\$100	90	\$4,500	379	\$18,950	108	\$5,400	54	\$2,700	633	\$31,650
19 Corporate Stable Name	\$50	8	\$400	27	\$1,350	102	\$5,100	96	\$4,800	36	\$1,800	269	\$13,450
20 Authorized Agent	\$50	0	\$0	0	\$0	5	\$250	2	\$100	38	\$1,900	45	\$2,250
21 Off-Track Stables	\$50	0	\$0	0	\$0	0	\$0	46	\$2,300	0	\$0	46	\$2,300
23 Veternarian - NJRC	\$0	0	\$0	5	\$0	5	\$0	0	\$0	1	\$0	11	\$0
25 C.I.D NJRC	\$0	5	\$0	14	\$0	19	\$0	3	\$0	2	\$0	43	\$0
26 Off-Track Proprietors	\$0	0	\$0	0	\$0	0	\$0	0	\$0	0	\$0	0	\$0
27 Official - NJRC	\$0	0	\$0	7	\$0	0	\$0	0	\$0	0	\$0	7	\$0
28 Partnership	\$0	2	\$0	22	\$0	0	\$0	35	\$0	12	\$0	71	\$0
31 Owner - 3 Year	\$150	15	\$2,250	105	\$15,750	248	\$37,200	553	\$82,950	202	\$30,300	1,123	\$168,450
All Licenses wo/dups Issued in CY 2	2009	532	\$24,510	2,438	\$95,845	4,653	\$174,290	2,454	\$171,750	3,598	\$120,715	13,675	\$587,110
DUP Duplicate License Fees	\$5	0	\$0	1	\$5	1	\$5	0	\$0	4	\$20	6	\$30
Total Licenses w/dups Issued in CY	2009	-	\$24,510	-	\$95,850	-	\$174,295	-	\$171,750	_	\$120,735	-	\$587,140

New Jersey Racing Commission Handle Analysis - Account Wagering and Off-Track Wagering

2005			Accou	int Wagering	
-	Internet		Phone		Total
January	2,764,228	-	-		2,764,228
February	2,981,316		-		2,981,316
March	3,342,326		-		3,342,326
April	3,431,741		15,338		3,447,079
May	4,071,602		549,196		4,620,798
June	3,491,680		571,808		4,063,488
July	3,622,625		691,037		4,313,662
August	3,507,896		699,421		4,207,317
September	2,967,236		556,795		3,524,031
October	3,416,376		615,639		4,032,015
November	3,318,465		617,722		3,936,187
December	3,214,626		675,930		3,890,556
Total	40,130,115	. =	4,992,886		45,123,001
In-State	6,794,288	17%	516,779	10%	7,311,067 169
Out-of-State	33,335,827	83%	4,476,107	90%	37,811,935 849
TOTAL	40,130,115		4,992,886		45,123,002
Avg. Daily Handles	109,946		18,630		123,625
Race Days	365		268		

New Jersey Racing Commission Handle Analysis - Account Wagering and Off-Track Wagering

2006			Accou	int Wagering	g
-	Internet		Phone		Total
January	3,771,295	-	692,060		4,463,355
February	4,293,436		690,596		4,984,032
March	4,937,729		781,789		5,719,518
April	4,460,261		762,240		5,222,501
May	4,616,701		814,466		5,431,167
June	4,840,820		781,312		5,622,132
July	4,083,244		761,513		4,844,757
August	4,851,855		932,072		5,783,927
September	3,727,832		691,849		4,419,681
October	3,768,029		657,032		4,425,061
November	4,392,715		736,401		5,129,116
December	4,191,210	_	743,977		4,935,187
Total	51,935,126	=	9,045,307		60,980,433
In-State	9,184,786	18%	1,400,236	15%	10,585,023 17%
Out-of-State	42,750,340	82%	7,645,071	85%	50,395,412 83%
TOTAL	51,935,126		9,045,307		60,980,434
=		=			
Avg. Daily Handles	142,288		24,782		167,070
Race Days	365		365		365

2007		Account Wagering			Off Track Wa	gering		Grand
-	Internet	Phone	Total	Toms River	Vineland	Woodbridge	Total	Total
January	4,373,002	742,587	5,115,589				0	5,115,589
February	5,046,474	817,830	5,864,304				0	5,864,304
March	5,722,697	877,219	6,599,916		158,945		158,945	6,758,862
April	5,120,070	807,192	5,927,262		1,480,600		1,480,600	7,407,862
May	6,241,428	1,091,627	7,333,055		1,676,413		1,676,413	9,009,468
June	5,827,328	1,197,316	7,024,644		1,590,748		1,590,748	8,615,392
July	6,012,208	1,242,094	7,254,302		1,433,311		1,433,311	8,687,613
August	6,255,077	1,276,389	7,531,466		1,483,356		1,483,356	9,014,822
September	5,128,798	1,121,185	6,249,983		1,237,647		1,237,647	7,487,630
October	5,310,442	1,215,850	6,526,292		1,335,298	3,003,672	4,338,970	10,865,261
November	4,680,288	1,028,236	5,708,524		1,228,757	7,684,982	8,913,738	14,622,262
December	4,601,071	869,623	5,470,694		1,140,656	7,438,037	8,578,693	14,049,386
Total =	64,318,882	12,287,148	76,606,030	0	12,765,730	18,126,690	30,892,420	107,498,450
In-State	10,984,802 17%	2,250,901 18%	13,235,703 179	%	918,777 7%	2,158,321 12%	3,077,098 10%	16,312,801 15%
Out-of-State	53,334,080 83%	10,036,247 82%	63,370,328 839	%	11,846,953 93%	15,968,369 88%	27,815,323 90%	91,185,650 85%
TOTAL	64,318,882	12,287,148	76,606,031	0	12,765,730	18,126,690	30,892,421	107,498,452
=	<u> </u>				<u> </u>			
Avg. Daily Handles	176,216	33,663	209,880	0	45,920	238,509		
Race Days	365	365	365	0	278	76		

2008		Account Wagering			Off Track Wa	gering		Grand
-	Internet	Phone	Total	Toms River	Vineland	Woodbridge	Total	Total
January	5,289,656	942,918	6,232,574		1,268,047	7,878,942	9,146,989	15,379,563
February	7,247,379	840,234	8,087,613		1,373,439	7,677,075	9,050,514	17,138,127
March	7,354,161	808,234	8,162,395		1,475,734	9,224,200	10,699,934	18,862,329
April	7,589,413	751,068	8,340,481	193,974	1,207,009	7,799,600	9,200,583	17,541,064
May	9,537,059	967,640	10,504,699	4,685,584	1,598,275	9,161,612	15,445,471	25,950,170
June	6,668,004	812,001	7,480,005	3,674,299	1,350,339	7,400,004	12,424,642	19,904,647
July	5,904,927	986,575	6,891,502	3,961,644	1,370,702	7,780,430	13,112,776	20,004,278
August	6,107,285	1,107,665	7,214,950	4,233,149	1,400,487	8,760,082	14,393,718	21,608,668
September	4,512,744	706,679	5,219,423	3,317,165	1,045,433	7,308,728	11,671,326	16,890,749
October	6,692,974	843,572	7,536,546	3,588,378	1,174,192	8,338,532	13,101,102	20,637,648
November	5,704,132	657,048	6,361,180	3,230,087	962,528	7,814,677	12,007,292	18,368,472
December	6,483,002	562,353	7,045,355	2,827,871	1,007,845	6,696,979	10,532,695	17,578,050
Total =	79,090,736	9,985,987	89,076,723	29,712,151	15,234,030	95,840,861	140,787,042	229,863,765
In-State	11,530,110 15%	2,008,452 20%	13,538,562 15%	5,021,534 17%	998,624 7%	12,698,461 13%	18,718,619 13%	32,257,181 14%
Out-of-State TOTAL	67,560,626 79,090,736	7,977,535 <b>80%</b> 9,985,987	75,538,161 <b>85%</b> 89,076,723	24,690,617 <b>83%</b> 29,712,151	14,235,406 <b>93%</b> 15,234,030	83,142,400 95,840,861 87%	122,068,423 140,787,042 <b>87%</b>	197,606,584 <b>86%</b> 229,863,765
Avg. Daily Handles	216,687	27,359	244,046	120,781	41,737	262,578		
Race Days	365	365	365	246	365	365		

2009		Account Wag	ering		Off Track Wagering				Grand
-	Internet	Phone	NJ Mobile	Total	Toms River	Vineland	Woodbridge	Total	Total
January	7,482,425	769,531		8,251,956	3,339,894	1,336,680	7,608,995	12,285,569	20,537,525
February	6,807,608	631,282	8,975	7,447,865	3,358,313	1,330,247	7,811,043	12,499,603	19,947,468
March	7,815,292	798,120	14,305	8,627,717	3,637,743	1,323,101	7,981,681	12,942,525	21,570,242
April	6,088,335	775,463		6,863,798	3,269,699	1,291,415	7,503,519	12,064,633	18,928,431
May	8,808,995	957,670		9,766,665	4,215,055	1,685,133	8,684,142	14,584,330	24,350,995
June	6,903,473	813,896		7,717,369	3,627,249	1,253,676	7,053,837	11,934,762	19,652,131
July	6,502,491	913,991		7,416,482	3,698,063	1,171,984	7,560,179	12,430,226	19,846,708
August	7,906,841	927,814		8,834,655	3,897,492	1,326,382	8,120,620	13,344,494	22,179,149
September	5,781,252	619,427		6,400,679	3,070,705	1,043,205	7,191,506	11,305,416	17,706,095
October	6,784,652	720,385		7,505,037	3,375,383	1,043,734	7,981,149	12,400,266	19,905,303
November	7,338,038	752,701		8,090,739	3,000,020	1,234,618	7,500,542	11,735,180	19,825,919
December	5,059,076	519,245		5,578,321	2,404,819	938,394	6,367,930	9,711,143	15,289,464
Total	83,278,478	9,199,525	23,280	92,501,283	40,894,435	14,978,569	91,365,143	147,238,147	239,739,430
In-State	11,988,249 14%	1,815,632 20%	11,832 51%	13,815,713 15%	6,114,701 15%	983,805 7%	11,488,910 13%	6 18,587,416 <b>13%</b>	32,403,129 14%
Out-of-State	71,290,229 86%	7,383,893 80%	11,448 49%	78,685,570 85%	34,779,734 85%	13,994,765 93%	79,876,234 87%	6 128,650,733 <b>87%</b>	207,336,303 86%
TOTAL	83,278,478	9,199,525	23,280	92,501,283	40,894,435	14,978,570	91,365,144	147,238,149	239,739,432
Avg. Daily Handles	228,160	25,204	431	253,428	112,040	41,037	250,315	403,392	656,820
Race Days	365	365	54	365	365	365	365	365	365

2005 <b>Month</b>	Internet	Phone	Toms River	Vineland	Woodbridge	Total AW and OTW
January	2,764,228	-			8	2,764,228
February	2,981,316	-				2,981,316
March	3,342,326	-				3,342,326
April	3,431,741	15,338				3,447,079
May	4,071,602	549,196				4,620,798
June	3,491,680	571,808				4,063,488
July	3,622,625	691,037				4,313,662
August	3,507,896	699,421				4,207,317
September	2,967,236	556,795				3,524,031
October	3,416,376	615,639				4,032,015
November	3,318,465	617,722				3,936,187
December	3,214,626	675,930				3,890,556
Totals	40,130,115	4,992,886	-	-	-	45,123,001

2006	<b>.</b>	DI				Total
Month	Internet	Phone	<b>Toms River</b>	Vineland	Woodbridge	AW and OTW
January	3,771,295	692,060				4,463,355
February	4,293,436	690,596				4,984,032
March	4,937,729	781,789				5,719,518
April	4,460,261	762,240				5,222,501
May	4,616,701	814,466				5,431,167
June	4,840,820	781,312				5,622,132
July	4,083,244	761,513				4,844,757
August	4,851,855	932,072				5,783,927
September	3,727,832	691,849				4,419,681
October	3,768,029	657,032				4,425,061
November	4,392,715	736,401				5,129,116
December	4,191,210	743,977				4,935,187
Totals	51,935,126	9,045,307	_	_	-	60,980,433

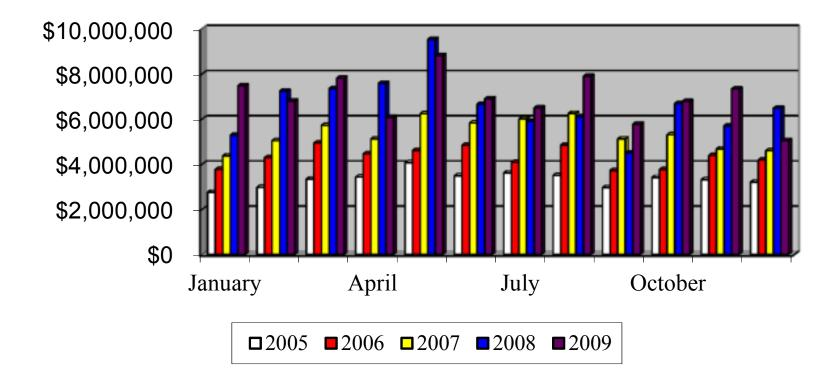
2007						Total
Month	Internet	Phone	<b>Toms River</b>	Vineland	Woodbridge	AW and OTW
January	4,373,002	742,587		-	-	5,115,589
February	5,046,474	817,830		-	-	5,864,304
March	5,722,697	877,219		158,945	-	6,758,862
April	5,120,070	807,192		1,480,600	-	7,407,862
May	6,241,428	1,091,627		1,676,413	-	9,009,468
June	5,827,328	1,197,316		1,590,748	-	8,615,392
July	6,012,208	1,242,094		1,433,311	-	8,687,613
August	6,255,077	1,276,389		1,483,356	-	9,014,822
September	5,128,798	1,121,185		1,237,647	-	7,487,630
October	5,310,442	1,215,850		1,335,298	3,003,672	10,865,261
November	4,680,288	1,028,236		1,228,757	7,684,982	14,622,262
December	4,601,071	869,623		1,140,656	7,438,037	14,049,386
Totals	64,318,882	12,287,148	-	12,765,730	18,126,690	107,498,450

2008						Total
Month	Internet	Phone	Toms River	Vineland	Woodbridge	AW and OTW
January	5,289,656	942,918		1,268,047	7,878,942	15,379,563
February	7,247,379	840,234		1,373,439	7,677,075	17,138,127
March	7,354,161	808,234		1,475,734	9,224,200	18,862,329
April	7,589,413	751,068	193,974	1,207,009	7,799,600	17,541,064
May	9,537,059	967,640	4,685,584	1,598,275	9,161,612	25,950,170
June	6,668,004	812,001	3,674,299	1,350,339	7,400,004	19,904,647
July	5,904,927	986,575	3,961,644	1,370,702	7,780,430	20,004,278
August	6,107,285	1,107,665	4,233,149	1,400,487	8,760,082	21,608,668
September	4,512,744	706,679	3,317,165	1,045,433	7,308,728	16,890,749
October	6,692,974	843,572	3,588,378	1,174,192	8,338,532	20,637,648
November	5,704,132	657,048	3,230,087	962,528	7,814,677	18,368,472
December	6,483,002	562,353	2,827,871	1,007,845	6,696,979	17,578,050
Totals	79,090,736	9,985,987	29,712,151	15,234,030	95,840,861	229,863,765

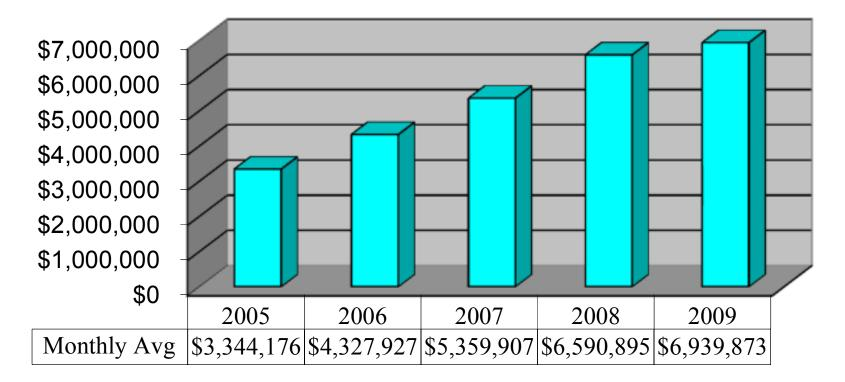
2009						Total
Month	Internet	Phone	<b>Toms River</b>	Vineland	Woodbridge	AW and OTW
January	7,482,425	769,531	3,339,894	1,336,680	7,608,995	20,537,525
February	6,807,608	631,282	3,358,313	1,330,247	7,811,043	19,938,493
March	7,815,292	798,120	3,637,743	1,323,101	7,981,681	21,555,937
April	6,088,335	775,463	3,269,699	1,291,415	7,503,519	18,928,431
May	8,808,995	957,670	4,215,055	1,685,133	8,684,142	24,350,995
June	6,903,473	813,896	3,627,249	1,253,676	7,053,837	19,652,131
July	6,502,491	913,991	3,698,063	1,171,984	7,560,179	19,846,708
August	7,906,841	927,814	3,897,492	1,326,382	8,120,620	22,179,149
September	5,781,252	619,427	3,070,705	1,043,205	7,191,506	17,706,095
October	6,784,652	720,385	3,375,383	1,043,734	7,981,149	19,905,303
November	7,338,038	752,701	3,000,020	1,234,618	7,500,542	19,825,919
December	5,059,076	519,245	2,404,819	938,394	6,367,930	15,289,464
Totals	83,278,478	9,199,525	40,894,435	14,978,569	91,365,143	239,716,150

	2005	2006	2007	2008	2009
January	2,764,228	3,771,295	4,373,002	5,289,656	7,482,425
February	2,981,316	4,293,436	5,046,474	7,247,379	6,807,608
March	3,342,326	4,937,729	5,722,697	7,354,161	7,815,292
April	3,431,741	4,460,261	5,120,070	7,589,413	6,088,335
May	4,071,602	4,616,701	6,241,428	9,537,059	8,808,995
June	3,491,680	4,840,820	5,827,328	6,668,004	6,903,473
July	3,622,625	4,083,244	6,012,208	5,904,927	6,502,491
August	3,507,896	4,851,855	6,255,077	6,107,285	7,906,841
September	2,967,236	3,727,832	5,128,798	4,512,744	5,781,252
October	3,416,376	3,768,029	5,310,442	6,692,974	6,784,652
November	3,318,465	4,392,715	4,680,288	5,704,132	7,338,038
December	3,214,626	4,191,210	4,601,071	6,483,002	5,059,076
_	40,130,115	51,935,126	64,318,882	79,090,736	83,278,478
- Monthly Avg	3,344,176	4,327,927	5,359,907	6,590,895	6,939,873

### NJAW - Internet Wagering (Comparison by Month)

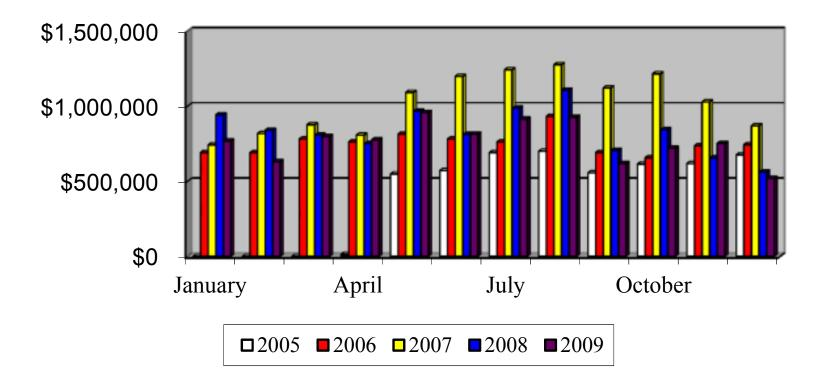


## NJAW - Internet Wagering (Monthly Average Handles)

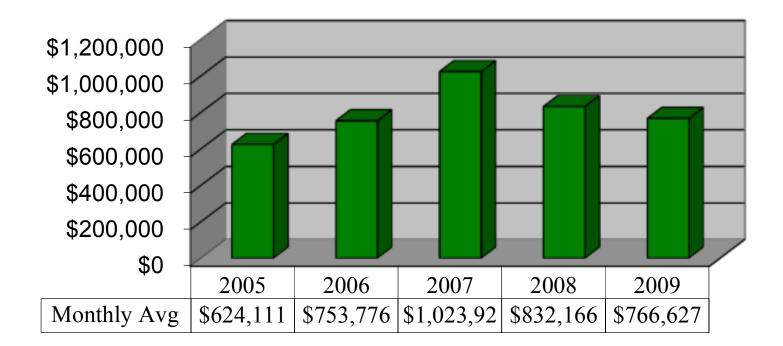


	2005	2006	2007	2008	2009
January	-	692,060	742,587	942,918	769,531
February	-	690,596	817,830	840,234	631,282
March	-	781,789	877,219	808,234	798,120
April	15,338	762,240	807,192	751,068	775,463
May	549,196	814,466	1,091,627	967,640	957,670
June	571,808	781,312	1,197,316	812,001	813,896
July	691,037	761,513	1,242,094	986,575	913,991
August	699,421	932,072	1,276,389	1,107,665	927,814
September	556,795	691,849	1,121,185	706,679	619,427
October	615,639	657,032	1,215,850	843,572	720,385
November	617,722	736,401	1,028,236	657,048	752,701
December	675,930	743,977	869,623	562,353	519,245
	4,992,886	9,045,307	12,287,148	9,985,987	9,199,525
Monthly Avg	624,111	753,776	1,023,929	832,166	766,627

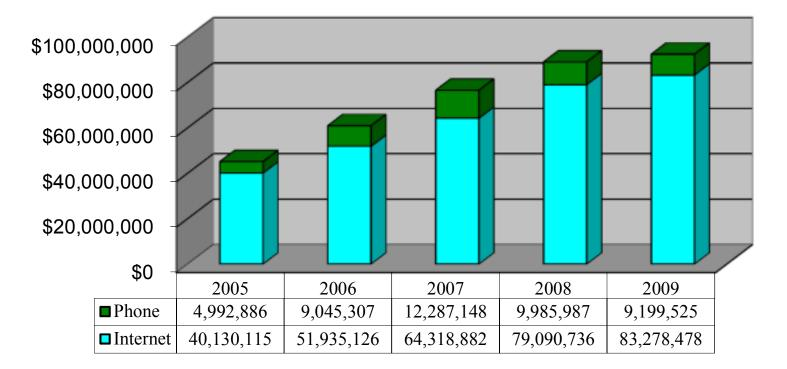
### NJAW - Phone Wagering (Comparison by Month)



## NJAW - Phone Wagering (Monthly Average Handles)



### NJAW - Annual Handles Internet and Phone Wagering Combined

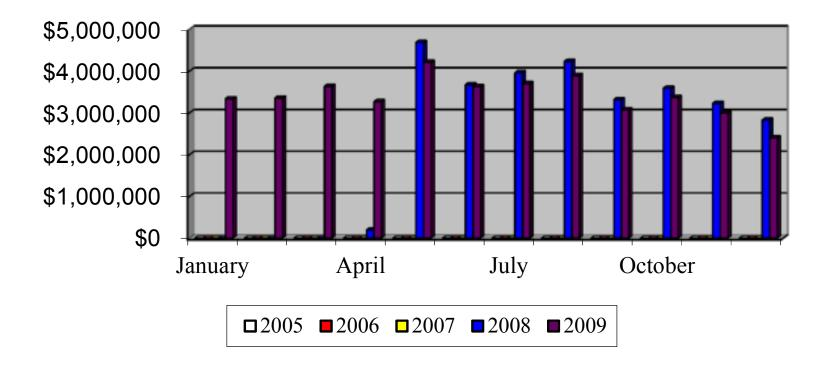


	2005	2006	2007	2008	2009
January	-	-	-	-	3,339,894
February	-	-	-	-	3,358,313
March	-	-	-	-	3,637,743
April	-	-	-	193,974	3,269,699
May	-	-	-	4,685,584	4,215,055
June	-	-	-	3,674,299	3,627,249
July	-	-	-	3,961,644	3,698,063
August	-	-	-	4,233,149	3,897,492
September	-	-	-	3,317,165	3,070,705
October	-	-	-	3,588,378	3,375,383
November	-	-	-	3,230,087	3,000,020
December	-	-	-	2,827,871	2,404,819
	-	-	-	29,712,151	40,894,435
—					

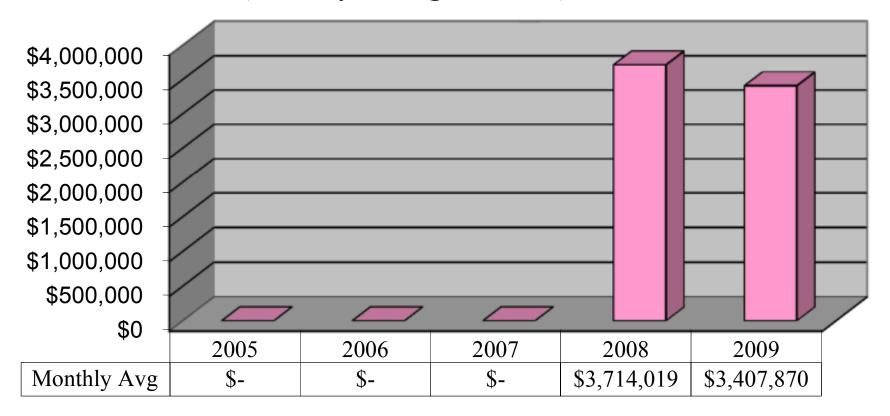
Monthly Avg

3,714,019 3,407,870

### Toms River OTW - Handle (Comparison by Month)

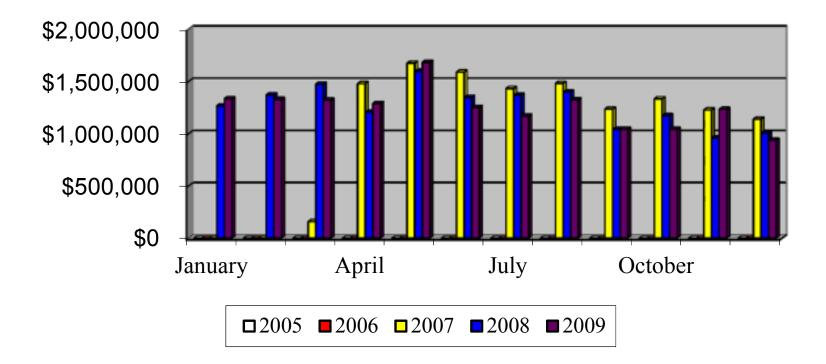


### **Toms River OTW** (Monthly Average Handles)

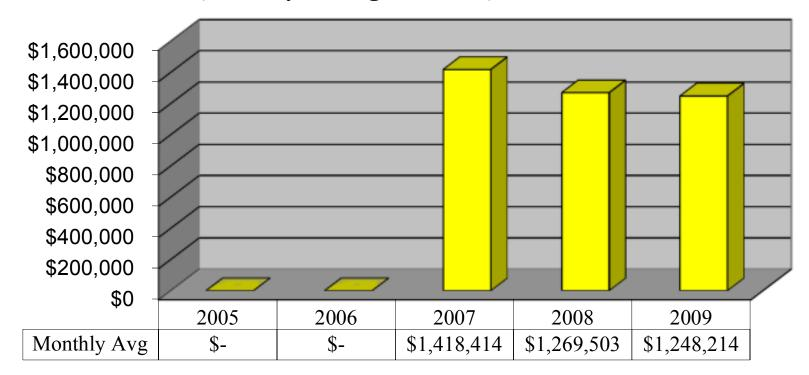


	2005	2006	2007	2008	2009
January	-	-	-	1,268,047	1,336,680
February	-	-	-	1,373,439	1,330,247
March	-	-	158,945	1,475,734	1,323,101
April	-	-	1,480,600	1,207,009	1,291,415
May	-	-	1,676,413	1,598,275	1,685,133
June	-	-	1,590,748	1,350,339	1,253,676
July	-	-	1,433,311	1,370,702	1,171,984
August	-	-	1,483,356	1,400,487	1,326,382
September	-	-	1,237,647	1,045,433	1,043,205
October	-	-	1,335,298	1,174,192	1,043,734
November	-	-	1,228,757	962,528	1,234,618
December	-	-	1,140,656	1,007,845	938,394
	-	-	12,765,730	15,234,030	14,978,569
Monthly Avg			1,418,414	1,269,503	1,248,214

## Vineland OTW - Handle (Comparison by Month)

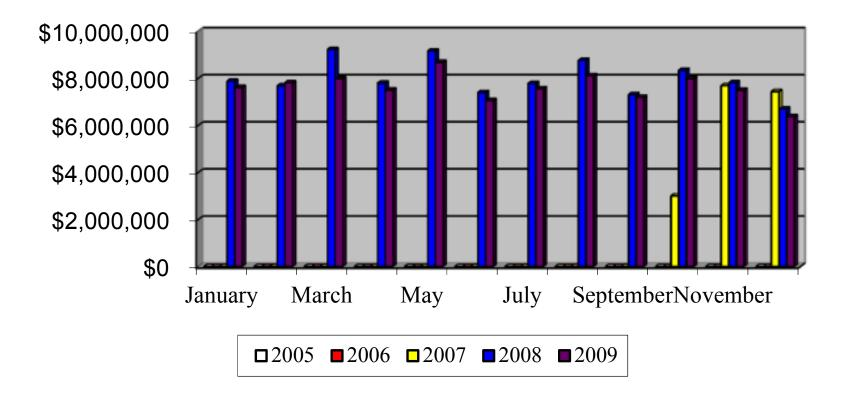


### Vineland OTW (Monthly Average Handles)

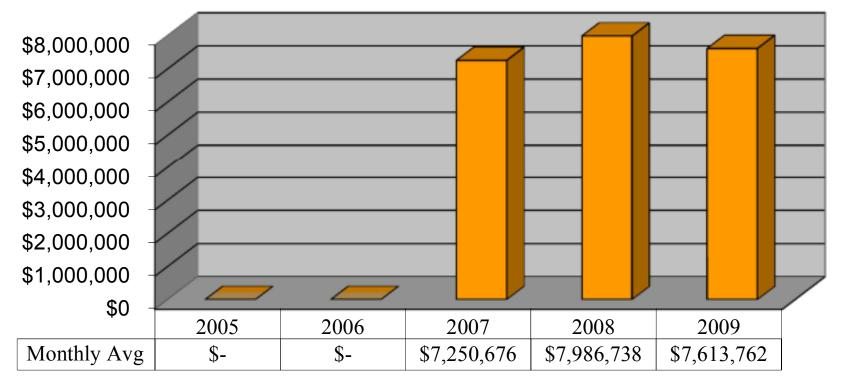


	2005	2006	2007	2008	2009
January	-	-	-	7,878,942	7,608,995
February	-	-	-	7,677,075	7,811,043
March	-	-	-	9,224,200	7,981,681
April	-	-	-	7,799,600	7,503,519
May	-	-	-	9,161,612	8,684,142
June	-	-	-	7,400,004	7,053,837
July	-	-	-	7,780,430	7,560,179
August	-	-	-	8,760,082	8,120,620
September	-	-	-	7,308,728	7,191,506
October	-	-	3,003,672	8,338,532	7,981,149
November	-	-	7,684,982	7,814,677	7,500,542
December	-	-	7,438,037	6,696,979	6,367,930
	-	-	18,126,690	95,840,861	91,365,143
Monthly Avg			7,250,676	7,986,738	7,613,762

### Woodbridge OTW - Handle (Comparison by Month)

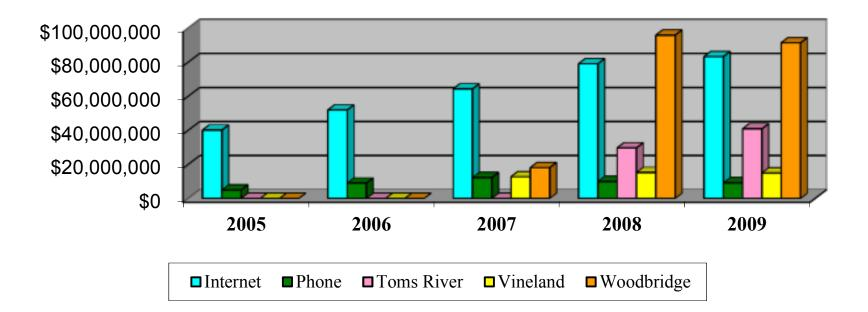


### Woodbridge OTW (Monthly Average Handles)



	Internet	Phone	Toms River	Vineland	Woodbridge	Total AW and OTW
2005	40,130,115	4,992,886	-	-	-	45,123,001
2006	51,935,126	9,045,307	-	-	-	60,980,433
2007	64,318,882	12,287,148	-	12,765,730	18,126,690	107,498,450
2008	79,090,736	9,985,987	29,712,151	15,234,030	95,840,861	229,863,765
2009	83,278,478	9,199,525	40,894,435	14,978,570	91,365,144	239,716,152

## Annual Handles - NJAW and OTW's 2005 - 2009



# Combined Annual Handles - NJAW and OTW's 2005 - 2009

