DaRec: A Disentangled Alignment Framework for Large Language Model and Recommender System

Xihong Yang^{1,2}, Heming Jing², Zixing Zhang², Jindong Wang², Huakang Niu², Shuaiqiang Wang², Yu Lu², Junfeng Wang², Dawei Yin², Xinwang Liu¹, En Zhu¹, Defu Lian³, Erxue Min^{2†}

Abstract—Benefiting from the strong reasoning capabilities, Large language models (LLMs) have demonstrated remarkable performance in recommender systems. Various efforts have been made to distill knowledge from LLMs to enhance collaborative models, employing techniques like contrastive learning for representation alignment. In this work, we prove that directly aligning the representations of LLMs and collaborative models is suboptimal for enhancing downstream recommendation tasks performance, based on the information theorem. Consequently, the challenge of effectively aligning semantic representations between collaborative models and LLMs remains unresolved. Inspired by this viewpoint, we propose a novel plug-and-play alignment framework for LLMs and collaborative models. Specifically, we first disentangle the latent representations of both LLMs and collaborative models into specific and shared components via projection layers and representation regularization. Subsequently, we perform both global and local structure alignment on the shared representations to facilitate knowledge transfer. Additionally, we theoretically prove that the specific and shared representations contain more pertinent and less irrelevant information, which can enhance the effectiveness of downstream recommendation tasks. Extensive experimental results on benchmark datasets demonstrate that our method is superior to existing state-ofthe-art algorithms.

Index Terms—Recommendation, Large Language Models, Semantic Alignment

I. Introduction

Recommender systems have become a hot spot recently, which play a crucial role in various applications, such as video streaming, social media, and e-commerce. Owing to the strong representation learning ability, deep neural network-based recommendation algorithms [1]–[4] have demonstrated impressive capabilities. More recently, large language models (LLMs) have exhibited strong reasonable proficiency in many tasks, e.g., vision task [5], [6], natural language processing [7], [8], and graph [9]. Several works explore the application of LLMs in recommendation tasks, including semantic representation alignment [10]–[15], representation augmentation [16]–[18], ranking function [19]–[21], etc.

Although various methods have explored the possibility of applying LLMs in recommender systems, most of them

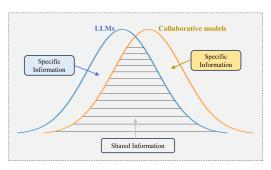


Fig. 1: Illustration of the information gap between LLMs and collaborative models. The noisy signals within the specific information of each aspect impede the alignment of shared information, leading to a decline in the quality of representation.

are hindered by two significant limitations: Firstly, LLMs have a huge number of parameters, it is quite arduous for LLMs to meet the low latency requirements for recommender systems. Secondly, LLMs always perform prediction with semantics ignoring the collaborative signal. Therefore, recent studies have explored semantic alignment methods [10]–[13] to transfer the semantic knowledge from LLMs to collaborative models by aligning their latent representations, aiming to improve the recommendation performance of existing collaborative models. However, due to the diverse nature of the interaction data employed in collaborative models compared to the nature language used for training LLMs, there exists a significant semantic gap between LLMs and recommendation tasks. Consequently, effectively aligning these two modalities poses a critical question. Some semantic alignment methods align the representations of collaborative models and LLMs via contrastive learning [10]–[12]. Intuitively, alignment strategies like contrastive learning could reduce the gap by pulling the positive samples close. However, directly aligning the representation in latent space may be suboptimal due to the neglect of potential specific information inherent to each modality, as illustrated in Fig.1. Inspired by this observation, we first theoretically investigate the representation gap in Theorem 1, proving that when the gap is zero, which means exactly aligning two representations from collaborative models and LLMs, the downstream recommendation tasks have to pay a price for the performance. Simply mapping representations with a zero gap into the same latent space would introduce irrelevant noise from the specific representation, leading to a

X. Yang, X. Liu and E. Zhu are with School of Computer, National University of Defense Technology, Changsha, 410073, China. (E-mail: xi-hong_edu@163.com)

H. Jing, Z. Zhang, J. Wang, H. Niu, Y. Lu, J. Wang, S. Wang, D. Yin, E. Min are with Baidu Inc, Beijing China.

D. Lian is with the Anhui Province Key Laboratory of Big Data Analysis and Application, School of Computer Science and Technology, University of Science and Technology of China, Hefei, Anhui 230000, China.

^{†:} Corresponding author.

decline in recommendation tasks performance.

Motivated by our theoretical findings, we align the semantic knowledge of LLMs and collaborative models by disentangling the representations instead of exactly aligning all representations. We propose a novel plug-and-play representation **D**isentangled **a**lignment framework for **Rec**ommendation model and LLMs, termed **DaRec**. To be specific, we first disentangle the representations into shared and specific components, reducing the negative impact of the specific information. Subsequently, the uniformity and orthogonal loss are designed to keep the informativity of representations. Finally, we design a structure alignment strategy at both local and global levels to effectively transfer the semantic knowledge. Our method is shown to yield shared and specific representations that contain more relevant and less irrelevant information for the recommendation tasks, as supported by our theoretical analysis.

In summary, the main contributions of this work can be summarized as:

- We provide a theoretical analysis to understand the impact
 of alignment strategy on recommendation performance.
 We prove that reducing the gap to zero between collaborative models and LLMs may not always benefit the
 performance when the gap between two models is large.
 To the best of our knowledge, this paper is the first work
 to demonstrate this phenomenon in mutual information
 perspective.
- Motivated by our theorem, we disentangle the representations into two components, i.e., shared and specific representations, regularized by orthogonality and uniformity. Moreover, we design a global and local structure alignment strategy to better transfer the semantic knowledge from LLMs to collaborative models.
- We theoretically prove that the shared and specific representations by our method contain more relevant information and less irrelevant information to the recommendation tasks. Extensive experiments on the benchmark datasets have demonstrated the effectiveness and superiority of our designed algorithms with several state-of-theart recommendation methods.

II. PRELIMINARY

This work proposes strategies to align the semantic representations of collaborative models and LLMs. Let $f_{\mathbf{C}}(\cdot)$ and $f_{\mathbf{L}}(\cdot)$ denote collaborative models and LLMs to obtain the corresponding representation in the latent space, respectively. Besides, \mathbf{D} and \mathbf{D} ' are two types of input for collaborative models and LLMs, i.e., review data and prompt. We use Y to indicate the target variable in the recommendation tasks. h denotes the prediction function. The representation in LLMs and collaborative models can be denoted as $\mathbf{E}^{\mathbf{L}}$ and $\mathbf{E}^{\mathbf{C}}$, respectively. Moreover, we define the mutual information between two representations as $I(\mathbf{E}^{\mathbf{C}}; \mathbf{E}^{\mathbf{L}})$, and use $H(Y|\mathbf{E}^{\mathbf{C}}, \mathbf{E}^{\mathbf{L}})$ to indicate the conditional entropy with two representations. $\ell_{CE}(\cdot)$ is the cross-entropy loss. The basic notations are summarized in Table I.

TABLE I: Notation Summary.

Notation	Meaning							
D	The input for collaborative models							
D'	The input for LLMs							
$\mathbf{E}^{\mathbf{L}}$	The representations of LLMs							
$\mathbf{E}^{\mathbf{C}}$	The representations of collaborative models							
Y	The target variable in the recommendation tasks							
$I(\mathbf{E^C}; \mathbf{E^L})$	The mutual information between two representation							
$H(Y \mathbf{E^C},\mathbf{E^L})$ N_U	The conditional entropy							
N_U	The number of users							
N_I	The number of items							
$\mathbf{S}(\cdot,\cdot)$	The cosine similarity							
R	The recommendation task							
C	The preference centers							
$\ell_{CE}(\cdot)$	The cross-entropy loss							

III. METHODOLOGY

In this section, we propose a disentangled alignment strategy for collaborative models and LLMs. The overall framework of our method is shown in Fig.2. We first conduct a theoretical analysis of how representation alignment affects downstream tasks, which serves as the rationale behind our approach. Inspired by this analysis, we design two regularization techniques to disentangle the representations in LLMs and collaborative models into two components, i.e., shared and specific representations. Subsequently, in order to facilitate knowledge transfer between LLM and collaborative models without resorting to potentially detrimental perfect alignment, we introduce a structure alignment strategy operating at both local and global scales. Finally, we define the loss function in our method. We introduce the details in the following sections.

A. Motivation

Although various alignment strategies between LLM and CM have been explored by several works [10]-[12], it is still an open question whether exactly aligning the semantic representations in the latent space is optimal for downstream recommendation tasks. An intuitive idea is to align the semantic representation of collaborative models and LLMs with a small gap. However, it is unclear how the alignment affects the downstream recommendation tasks. To address this problem, we present an illustration in Fig.1. Due to differences in data organization, training methods, and semantic features, there is a natural gap between the features of LLMs and collaborative models. Inspired by this idea, we conjecture that directly reducing the gap in the latent space does not always lead to better downstream recommendation tasks performance. Nevertheless, it is instructive to theoretically understand how to reduce the gap could be helpful. To this end, we first give a definition of the information gap: $\Delta p = |I(\mathbf{D}; Y) - I(\mathbf{D}'; Y)|$ to characterize the gap of the two types of model input towards the target label Y. It is independent of the encoder network $f_{\mathbf{C}(\cdot)}$ and $f_{\mathbf{L}(\cdot)}$. Therefore, Δp is a constant during the training procedure. In the following, we will provide a theorem. It demonstrates that the information gap will serve as a lower bound of the recommendation tasks error if we attempt to find the representations, which admit a zero gap. Therefore, the information gap is the price for exactly aligning different

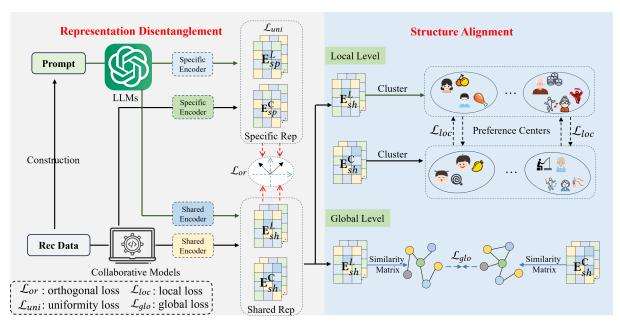


Fig. 2: Illustration of our proposed disentangled alignment strategy. In our method, we first disentangle the representation into shared and specific components with two exclusive encoders and introduce orthogonal and uniformity loss to guarantee informative representations. Then, based on the shared representation, we devise a structure alignment strategy at both global and local levels to enhance the transfer of semantic knowledge from LLMs to collaborative models.

representations extracted by collaborative models and LLMs. This theorem is presented as follows.

Theorem 1. For collaborative models encoder network $f_{C(\cdot)}$ and LLMs encoder network $f_{L(\cdot)}$, if the representations $E^C = f_C(D)$ and $E^L = f_L(D')$ are exactly aligned in the latent space, i.e., $E^C = E^L$, we have:

$$\inf_{h} \mathbb{E}_{p}[\mathcal{L}_{ce}(h(\boldsymbol{E^{C}},\boldsymbol{E^{L}}),Y)] - \inf_{h'} \mathbb{E}_{p}[\mathcal{L}_{ce}(h'(\boldsymbol{E^{C}},\boldsymbol{E^{L}}),Y)] \geq \Delta_{p}.$$

Theorem 1 indicates that the optimal recommendation error with the exactly aligned representations is at least Δp larger than we can obtain from the input data if the information gap between collaborative models and LLMs is large. Furthermore, since LLMs and collaborative models have different semantic scenarios and training procedures, there is specific information for each model. Performing exact alignment with all representations will introduce the specific information of collaborative models and LLMs. This specific information may be mutual interference, leading to the downstream recommendation tasks performance decreasing. Therefore, in this paper, we first disentangle the initial representations in both the collaborative model and LLM into specific representation and shared representation. Then, we design a structure alignment strategy at both local and global levels to perform a more slack alignment. We provide the proof in section.VIII.

B. Representation Disentanglement

Previous alignment strategy for collaborative models and LLMs aims to align the representation directly, e.g., contrastive learning. However, this practice may be suboptimal because collaborative models and LLMs contain different input data

types, training manners, and semantic scenarios, thus the direct alignment strategy would introduce the specific information, leading to the unpromising performance of downstream recommendation tasks. Inspired by this intuition, we design a representation disentanglement method to separate the representation into the specific and shared components for collaborative models and LLMs respectively.

Based on the representation of collaborative models and LLMs, we disentangle the representations into two components, i.e., specific representation and shared representation:

$$\mathbf{E}_{sp}^{\mathbf{C}} = f_{sp}^{\mathbf{C}}(\mathbf{E}^{\mathbf{C}}), \mathbf{E}_{sh}^{\mathbf{C}} = f_{sh}^{\mathbf{C}}(\mathbf{E}^{\mathbf{C}}),$$

$$\mathbf{E}_{sp}^{L} = f_{sp}^{\mathbf{L}}(\mathbf{E}^{L}), \mathbf{E}_{sh}^{L} = f_{sh}^{\mathbf{L}}(\mathbf{E}^{L}),$$
(1)

where $f_{sh}(\cdot)$ and $f_{sp}(\cdot)$ denote encoder network for the specific representation \mathbf{E}_{sp} and shared representation \mathbf{E}_{sh} , respectively. Here, we adopt MLP as the backbone network for $f_{sh}(\cdot)$ and $f_{sp}(\cdot)$.

To ensure the specific and the shared representation achieve unique and complementary information, we aim to perform orthogonal constraints on specific and shared representation by minimizing the following equation:

$$\mathcal{L}_{or} = \frac{1}{N} \sum_{i=1}^{N} (\mathbf{S}(\mathbf{E}_{sp_i}^{L}, \mathbf{E}_{sh_i}^{L}))^2 + \frac{1}{N} \sum_{i=1}^{N} (\mathbf{S}(\mathbf{E}_{sp_i}^{C}, \mathbf{E}_{sh_i}^{C}))^2,$$
(2)

where $\mathbf{S}(\cdot, \cdot)$ is the cosine similarity, N is the number of the user and item, i.e., $N = N_U + N_I$.

To avoid the specific representation being non-information noise for the model, we design a strategy to constrain the specific representation for both collaborative models and LLMs.

Algorithm 1 Disentangled Alignment Strategy for collaborative models and LLMs.

Input: LLM representation \mathbf{E}^L , Rec representation \mathbf{E}^C

Output: The Recommendation Results Res.

- 1: for e = 1 to $step_size$ do
- Disentangle representation into shared and specific with Eq.(1).
- 3: Calculate orthogonal, uniformity constrains with Eq.(2) and Eq.(3).
- 4: Obtain global and local structure of shared representation with Eq.(4) and Eq.(6).
- 5: Sort the preference centers with Eq.(8).
- 6: Calculate global and local structure alignment with Eq.(5) and Eq.(10).
- 7: Update entire network by minimizing \mathcal{L} in Eq. (11).
- 8: end for
- Inference with recommendation network to obtain the results Res.

Here, we adopt the uniformity loss [22] to the specific representation, which maximizes the pairwise Gaussian potential [23], [24]. The uniformity loss can be calculated as:

$$\mathcal{L}_{uni} = \log \underset{x,y \sim \mathbf{E}_{sp}^{C}}{\mathbb{E}} e^{-2||G(x) - G(y)||^{2}} + \log \underset{x,y \sim \mathbf{E}_{sp}^{L}}{\mathbb{E}} e^{-2||G(x) - G(y)||^{2}},$$
(3)

C. Structure Alignment

Inspired by the alignment methods [25]–[27] in other fields, in this paper, we attempt to design the alignment strategy from the structure perspective. The meaningful latent representation structure could preserve potential properties. Therefore, in this subsection, based on Section III-B, we utilize the shared representation for the structure alignment. Specifically, we introduce the method at both global and local levels. Detailed description is as follows.

1) Global Structure Alignment.: Based on the shared representation from collaborative models and LLMs, we design a structure alignment strategy at the global level. To be specific, we first calculate the similarity matrix about the shared representations, which can be expressed as:

$$\mathbf{S}_{C}^{G} = \mathbf{E}_{sh}^{C} (\mathbf{E}_{sh}^{C})^{\top}, \mathbf{S}_{L}^{G} = \mathbf{E}_{sh}^{L} (\mathbf{E}_{sh}^{L})^{\top},$$

$$(4)$$

where we use matrix multiplication to calculate Eq.(4). The shared representation is the concatenation of the user and item representation, which can be considered as the pair-wise instance for the user preference. Through Eq.(4), we could obtain the structure of the shared representation with all pair instances at the global level.

After that, we can align the structure of collaborative models and LLMs' shared representation as follows:

$$\mathcal{L}_{glo} = ||\mathbf{S}_C^G - \mathbf{S}_L^G||_F^2. \tag{5}$$

2) Local Structure Alignment.: To comprehensively align the representation structure of the collaborative models and LLMs, we explore the local structure in this subsection. Different from the global structure alignment from the pairwise relationship for all shared representations, the local structure is conducted from a coarse-grained perspective. To be specific, we attempt to use the preference to demonstrate the alignment. Therefore, we first obtain the user's preference in collaborative models and LLMs with shared representation. In this work, we conduct clustering operations in the shared representation as:

$$\mathbf{C}_C = f_C(\mathbf{E}_{sh}^C),$$

$$\mathbf{C}_L = f_C(\mathbf{E}_{sh}^L),$$
(6)

where $f_C(\cdot)$ is the clustering function, e.g., K-Means [28]. $\mathbf{C}_C \in \mathbb{R}^{K \times d}$ and $\mathbf{C}_L \in \mathbb{R}^{K \times d}$ indicate the cluster center of collaborative models and LLMs shared representation, respectively. K means the number of the preference centers.

Through Eq.(6), we could obtain the user preference in both collaborative models and LLMs with different semantic scenarios. Compared with the global structure alignment, the clustering operation could shrink the scale of the number of users and items. The preference of the user should remain consistent with the collaborative models and LLMs. However, it is a challenge how to align different preference centers rightly since there is no definite target information available. Therefore, we further design an adaptive preference-matching mechanism. The core idea of this mechanism is to seek the most similar preference center adaptively. Specifically, we calculate the Euclidean distance between i-th representation in the first preference cluster and j-th representation in the second preference cluster for all preference clusters in collaborative models and LLMs:

$$dis(\mathbf{C}_C^i, \mathbf{C}_L^j) = ||\mathbf{C}_C^i - \mathbf{C}_L^j||_2, \tag{7}$$

where i, j = 1, 2, ..., K. Then, we sort dis with a ascending order and adjust \mathbf{C}_C and \mathbf{C}_L , which can be presented as:

ind = Sort(
$$dis(\mathbf{C}_C^i, \mathbf{C}_L^j)$$
),
 $\mathbf{C}_C = \mathbf{C}_C[\text{ind}], \mathbf{C}_L = \mathbf{C}_L[\text{ind}],$ (8)

where Sort is the sort function in ascending order. ind indicates the index of the sorted preference cluster. Through this operation, the most similar pair-centers could be adjusted into the right position. Then, we mark the sorted centers and select unmarked vectors in **C** to recalculate the corresponding dis until all preference centers are sorted. In this way, the preference center in collaborative models and LLMs could be roughly corresponding. To perform our local alignment, we calculate the similarity matrix with cosine similarity between different preference centers in collaborative models and LLMs:

$$\mathbf{S}_{ij}^{\mathbf{C}} = \frac{(\mathbf{C}_C^i) \cdot (\mathbf{C}_L^j)}{\|\mathbf{C}_C^i\|_2 \|\mathbf{C}_L^j\|_2}.$$
 (9)

TABLE II: Dataset Summary.

Dataset	Users	Items	Interactions	Density		
Amazon-book	11,000	9,332	120,464	1.2e-3		
Yelp	11,091	11,010	166,620	1.4e-3		
Steam	23,310	5,237	316,190	2.6e-3		

Then, we minimize the following function to align the different preference centers at the local level:

$$\mathcal{L}_{loc} = \frac{1}{K} \sum_{i=1}^{K} (\mathbf{S}_{ii}^{\mathbf{C}} - 1)^2 + \frac{1}{K^2 - K} \sum_{i=1}^{K} \sum_{i \neq j} (\mathbf{S}_{ij}^{\mathbf{C}})^2, \quad (10)$$

where K is the number of cluster preference. Through minimizing Eq.(10), the same preference centers are forced to agree with each other, and different centers are encouraged to push away.

D. Optimization and Complexity

In this work, we propose a plug-and-play framework to better align the semantic representation of collaborative models and LLMs. The proposed method is jointly optimized by the following function:

$$\mathcal{L} = \mathcal{L}_{base} + \lambda (\mathcal{L}_{or} + \mathcal{L}_{uni} + \mathcal{L}_{glo} + \mathcal{L}_{loc}), \quad (11)$$

where \mathcal{L}_{base} is the loss function of the baseline, e.g., classification loss. λ indicates the trade-off parameters for the loss function. The detailed learning process of DaRec is shown in Algorithm.1. Here, we analyze the time and space complexity of our proposed loss function in DaRec. We use N and d to denote the number of samples and the dimension of the representation, respectively. For the orthogonal operation in \mathcal{L}_{or} , the time complexity is $\mathcal{O}(Nd)$. Moreover, the time complexity of the similarity operation in \mathcal{L}_{qlo} is $\mathcal{O}(N^2d)$. Besides, the uniformity loss \mathcal{L}_{uni} exhibits a time complexity of $\mathcal{O}(N^2d)$. Since the dimension of preference center **C** is $\mathbb{R}^{K\times d}$, the time complexity of \mathcal{L}_{loc} is $\mathcal{O}(K^2d)$. The overall time complexity of the proposed loss function can be approximated as $\mathcal{O}(N^2d + Nd + K^2d)$. Furthermore, the space complexity of the proposed loss function is $\mathcal{O}(N^2+N+K^2)$. In practice, we randomly sample \hat{N} instances for approximation to reduce both computational and space complexity. In Section.V-D3, we analyzed the impact of sampling size N on model performance. In conclusion, considering that $K \ll \hat{N}$, the time and space complexity of our proposed loss function are $\mathcal{O}(\hat{N}^2d + \hat{N}d)$ and $\mathcal{O}(\hat{N}^2 + \hat{N})$, respectively.

IV. THEORETICAL ANALYSIS

In this section, we explore the rationality of our proposed disentangled alignment framework from the theoretical perspective. We give the following notation for the sake of convenience. Let $\hat{\mathbf{E}}$ denote the concatenated shared and specific representations of our method, and use $\tilde{\mathbf{E}}$ to denote the representations extracted by the previous undisentangled methods. We have:

Theorem 2. For the recommendation downstream task R, the representations \widehat{E} contain more relevant information and less

irrelevant information than \widetilde{E} extracted by previous methods, which can be presented as:

$$I(\widehat{\boldsymbol{E}}^{\boldsymbol{D}}, \boldsymbol{R}) \ge I(\widetilde{\boldsymbol{E}}^{\boldsymbol{D}}, \boldsymbol{R}),$$

 $H(\widehat{\boldsymbol{E}}^{\boldsymbol{D}}|\boldsymbol{R}) \le H(\widetilde{\boldsymbol{E}}^{\boldsymbol{D}}|\boldsymbol{R}),$

$$(12)$$

where $I(\mathbf{E}^{\mathbf{D}}, \mathbf{R})$ means the mutual information between the representations and recommendation tasks, $H(\mathbf{E}^{\mathbf{D}}|\mathbf{R})$ denotes the entropy of the representation conditioned on recommendation tasks.

We provide the proof in section IX.

V. EXPERIMENT

In this section, we conduct experiments to evaluate the effectiveness of our proposed method. The specific effectiveness can be illustrated by answering the following questions.

- RQ1: How does our proposed disentangled alignment framework improve the performance of existing state-ofthe-art recommender methods?
- **RQ2**: How do the proposed modules influence the recommendation performance?
- RQ3: How do the hyper-parameters impact the performance of DaRec?
- **RQ4**: What is the preference center revealed by DaRec?

A. Experimental Settings

Benchmark Datasets. The experimental results are evaluated in three widely used benchmark datasets, including Amazon Book¹, Yelp², and Steam ³.

- The Amazon Book dataset contains user ratings and reviews for books. It includes user IDs, item IDs, ratings, and detailed reviews. Additionally, it provides rich metadata such as book titles, authors, categories, descriptions, and cover images. This dataset is extensively used for developing and evaluating recommendation algorithms and for conducting user behavior analysis, offering a comprehensive resource for real-world data. It contains 11,000 users, 9,332 items, and 120,464 interactions.
- The Yelp dataset is a user-business dataset that provides extensive textual and categorical information. It includes user reviews, business details, ratings, and metadata such as business categories, locations, and attributes. There are 11,091 users, 11,010 items, and 166,620 interactions in Yelp. It serves as a rich resource for studying user behavior and business interactions in real-world scenarios.
- The Steam dataset encompasses textual feedback from users on the Steam platform, featuring contributions from 23,310 users and covering 5,237 items, resulting in a total of 316,190 interactions. It includes user reviews, ratings, and diverse metadata related to games, such as titles, genres, and release dates. This dataset is extensively utilized in academic research for the development of

¹https://cseweb.ucsd.edu/ jmcauley/datasets/amazon/links.html
2https://www.yelp.com/dataset

³https://github.com/kang205/SASRec

TABLE III: Recommendation Performance on three datasets with six metrics. The best results are denoted in bold. † denotes results are statistically significant where the p-value is less than 0.5.

	Data			Amazo	on-book					Yo	elp					Sto	eam		
Backbone	Variants	R@5	R@10	R@20	N@5	N@10	N@20	R@5	R@10	R@20	N@5	N@10	N@20	R@5	R@10	R@20	N@5	N@10	N@20
	Baseline	0.0537	0.0872	0.1343	0.0537	0.0653	0.0807	0.039	0.0652	0.01084	0.0451	0.0534	0.068	0.05	0.0826	0.1313	0.0556	0.0665	0.083
	RLMRec-Con	0.0561	0.0899	0.1395	0.0562	0.0679	0.0842	0.0409	0.0685	0.1144	0.0474	0.0562	0.0719	0.0538	0.0883	0.1398	0.0597	0.0713	0.0888
GCCF	RLMRec-Gen	0.0551	0.0891	0.1372	0.0559	0.0675	0.0832	0.0393	0.0654	0.1074	0.0454	0.0535	0.0678	0.0532	0.0874	0.1385	0.0588	0.0702	0.0875
	Ours	0.0562 [†]	0.0906^{\dagger}	0.1413^{\dagger}	0.0563^{\dagger}	0.0684^{\dagger}	0.085^{\dagger}	0.0422 [†]	0.0713^{\dagger}	0.1205^{\dagger}	0.048^{\dagger}	0.0574^{\dagger}	0.0742^{\dagger}	0.0547 [†]	0.0900^{\dagger}	0.1415^{\dagger}	0.0603^{\dagger}	0.0721^{\dagger}	0.0896^{\dagger}
	Improvement	0.18%	0.78%	1.29%	0.18%	0.74%	0.95%	3.18%	4.09%	5.33%	1.27%	2.14%	3.20%	1.67%	1.93%	1.22%	1.01%	1.12%	0.90%
LightGCN	Baseline	0.057	0.0915	0.1411	0.0574	0.0694	0.0856	0.0421	0.0706	0.1157	0.0491	0.058	0.0733	0.0518	0.0852	0.1348	0.0575	0.0687	0.0855
	RLMRec-Con	0.0608	0.0969	0.1483	0.0606	0.0734	0.0903	0.0445	0.0754	0.123	0.0518	0.0614	0.0776	0.0548	0.0895	0.01421	0.0608	0.0724	0.0902
	RLMRec-Gen	0.0596	0.0948	0.1446	0.0605	0.0724	0.0887	0.0435	0.0734	0.1209	0.0505	0.06	0.0761	0.055	0.0907	0.1433	0.0607	0.0729	0.0907
	Ours	0.0628 [†]	0.0976^{\dagger}	0.1495^{\dagger}	0.0621^{\dagger}	0.0742^{\dagger}	0.091^{\dagger}	0.0461 [†]	0.0759^{\dagger}	0.1246^{\dagger}	0.0537^{\dagger}	0.0625^{\dagger}	0.0789^{\dagger}	0.0558 [†]	0.0917^{\dagger}	0.1456^{\dagger}	0.0609^{\dagger}	0.073^{\dagger}	0.0914^{\dagger}
	Improvement	3.29%	0.72%	0.81%	2.48%	1.09%	0.78%	3.60%	0.66%	1.30%	3.67%	1.79%	1.68%	1.45%	1.10%	1.61%	0.33%	0.14%	0.77%
	Baseline	0.0637	0.0994	0.1473	0.0632	0.0756	0.0913	0.0432	0.0722	0.1197	0.0501	0.0592	0.0753	0.0565	0.0919	0.1444	0.0618	0.0738	0.0917
	RLMRec-Con	0.0655	0.1017	0.1528	0.0652	0.0778	0.0945	0.0452	0.0763	0.1248	0.053	0.0626	0.079	0.0589	0.0956	0.1489	0.0645	0.0768	0.095
SGL	RLMRec-Gen	0.0644	0.1015	0.1537	0.0648	0.0777	0.0947	0.0467	0.0771	0.1263	0.0537	0.0631	0.0798	0.0574	0.094	0.1476	0.0629	0.0752	0.0934
	Ours	0.0667 [†]	0.102^{\dagger}	0.1536^{\dagger}	0.0662^{\dagger}	0.0785^{\dagger}	0.0952^{\dagger}	0.0471^{\dagger}	0.0785^{\dagger}	0.1284^{\dagger}	0.0545^{\dagger}	0.064^{\dagger}	0.081^{\dagger}	0.0599 [†]	0.0968^{\dagger}	0.15^{\dagger}	0.0655^{\dagger}	0.0778^{\dagger}	0.0958^{\dagger}
	Improvement	1.83%	0.29%	0.52%	1.53%	0.90%	0.74%	1.06%	1.82%	1.66%	1.49%	1.43%	1.50%	1.70%	1.26%	0.74%	1.55%	1.30%	0.84%
	Baseline	0.0618	0.0992	0.1512	0.0619	0.0749	0.0919	0.0467	0.0772	0.1254	0.0546	0.0638	0.0801	0.0564	0.0918	0.1436	0.0618	0.0738	0.0915
	RLMRec-Con	0.0633	0.1011	0.1552	0.0633	0.0765	0.0942	0.047	0.0784	0.1292	0.0546	0.0642	0.0814	0.0582	0.0945	0.1482	0.0638	0.076	0.0942
SimGCL	RLMRec-Gen	0.0617	0.0991	0.1524	0.0622	0.0752	0.0925	0.0464	0.0767	0.1267	0.0541	0.0634	0.0803	0.0572	0.0929	0.1456	0.0627	0.0747	0.0926
	Ours	0.0648 [†]	0.103^{\dagger}	0.1563^{\dagger}	0.0651^{\dagger}	0.0781^{\dagger}	0.0954^{\dagger}	0.0479 [†]	0.0804^{\dagger}	0.1317^{\dagger}	0.0553^{\dagger}	0.0656^{\dagger}	0.0831^{\dagger}	0.0588 [†]	0.095^{\dagger}	0.1497^{\dagger}	0.0642^{\dagger}	0.0762^{\dagger}	0.0947^{\dagger}
	Improvement	2.37%	1.88%	0.71%	2.84%	2.09%	1.27%	1.91%	2.55%	1.93%	1.28%	2.18%	2.09%	1.03%	0.53%	1.01%	0.63%	0.26%	0.53%
	Baseline	0.0662	0.1019	0.1517	0.0658	0.078	0.0943	0.0468	0.0778	0.1249	0.0543	0.064	0.08	0.0561	0.0915	0.1437	0.0618	0.0736	0.0914
	RLMRec-Con	0.0665	0.104	0.1563	0.0668	0.0798	0.0968	0.0486	0.0813	0.1321	0.0561	0.0663	0.0836	0.0572	0.0929	0.1459	0.0627	0.0747	0.0927
DCCF	RLMRec-Gen	0.0666	0.1046	0.1559	0.067	0.0801	0.0969	0.0475	0.0785	0.1281	0.0549	0.0646	0.0815	0.057	0.0918	0.143	0.0625	0.0741	0.0915
	Ours	0.0677 [†]	0.1045	0.1582^{\dagger}	0.0674^{\dagger}	0.0807^{\dagger}	0.0981^{\dagger}	0.0495	0.0826^{\dagger}	0.1352^{\dagger}	0.0569^{\dagger}	0.0673^{\dagger}	0.0850^{\dagger}	0.0586 [†]	0.0938^{\dagger}	0.1479^{\dagger}	0.0638^{\dagger}	0.0751^{\dagger}	0.0937^{\dagger}
	Improvement	1.65%	-0.10%	1.48%	0.60%	0.75%	1.24%	1.85%	1.60%	2.35%	1.43%	1.51%	1.67%	2.45%	0.97%	1.37%	1.75%	0.54%	1.08%
AutoCF	Baseline	0.0689	0.1055	0.1536	0.0705	0.0828	0.0984	0.0469	0.0789	0.128	0.0547	0.0647	0.0813	0.0519	0.0853	0.1358	0.0572	0.0684	0.0855
	RLMRec-Con	0.0695	0.1083	0.1586	0.0704	0.0837	0.1001	0.0488	0.0814	0.1319	0.0562	0.0663	0.0835	0.054	0.0876	0.1372	0.0593	0.0704	0.0872
	RLMRec-Gen	0.0693	0.1069	0.1581	0.0701	0.083	0.0996	0.0493	0.0828	0.133	0.0572	0.0677	0.0848	0.0539	0.0888	0.1410	0.0593	0.071	0.0886
	Ours	0.0714^{\dagger}	0.1102^{\dagger}	0.159^{\dagger}	0.0725^{\dagger}	0.0856^{\dagger}	0.1016^{\dagger}	0.0512	0.0841^{\dagger}	0.1344^{\dagger}	0.059^{\dagger}	0.0691^{\dagger}	0.0861^{\dagger}	0.0554↑	0.0900^{\dagger}	0.1422^{\dagger}	0.0604^{\dagger}	0.0719^{\dagger}	0.0895^{\dagger}
	Improvement	2.73%	1.75%	0.25%	2.98%	2.27%	1.50%	3.85%	1.57%	1.05%	3.15%	2.07%	1.53%	2.59%	1.35%	0.85%	1.85%	1.27%	1.02%

TABLE IV: Recommendation Performance with LLMs-enhanced Methods on two datasets.

	Data	Amazo	n-book	Yelp			
Backbone	Variants	R@20	N@20	R@20	N@20		
	Baseline	0.1411	0.0856	0.1157	0.0733		
LightGCN	RLMRec-Con	0.1483	0.0903	0.123	0.0776		
	RLMRec-Gen	0.1446	0.0887	0.1209	0.0761		
	KAR	0.1416	0.0863	0.1194	0.0756		
	Ours	0.1495	0.091	0.1246	0.0789		
SGL	Baseline	0.1473	0.0913	0.1197	0.0753		
	RLMRec-Con	0.1528	0.0945	0.1248	0.079		
	RLMRec-Gen	0.1537	0.0947	0.1263	0.0798		
	KAR	0.1372	0.0875	0.1208	0.0790		
	Ours	0.1536	0.0952	0.1284	0.081		

recommendation systems, sentiment analysis, and various other machine learning applications. It offers a valuable resource for investigating user behavior and preferences within the gaming context, facilitating a deeper understanding of user engagement and interaction dynamics in digital entertainment.

A detailed description of the dataset is shown in Table.II. Following previous works [29], [30], we filter out the interactions with the ratings below 3 in all datasets for data preprocessing. Moreover, we adopt the sparse splitting with a 3:1:1 ratio for all datasets.

Compared Methods In this paper, we compare our proposed alignment framework DaRec into six baselines, i.e., GCCF [31], LightGCN [32], SGL [33], SimGCL [34], DCCF [35], and AutoCF [36], RLMRec [10], and KAR [17]. The details of baselines are described as follows.

- GCCF empirically demonstrates that removing nonlinearities improves recommendation performance. The authors design a residual network structure for collaborative filtering with user-item interaction modeling.
- LightGCN simplifies the design of Graph Convolutional Networks (GCNs) for recommendation tasks. It learns

user and item embeddings through linear propagation operations on the user-item interaction graph. This simplification makes the model easier to implement and train.

- SGL explores self-supervised learning with a useritem graph. It generates augmented views through node dropout, edge dropout, and random walk. Theoretical analyses indicate that SGL can effectively mine hard negatives.
- SimGCL reveals that graph augmentation is important for recommendation performance. Instead of using complex data augmentations to the embeddings, SimGCL generates views in a simpler way.
- DCCF addresses two questions in graph contrastive recommendation: the oversight of user-item interaction behaviors and the presence of noisy information in data augmentation. It implements disentanglement for self-supervised learning in an adaptive manner.
- AutoCF designs a unified recommendation framework that automatically conducts data augmentation. It enhances the model's discriminative capacity by employing contrastive learning strategies.
- RLMRec proposes a paradigm integrating Large Language Models (LLMs) with recommendation models. It aligns auxiliary textual information in the semantic space through cross-view alignment.
- KAR leverages comprehensive world knowledge by introducing factorization prompting.

Evaluation Metrics. The recommendation performance is evaluated using two widely used metrics: Recall@K and NDCG@K. These metrics are applied under the all-ranking protocol [37], which evaluates the top-K items selected from the entire set of items that were not interacted with by the users.

Training Details. The experiments are conducted on the PyTorch deep learning platform with the 32G V100. For the

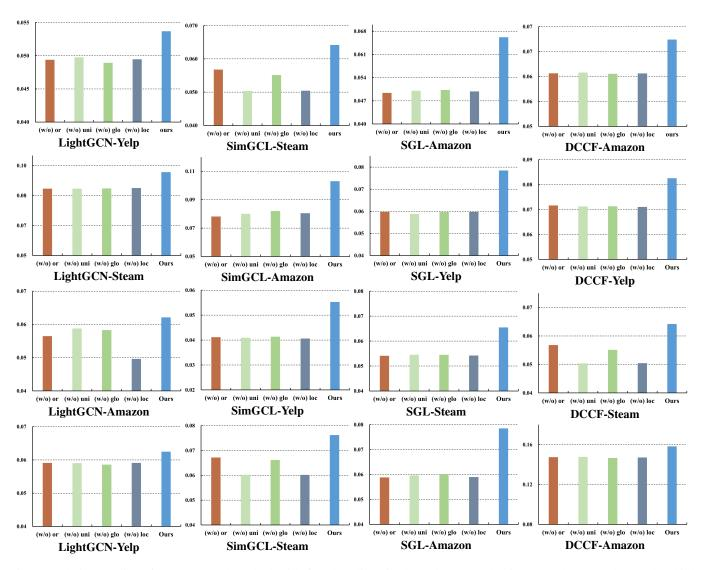


Fig. 3: Ablation studies of our proposed method with four baselines in three datasets. The first row, the second row, the third row and the fouth row correspond with Recall@5, Recall@10, NDCG@5, NDCG@10 Metric, respectively.

baselines, we adopt their source with original settings. In our model, the learning rate is set to 1e-3 for all datasets and baselines with Adam optimizer. Following RLMRec [10], we combine the system prompt and the user/item profile to generate the prompt. Moreover, we utilize the GPT-3.5-turbo and text-embedding-ada-002 [38] to generate the representations $\mathbf{E^L}$. Moreover, we set the trade-off hyper-parameter λ as 0.1 for all datasets and baselines. The sampling number \hat{N} is set to 4096 for all experiments. The code of our DaRec is released in 4 .

B. Performance Comparison (RQ1)

To demonstrate the effectiveness and superiority of our proposed DaRec, in this subsection, we conduct experiments with nine state-of-the-art baselines on three datasets with six metrics. The compared algorithms can be roughly divided into two categories, i.e., traditional collaborative filtering methods (GCCF [31], LightGCN [32], SGL [33], SimGCL [34], DCCF [35], AutoCF [36]), and LLMs-enhanced recommendation methods (RLMRec-Con [10], RLMRec-Gene [10], KAR [17]). Here, RLMRec-Con and RLMRec-Gene denote two methods in RLMRec [10].

In this work, we design a plug-and-play disentangled framework for better aligning the collaborative models and LLMs. The results are shown in Table.III and Table.IV. From the results, we could observe as follows.

 Compared with the traditional collaborative filtering methods (GCCF [31], LightGCN [32], SGL [33], SimGCL [34], DCCF [35], AutoCF [36]), our proposed DaRec could achieve better recommendation performance. The reason we analyze this is that the representations are enhanced by the LLMs, leading to more semantic information for the representations.

⁴https://anonymous.4open.science/r/DaRec-AB29.

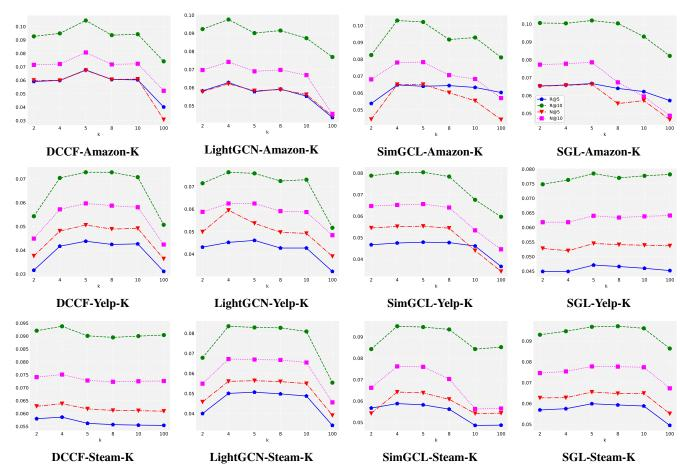


Fig. 4: Sensitive analysis with four baselines in three datasets for hyper-parameter K.

- LLMs-enhanced recommendation methods (RLMRec [10] and KAR [17]) achieve sub-optimal recommendation performance compared with our proposed method. We conjecture that we could perform a better alignment for collaborative models and LLMs with our disentangled alignment strategy.
- Our proposed DaRec outperforms other recommendation methods in three datasets with six metrics. Taking the results of AutoCF on the Yelp dataset for example, with our plug-and-play framework, DaRec improves the AutoCF to exceed the second-best recommendation method by margins of 3.85%, 1.57%, 3.15%, 2.07% in R@5, R@10, N@5, and N@10, respectively.

C. Ablation Study (RQ2)

Our proposed method contains the orthogonal loss, the uniformity loss, the global loss, and the local loss. In this subsection, we conduct ablation studies to verify the effectiveness of our designed modules. To be specific, we utilize "(w/o) or", "(w/o) uni", "(w/o) glo", and "(w/o) loc" to denote reduced models by individually removing the orthogonal loss, the uniformity loss, the global loss, and the local loss. The results are shown in Fig.3. From the results, we could observe that the removal of any of the designed losses leads to a

noticeable decline in recommendation performance, indicating that each loss contributes to the overall performance. We further analyze the reasons as follows.

- Instead of exactly aligning all representations from collaborative models and LLMs, we disentangle the representation into two components, i.e., specific and shared representation. The orthogonal loss and the uniformity loss could effectively keep informative.
- The global and local structure alignment strategies could better transfer the semantic knowledge from LLMs to collaborative models. Compared with the previous alignment strategy, our designed structure methods could benefit the model to obtain better performance by modeling the structure of the representations.

D. Hyper-parameter Analysis (RQ3)

1) Sensitivity Analysis of Cluster Number K: In this subsection, we conduct experiments to evaluate the influence of the parameter K, which represents the number of preference centers. We varied the value of K within the range of $\{2,4,5,8,10,100\}$. The results are shown in Fig. 4. Based on the results, we have the following observations.

• The model achieve best recommendation performance when K is in [4,8]. When K takes extreme values, e.g.,

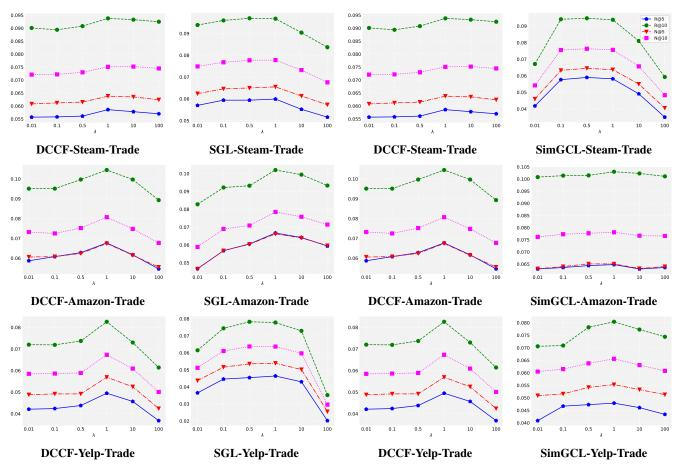


Fig. 5: Sensitive analysis with four baselines in three datasets for hyper-parameter trade-off parameter λ , respectively.

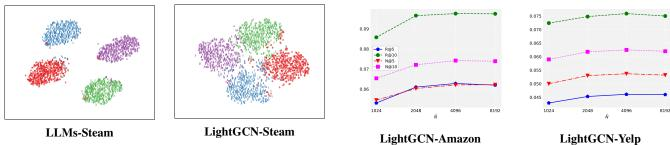


Fig. 6: 2D *t*-SNE visualization of the shared representation on Steam dataset from LLMs and LightGCN [32].

K=100, the performance will decrease dramatically. We speculate that this is because the interest centers become

true preferences of users.

• A similar situation occurs when K=2, where having too few interest centers fails to effectively capture the diverse preferences of users.

too scattered, making it difficult to accurately reflect the

2) Sensitivity Analysis of trade-off hyper-parameters: Furthermore, we conduct experiments to evaluate the robustness of our proposed DaRec for the trade-off parameter λ . Here, we investigated the values of trade-off parameters in the range

of $\{0.01, 0.1, 0.5, 1.0, 10, 100\}$. The experimental results are shown in Fig. 5. We could obtain the following observations.

Fig. 7: Sensitive analysis for the sampling number \hat{N} .

- When the value of trade-off is set to extreme values, e.g., 0.01 or 100, the recommendation performance tends to decrease. Extreme values can disrupt the balance between different loss components.
- The collaborative models achieve promising performance when the trade-off values in [0.1, 1.0].
- 3) Sensitivity Analysis of sampling size \hat{N} : Moreover, in this subsection, we implement experiments to verify the influence of the sampling number \hat{N} on recommendation performance. The experimental results are shown in Fig.7.

For our experimental setup, we employ LightGCN [32] as the backbone and utilized datasets from Amazon and Yelp to implement the experiments. We explore the values of sampling number within the range of {1024, 2048, 4096, 8192}. From the results, we could observe as follows.

- When the sampling number is set to a lower value, such as $\hat{N}=1024$, the recommendation performance is suboptimal. We attribute this to the fact that a small sample size fails to accurately approximate the distribution of the entire dataset.
- The recommendation performance stabilizes when the sampling number \hat{N} is within the range of [4096, 8192]. To balance performance and computational efficiency, we have opted to set the sampling number to 4096 for all subsequent experiments.

E. Visualization Analysis (RQ4)

In this subsection, we conduct visualization analysis to demonstrate the user preference, i.e., the inherent interest clustering structure. To be specific, we utilize the t-SNE algorithm [39] to show the clustering results. We perform t-SNE on the representation $\mathbf{E}^{\mathbf{C}}$ and $\mathbf{E}^{\mathbf{L}}$ from collaborative models and LLMs, repectively. Here, we use the LightGCN [32] as the collaborative model to obtain the $\mathbf{E}^{\mathbf{C}}$. The visualization results are shown in Fig.6, we can observe that our proposed DaRec approach successfully captures and represents the underlying interest clusters.

VI. RELATED WORK

A. GNN-based Recommendation

Within the realm of recommender systems, collaborative filtering stands as a cornerstone technology, exerting a significant influence on the operation of these systems. Moreover, Graph Neural Networks (GNNs) have become a research spot recently [40]-[43]. Existing methods always utilize GNNs, such as LightGCN [32], NGCF [29] and GCCF [31], to model the historical user-item interactions, thereby facilitating the capture of more complex relationships. Nonetheless, the implicit feedback data from users frequently contains considerable noise, which can compromise the performance of these Graph Neural Network (GNN)-based methods. In response to the aforementioned challenges, a self-supervised learning method, commonly referred to as contrastive learning [44]-[47], takes precedence. Representative approaches, such as SGL [33], LightGCL [48], and NCL [49], employ the contrastive augmented data to boost the robustness of the whole recommendations and take out more promising performance.

B. Large Language Models

As the adoption of LLMs [50], [51] becomes more widespread, the challenge of how to efficiently adapt these models for recommender systems has emerged as a pivotal research focus within the recommendation community [52]–[54]. Several researchers [10]–[12], [55] take a step forward to study how to integrate the powerful representation ability of large language models into the recommendation system by

using the contrastive learning mentioned above. For example, RLMRec [10] utilizes contrastive and generative alignment techniques to align CF-side relational embeddings with LLMsside semantic representations, such strategic integration effectively combines the advantages of general recommenders with those of Language Models, creating a robust system that leverages the strengths of both. ControlRec [11] narrows the semantic gap between language models and general recommenders via two auxiliary contrastive objectives, enhancing the performance of the proposed model by improving the ability to integrate the two types of data sources. CTRL [12] handles tabular data and transformed textual data as two separate modalities, harnessing the power of contrastive learning for a more precise alignment and integration of knowledge. While the aforementioned methods have made noteworthy advancements, we have theoretically demonstrated that such methods, which depend solely on direct alignment, may produce unsatisfactory results. To address this issue, our approach employs a disentangled alignment strategy for both the collaborative models and LLMs. This implementation will lead to substantial enhancements in the performance of LLMsbased recommender systems.

VII. CONCLUSION

In this work, we present a novel plug-and-play structure framework for aligning collaborative models and LLMs. We first theoretically analyze that reducing the gap to zero may not always lead to promising performance. Therefore, we disentangle the representation into two components, i.e., shared and specific parts. Moreover, we design a structure alignment strategy at both local and global levels to explore the structure of the shared representation. We further provide proof that the shared and specific representations obtained by our method contain more relevant and less irrelevant information with downstream recommendation tasks. Extensive experimental results on benchmark datasets show the effectiveness of our method.

VIII. PROOF OF THEOREM 1

Proof. Consider the joint mutual information, $I(\mathbf{E}^{\mathbf{C}}, \mathbf{E}^{\mathbf{L}}; Y)$. By the chain rule, we have the following decompositions:

$$I(\mathbf{E}^{\mathbf{C}}, \mathbf{E}^{\mathbf{L}}; Y) = I(\mathbf{E}^{\mathbf{C}}; Y) + I(\mathbf{E}^{\mathbf{L}}; Y | \mathbf{E}^{\mathbf{C}})$$

= $I(\mathbf{E}^{\mathbf{L}}; Y) + I(\mathbf{E}^{\mathbf{C}}; Y | \mathbf{E}^{\mathbf{L}}).$ (13)

Since the collaborative model's representation $\mathbf{E}^{\mathbf{C}}$ and LLMs representation $\mathbf{E}^{\mathbf{L}}$ are exactly aligned by various strategies, e.g., contrastive learning, we have:

$$I(\mathbf{E}^{\mathbf{L}}; Y | \mathbf{E}^{\mathbf{C}}) = I(\mathbf{E}^{\mathbf{C}}; Y | \mathbf{E}^{\mathbf{L}}) = 0, \tag{14}$$

Therefore.

$$I(\mathbf{E}^{\mathbf{C}}, \mathbf{E}^{\mathbf{L}}; Y) = I(\mathbf{E}^{\mathbf{L}}; Y) = I(\mathbf{E}^{\mathbf{C}}; Y). \tag{15}$$

On the other hand, by the celebrated data-processing inequality, we have:

$$I(\mathbf{E}^{\mathbf{C}}; Y) \le I(\mathbf{D}; Y),$$

$$I(\mathbf{E}^{\mathbf{L}}; Y) \le I(\mathbf{D}^{\mathbf{c}}; Y).$$
(16)

Thus, we have the chain of inequalities:

$$I(\mathbf{E}^{\mathbf{C}}, \mathbf{E}^{\mathbf{L}}; Y) = \min\{I(\mathbf{E}^{\mathbf{C}}; Y), I(\mathbf{E}^{\mathbf{L}}; Y)\}$$

$$\leq \min\{I(\mathbf{D}; Y), I(\mathbf{D}^{\mathbf{i}}; Y)\}$$

$$\leq \max\{I(\mathbf{D}; Y), I(\mathbf{D}^{\mathbf{i}}; Y)\}$$

$$\leq I(\mathbf{D}, \mathbf{D}^{\mathbf{i}}; Y),$$
(17)

where the last inequality follows from the fact that joint mutual information $I(\mathbf{D}, \mathbf{D}'; Y)$ is at least as larger as any one of $I(\mathbf{D}; Y)$ and $I(\mathbf{D'}; Y)$. Thus, with the variational form of the conditional entropy, we have:

$$\inf_{h} \mathbb{E}_{p}[\ell_{CE}(h(\mathbf{E}^{\mathbf{C}}, \mathbf{E}^{\mathbf{L}}), Y)] - \inf_{h'} \mathbb{E}_{p}[\ell_{CE}(h'(\mathbf{E}^{\mathbf{C}}, \mathbf{E}^{\mathbf{L}}), Y)]$$

$$= H(Y|\mathbf{E}^{\mathbf{C}}, \mathbf{E}^{\mathbf{L}}) - H(Y|\mathbf{D}, \mathbf{D}')$$

$$= I(\mathbf{D}, \mathbf{D}'; Y) - I(\mathbf{E}^{\mathbf{C}}, \mathbf{E}^{\mathbf{L}}; Y)$$

$$\geq \max\{I(\mathbf{D}; Y), I(\mathbf{D}'; Y)\} - \min\{I(\mathbf{D}; Y), I(\mathbf{D}'; Y)\}$$

$$= H(Y|\mathbf{E}^{\mathbf{C}}, \mathbf{E}^{\mathbf{L}}) - H(Y|\mathbf{D}, \mathbf{D}')$$

$$= \Delta_{p}.$$
(18)

IX. PROOF OF THEOREM 2

To prove Theorem 12, we define some notations, Let **D** be the model input and \mathbf{E}_{sh}^* be the optimal shared representation in both collaborative models and LLMs. We first introduce the following lemmas:

Lemma 1. For the input **D**, we have $E_{sh} = f_{sh}^{\mathbf{D}}(\mathbf{D}) = \rho(E_{sh}^*)$, where $\rho(\cdot)$ is an invertible function.

Lemma 2. With the representations \hat{E} extracted by our DaRec and \vec{E} extracted by previous methods in recommendation tasks **R**, we have:

$$I(\widehat{E}, D', R) = I(\widetilde{E}, D', R) = I(D, D', R),$$

$$H(\widehat{E}) - H(\widetilde{E}) = H(\widehat{E}|D') - H(\widetilde{E}|D'),$$
(19)

where D and D' are the two types for the collaborative models and LLMs, respectively.

Remark: Through Lemma.1, the optimal shared representation and the shared representation learned by our model can be transformed from each other with the invertibility function $\rho(\cdot)$. Therefore, we could extract the complete shared representation. Here we give the following proof for Lemma.1.

Proof. In our method, we split the representation into specific and shared components, which denotes that shared representations from LLMs and collaborative models are exactly aligned, i.e., $\mathbf{E}_{sh}^L = \mathbf{E}_{sh}^C$, we have:

$$\mathbf{E}_{sh}^{L} = \mathbf{E}_{sh}^{C},$$

$$f_{sh}^{\mathbf{D}}(\mathbf{D}) = f_{sh}^{\mathbf{D'}}(\mathbf{D'}),$$
(20)

where **D** and **D'** are the input for collaborative models and LLMs. $f_{sh}^{\mathbf{D}}(\cdot)$ and $f_{sh}^{\mathbf{D}}(\cdot)$ indicate the encoder network to

obtain the shared specific representation for collaborative models and LLMs. Here, we adopt the MLP as the backbone network for the encoder network. According Eq.2, the specific representation \mathbf{E}_{sp} and the shared representation \mathbf{E}_{sh} are expected to be independent. We assume that $f_{sh}^{\mathbf{D}}(\cdot)$, $f_{sh}^{\mathbf{D'}}(\cdot)$ are invertible, and we utilize g_{sh}^{D} to denote $f_{sh}^{\mathbf{D}}$. Besides, let \mathbf{E}_{sh}^{*} and $\mathbf{E}_{sp}^{\mathbf{D}*}$, $\mathbf{E}_{sp}^{\mathbf{D'}*}$ indicate the optimal shared and specific representations, which are also independent. With the encoder network $f_{sh}^{\mathbf{D}}(\cdot)$ and $f_{sh}^{\mathbf{D'}}(\cdot)$, we can transform Eq.(20) into:

$$f_{sh}^{\mathbf{D}} \begin{pmatrix} \begin{bmatrix} \mathbf{E}_{sh}^* \\ \mathbf{E}_{sp}^{\mathbf{D}*} \end{bmatrix} \end{pmatrix} = f_{sh}^{\mathbf{D}'} \begin{pmatrix} \begin{bmatrix} \mathbf{E}_{sh}^* \\ \mathbf{E}_{sp}^{\mathbf{D}'*} \end{bmatrix} \end{pmatrix}. \tag{21}$$

Therefore, to prove the shared representation extracted function $f_{sh}^{\mathbf{D}}(\cdot)$ can extract the complete shared information, we only have to demonstrate $f_{sh}(\cdot)$ is the function of only \mathbf{E}_{sh}^* but the not the function of \mathbf{E}_{sp}^* . To this end, we calculate the Jacobian of $f_{sh}(\cdot)$ to analyze the first-order partial derivatives of $f_{sh}(\cdot)$ and $f_{sp}(\cdot)$ w.r.t. \mathbf{E}_{sh}^* and \mathbf{E}_{sp}^* . Let $\theta^{\mathbf{D}}$ as the $[\mathbf{E}_{sh}^{*\mathsf{T}}, (\mathbf{E}_{sp}^{\mathbf{D}*})\mathsf{T}]\mathsf{T}$. The Jacobian matrices of $f_{sh}^{\mathbf{D}}(\cdot)$ can be calculate as:

$$\mathbf{J}^{\mathbf{D}} = \begin{bmatrix} \mathbf{J}_{11}^{\mathbf{D}} & \mathbf{J}_{12}^{\mathbf{D}} \\ \mathbf{J}_{21}^{\mathbf{D}} & \mathbf{J}_{22}^{\mathbf{D}} \end{bmatrix}, \tag{22}$$

where the elements can be presented as:

$$[\mathbf{J}_{11}^{\mathbf{D}}]_{i,j} = \frac{\partial [f_{sh}^{\mathbf{D}}(\theta)^{\mathbf{D}}]_{i}}{\partial \mathbf{E}_{sh_{j}}^{\mathbf{D}*}}, [\mathbf{J}_{12}^{\mathbf{D}}]_{i,k} = \frac{\partial [f_{sh}^{\mathbf{D}}(\theta)^{\mathbf{D}}]_{i}}{\partial \mathbf{E}_{sp_{k}}^{\mathbf{D}*}},$$

$$[\mathbf{J}_{21}^{\mathbf{D}}]_{k,i} = \frac{\partial [f_{sp}^{\mathbf{D}}(\theta)^{\mathbf{D}}]_{k}}{\partial \mathbf{E}_{sh_{i}}^{*\mathbf{D}}}, [\mathbf{J}_{22}^{\mathbf{D}}]_{k,l} = \frac{\partial [f_{sp}^{\mathbf{D}}(\theta)^{\mathbf{D}}]_{k}}{\partial \mathbf{E}_{sp_{l}}^{\mathbf{D}*}},$$

$$(23)$$

where $\mathbf{J}_{11}^{\mathbf{D}} \in \mathbb{R}^{N \times N}$, $\mathbf{J}_{12}^{\mathbf{D}} \mathbb{R}^{N \times N}$, $\mathbf{J}_{21}^{\mathbf{D}} \in \mathbb{R}^{n \times N}$ and $\mathbf{J}_{22}^{\mathbf{D}} \in \mathbb{R}^{n \times n}$. $i, j \in [1, N]$ and $k, l \in [1, n]$. After that, we only have to proof J_{12} is an all-zero matrix while the determinant of J_{11}^{D} is non-zero to show that the matrix consisting of all the partial derivatives of $f_{sh}^{\mathbf{D}}(\cdot)$ w.r.t. \mathbf{E}_{sh}^{*} is full rank while any partial derivatives of $f_{sh}^{\mathbf{D}}(\cdot)$ w.r.t. $\mathbf{E}_{sp}^{\mathbf{D}*}$ is zero. With any fixed $\bar{\mathbf{E}}_{sh}^{*}$ and $\bar{\mathbf{E}}_{sp}^{\mathbf{D}*}$, for all $\mathbf{E}_{sh}^{\mathbf{D}*}$, we have:

$$f_{sh}^{\mathbf{D}} \begin{pmatrix} \begin{bmatrix} \bar{\mathbf{E}}_{sh}^* \\ \mathbf{E}_{sn}^{\mathbf{D}*} \end{bmatrix} \end{pmatrix} = f_{sh}^{\mathbf{D}'} \begin{pmatrix} \begin{bmatrix} \bar{\mathbf{E}}_{sh}^* \\ \bar{\mathbf{E}}_{sn}^{\mathbf{D}'*} \end{bmatrix} \end{pmatrix}. \tag{24}$$

After that, we take the partial derivatives of Eq.(24) with $\mathbf{E}_{sp}^{\mathbf{D}}$ for $j\in[1,n]$. Besides, we have $\mathbf{J}_{12}^{\mathbf{D}}|_{\bar{\mathbf{E}}_{sh},\mathbf{E}_{sp}^{\mathbf{D}}}=\mathbf{J}_{12}^{\mathbf{D}'}|_{\bar{\mathbf{E}}_{sh},\bar{\mathbf{E}}_{sp}^{\mathbf{D}'}}$. According to the chain rules and taking derivatives of constants, we can obtain:

$$\mathbf{J}_{12}^{\mathbf{D'}}|_{\bar{\mathbf{E}}_{s}h,\bar{\mathbf{E}}_{sp}^{\mathbf{D'}}} = \left(\mathbf{J}_{f_{sh}^{\mathbf{D'}}|_{\bar{\mathbf{E}}_{sh},\bar{\mathbf{E}}_{sp}^{\mathbf{D'}}}}\right) \begin{bmatrix} \mathbf{0}_{N \times n} \\ \mathbf{0}_{N \times n} \end{bmatrix} = \mathbf{0}_{N \times n}, \qquad (25)$$

where $\mathbf{J}_{f_{sh}^{\mathbf{p}^{*}}} \in \mathbb{R}^{N \times (N+n)}$ is the Jacobian of $f_{sh}^{\mathbf{p}^{*}}$. The above proof is based on any fixed $\bar{\mathbf{E}}_{sh}^*$ and $\bar{\mathbf{E}}_{sp}^{\mathbf{D}*}$. So, the same derivation holds for all \mathbf{E}_{sh}^* and $\mathbf{E}_{sp}^{\mathbf{D}*}$. Therefore, $\mathbf{J}_{12}^{\mathbf{D}}$ is an all-zero matrix and the learned $f_{sh}^{\mathbf{D}}\theta^{\mathbf{D}}$. Based on the proof of Lemma.1, we give the proof of Lemma.2 as follows.

Proof. According to the proof of Lemma.1, our proposed method could obtain the complete shared information for two types input **D** and **D'**. Therefore, we have:

$$I(\widehat{\mathbf{E}}^{\mathbf{D}}, \mathbf{D'}) = I(\mathbf{D}, \mathbf{D'}).$$
 (26)

Most alignment strategies adopt contrastive learning, which maximizes the mutual information for collaborative models and LLMs. Assume previous contrastive learning methods could obtain complete information, thus we have:

$$I(\widetilde{\mathbf{E}}^{\mathbf{D}}, \mathbf{D'}) = I(\mathbf{D}, \mathbf{D'}).$$
 (27)

Following the previous works [56], if the random variable c is observed, the random variable a is conditionally independent of any other variable b, we assume that $I(a,b|c)=0, \forall b$. Thus, we have:

$$\begin{split} &I(\mathbf{D}, \mathbf{D'}, \mathbf{R}) - I(\widehat{\mathbf{E}}^{\mathbf{D}}, \mathbf{D'}, \mathbf{R}) \\ &= [I(\mathbf{D}, \mathbf{D'} - I(\mathbf{D}, \mathbf{D'} \mid \mathbf{R})] - [I(\widehat{\mathbf{E}}^{\mathbf{D}}, \mathbf{D'}) - I(\widehat{\mathbf{E}}^{\mathbf{D}}, \mathbf{D'} \mid \mathbf{R})] \\ &= [I(\widehat{\mathbf{E}}^{\mathbf{D}}, \mathbf{D'} \mid \mathbf{R}) - I(\mathbf{D}, \mathbf{D'} \mid \mathbf{R})] \\ &= [H(\mathbf{D'} \mid \mathbf{R}) - H(\mathbf{D'} \mid \mathbf{R})] - [H(\mathbf{D'} \mid \mathbf{R}) - H(\mathbf{D'} \mid \mathbf{D}, \mathbf{R})] \\ &= H(\mathbf{D'} \mid \mathbf{D}, \mathbf{R}) - H(\mathbf{D'} \mid \widehat{\mathbf{E}}^{\mathbf{D}}, \mathbf{R}) \\ &= I(\widehat{\mathbf{E}}^{\mathbf{D}}, \mathbf{D'} \mid \mathbf{D}, \mathbf{R}) + H(\mathbf{D'} \mid \mathbf{D}, \widehat{\mathbf{E}}^{\mathbf{D}}, \mathbf{R}) \\ &- I(\mathbf{D}, \mathbf{D'} \mid \widehat{\mathbf{E}}^{\mathbf{D}}, \mathbf{R}) + H(\mathbf{D'} \mid \mathbf{D}, \widehat{\mathbf{E}}^{\mathbf{D}}, \mathbf{R}) \\ &= I(\widehat{\mathbf{E}}^{\mathbf{D}}, \mathbf{D'} \mid \mathbf{D}, \mathbf{R}) - I(\mathbf{D}, \mathbf{D'} \mid \widehat{\mathbf{E}}^{\mathbf{D}}, \mathbf{R}) \\ &= I(\widehat{E}^{\mathbf{D}}, \mathbf{D'} \mid \mathbf{D}, \mathbf{R}) \\ &= 0. \end{split}$$

In the same way, we could obtain $I(\mathbf{D}, \mathbf{D'}, \mathbf{R}) - I(\widetilde{\mathbf{E}}^{\mathbf{D}}, \mathbf{D'}, \mathbf{R}) = 0$. Thus, we could have $I(\widehat{\mathbf{E}}^{\mathbf{D}}, \mathbf{D}, \mathbf{R}) = I(\mathbf{D}, \mathbf{D'}, \mathbf{R}) = I(\widetilde{\mathbf{E}}^{\mathbf{D}}, \mathbf{D'}, \mathbf{R})$.

Besides, according to Eq.(26) and Eq.(27), we have:

$$H(\widehat{\mathbf{E}}^{\mathbf{D}}) - H(\widetilde{\mathbf{E}}^{\mathbf{D}}) - H(\widehat{\mathbf{E}}^{\mathbf{D}} \mid \mathbf{D'}) + H(\widetilde{\mathbf{E}}^{\mathbf{D}} \mid \mathbf{D'})$$

$$= H(\widehat{\mathbf{E}}^{\mathbf{D}}) - H(\widetilde{\mathbf{E}}^{\mathbf{D}}) - H(\widehat{\mathbf{E}}^{\mathbf{D'}}) + H(\mathbf{D'}) + H(\widetilde{\mathbf{E}}^{\mathbf{D}}, \mathbf{D'}) - H(\mathbf{D'})$$

$$= H(\widehat{\mathbf{E}}^{\mathbf{D}}) - H(\widetilde{\mathbf{E}}^{\mathbf{D}}) - H(\widehat{\mathbf{E}}^{\mathbf{D}}, \mathbf{D'}) + H(\widetilde{\mathbf{E}}^{\mathbf{D}}, \mathbf{D'})$$

$$= H(\widehat{\mathbf{E}}^{\mathbf{D}}) - H(\widetilde{\mathbf{E}}^{\mathbf{D}}) + H(\widehat{\mathbf{E}}^{\mathbf{D}}) + H(\widehat{\mathbf{E}}^{\mathbf{D}} \mid \mathbf{D'}) + \widetilde{\mathbf{E}}^{\mathbf{D}} - H(\widetilde{\mathbf{E}}^{\mathbf{D}} \mid \mathbf{D'})$$

$$= H(\widehat{\mathbf{E}}^{\mathbf{D}} \mid \mathbf{D'}) - H(\widetilde{\mathbf{E}}^{\mathbf{D}} \mid \mathbf{D'})$$

$$= H(\widehat{\mathbf{E}}^{\mathbf{D}}) - I(\widehat{\mathbf{E}}^{\mathbf{D}}, \mathbf{D'}) - H(\widehat{\mathbf{E}}^{\mathbf{D}}) + I(\widetilde{\mathbf{E}}^{\mathbf{D}}, \mathbf{D'})$$

Therefore, based on the above proof, we could obtain $H(\widehat{\mathbf{E}}^{\mathbf{D}}) - H(\widetilde{\mathbf{E}}^{\mathbf{D}}) = H(\widehat{\mathbf{E}}^{\mathbf{D}} \mid \mathbf{D'}) - H(\widetilde{\mathbf{E}}^{\mathbf{D}} \mid \mathbf{D'}).$

We could divide Theorem 12 into two components. We proof the first as follows. We use the complement information of the representation extracted by our designed method and previous method as $I(\widetilde{\mathbf{E}}^{\mathbf{D}}, \mathbf{R}|\mathbf{D}^{\mathbf{t}})$ and $I(\widetilde{\mathbf{E}}^{\mathbf{D}}, \mathbf{R}|\mathbf{D}^{\mathbf{t}})$. Since we

split the representations into two components and we perform the structure alignment in shared part, we have $I(\widehat{\mathbf{E}}^{\mathbf{D}}, \mathbf{R}|\mathbf{D}^{\bullet}) \geq I(\widetilde{\mathbf{E}}^{\mathbf{D}}, \mathbf{R}|\mathbf{D}^{\bullet})$. Thus, we have:

$$I(\widehat{\mathbf{E}}^{\mathbf{D}}, \mathbf{R}) = I(\widehat{\mathbf{E}}^{\mathbf{D}}, \mathbf{R}, \mathbf{D'}) + I(\widehat{\mathbf{E}}, \mathbf{R}|\mathbf{D'}).$$
 (28)

With Lemma.2, we could have:

$$I(\widehat{\mathbf{E}}^{\mathbf{D}}, \mathbf{R}) = I(\widetilde{\mathbf{E}}^{\mathbf{D}}, \mathbf{R}, \mathbf{D'}) + I(\widehat{\mathbf{E}}, \mathbf{R}|\mathbf{D'}),$$

= $I(\widetilde{\mathbf{E}}^{\mathbf{D}}, \mathbf{R}) - I(\widetilde{\mathbf{E}}^{\mathbf{D}}, \mathbf{R}|\mathbf{D'}) + I(\widehat{\mathbf{E}}^{\mathbf{D}}, \mathbf{R}|\mathbf{D'})$ (29)

Moreover, $I(\widehat{\mathbf{E}}^{\mathbf{D}}, \mathbf{R} | \mathbf{D'}) \geq I(\widetilde{\mathbf{E}}^{\mathbf{D}}, \mathbf{R} | \mathbf{D'})$, we have $I(\widehat{\mathbf{E}}^{\mathbf{D}}, \mathbf{R}) \geq I(\widetilde{\mathbf{E}}^{\mathbf{D}}, \mathbf{R})$.

After that, we use $H(\widehat{\mathbf{E}}^{\mathbf{D}}|\mathbf{D'},\mathbf{R})$ and $H(\widetilde{\mathbf{E}}^{\mathbf{D}}|\mathbf{D'},\mathbf{R})$ as the noisy information of the representations aligned by our method and previous method. Since we split the representation into specific and shared components. We only align with the shared representations. We have $H(\widehat{\mathbf{E}}^{\mathbf{D}}|\mathbf{D'},\mathbf{R}) \leq H(\widetilde{\mathbf{E}}^{\mathbf{D}}|\mathbf{D'},\mathbf{R})$. According to Lemma.2, we have:

$$\begin{split} &H(\widehat{E}^{\mathbf{D}}|\mathbf{R}) = H(\widehat{\mathbf{E}}^{\mathbf{D}}) - I(\widehat{H}^{\mathbf{D}},T) \\ &= H(\widehat{\mathbf{E}}^{\mathbf{D}}) - [I(\widehat{\mathbf{E}}^{\mathbf{D}},\mathbf{R},\mathbf{D'}) + I(\widehat{\mathbf{E}}^{\mathbf{D}},\mathbf{R}|\mathbf{D'})] \\ &= H(\widehat{\mathbf{E}}^{\mathbf{D}}) - [I(\widehat{\mathbf{E}}^{\mathbf{D}},\mathbf{R},\mathbf{D'}) - I(\widehat{\mathbf{E}}^{\mathbf{D}},\mathbf{R}|\mathbf{D'})] \\ &= H(\widehat{\mathbf{E}}^{\mathbf{D}}) - I(\widehat{\mathbf{E}}^{\mathbf{D}},\mathbf{R}) + I(\widehat{\mathbf{E}}^{\mathbf{D}},\mathbf{R}|\mathbf{D'}) - I(\widehat{\mathbf{E}}^{\mathbf{D}},\mathbf{R}|\mathbf{D'}) \\ &= H(\widehat{\mathbf{E}}^{\mathbf{D}}) - [H(\widehat{\mathbf{E}}^{\mathbf{D}}) - H(\widehat{\mathbf{E}}^{\mathbf{D}}|\mathbf{R})] + I(\widehat{\mathbf{E}}^{\mathbf{D}},\mathbf{R}|\mathbf{D'}) - I(\widehat{\mathbf{E}}^{\mathbf{D}},\mathbf{R}|\mathbf{D'}) \\ &= H(\widehat{\mathbf{E}}^{\mathbf{D}}|\mathbf{R}) + H(\widehat{\mathbf{E}}^{\mathbf{D}}) - H(\widehat{\mathbf{E}}^{\mathbf{D}}) + I(\widehat{\mathbf{E}}^{\mathbf{D}},\mathbf{R}|\mathbf{D'}) - I(\widehat{\mathbf{E}}^{\mathbf{D}},\mathbf{R}|\mathbf{D'}) \\ &= H(\widehat{\mathbf{E}}^{\mathbf{D}}|\mathbf{R}) + H(\widehat{\mathbf{E}}^{\mathbf{D}}) - H(\widehat{\mathbf{E}}^{\mathbf{D}}) + H(\widehat{\mathbf{E}}^{\mathbf{D}}|\mathbf{D'}) - H(\widehat{\mathbf{E}}^{\mathbf{D}}|\mathbf{D'},\mathbf{R}) \\ &- H(\widehat{\mathbf{E}}^{\mathbf{D}}|\mathbf{D'}) + H(\widehat{\mathbf{E}}^{\mathbf{D}}|\mathbf{D'},\mathbf{R}) \\ &= H(\widehat{\mathbf{E}}^{\mathbf{D}}|\mathbf{R}) - H(\widehat{\mathbf{E}}^{\mathbf{D}}|\mathbf{D'},\mathbf{R}) + H(\widehat{\mathbf{E}}^{\mathbf{D}}|\mathbf{D'},\mathbf{R}) \end{split}$$

Based on $H(\widehat{\mathbf{E}}^{\mathbf{D}}|\mathbf{D'},\mathbf{R}) \leq H(\widetilde{\mathbf{E}}^{\mathbf{D}}|\mathbf{D'},\mathbf{R})$, we have $H(\widehat{\mathbf{E}}^{\mathbf{D}}|\mathbf{R}) \leq H(\widetilde{\mathbf{E}}^{\mathbf{D}}|\mathbf{R})$. Therefore, we have completed the proof.

REFERENCES

- [1] Z. Wang, X. Chen, R. Zhou, Q. Dai, Z. Dong, and J.-R. Wen, "Sequential recommendation with user causal behavior discovery," in 2023 IEEE 39th International Conference on Data Engineering (ICDE). IEEE, 2023, pp. 28–40.
- [2] B. Liu and B. Wang, "Bayesian negative sampling for recommendation," in 2023 IEEE 39th International Conference on Data Engineering (ICDE). IEEE, 2023, pp. 749–761.
- [3] X. Zhou, D. Lin, Y. Liu, and C. Miao, "Layer-refined graph convolutional networks for recommendation," in 2023 IEEE 39th International Conference on Data Engineering (ICDE). IEEE, 2023, pp. 1247–1259.
- [4] L. Xia, Y. Shao, C. Huang, Y. Xu, H. Xu, and J. Pei, "Disentangled graph social recommendation," in 2023 IEEE 39th International Conference on Data Engineering (ICDE). IEEE, 2023, pp. 2332–2344.
- [5] W. Wang, Z. Chen, X. Chen, J. Wu, X. Zhu, G. Zeng, P. Luo, T. Lu, J. Zhou, Y. Qiao et al., "Visionllm: Large language model is also an open-ended decoder for vision-centric tasks," Advances in Neural Information Processing Systems, vol. 36, 2024.
- [6] R. Schumann, W. Zhu, W. Feng, T.-J. Fu, S. Riezler, and W. Y. Wang, "Velma: Verbalization embodiment of llm agents for vision and language navigation in street view," in *Proceedings of the AAAI Conference on Artificial Intelligence*, vol. 38, no. 17, 2024, pp. 18924–18933.
- [7] L. Yuan, Y. Chen, G. Cui, H. Gao, F. Zou, X. Cheng, H. Ji, Z. Liu, and M. Sun, "Revisiting out-of-distribution robustness in nlp: Benchmarks, analysis, and llms evaluations," *Advances in Neural Information Processing Systems*, vol. 36, 2024.
- [8] Y. Zhuang, Y. Yu, K. Wang, H. Sun, and C. Zhang, "Toolqa: A dataset for llm question answering with external tools," Advances in Neural Information Processing Systems, vol. 36, 2024.
- [9] Z. Chen, H. Mao, H. Li, W. Jin, H. Wen, X. Wei, S. Wang, D. Yin, W. Fan, H. Liu et al., "Exploring the potential of large language models (Ilms) in learning on graphs," ACM SIGKDD Explorations Newsletter, vol. 25, no. 2, pp. 42–61, 2024.
- [10] X. Ren, W. Wei, L. Xia, L. Su, S. Cheng, J. Wang, D. Yin, and C. Huang, "Representation learning with large language models for recommendation," *CoRR*, vol. abs/2310.15950, 2023.
- [11] J. Qiu, H. Wang, Z. Hong, Y. Yang, Q. Liu, and X. Wang, "Controlrec: Bridging the semantic gap between language model and personalized recommendation," *arXiv preprint arXiv:2311.16441*, 2023.
- [12] X. Li, B. Chen, L. Hou, and R. Tang, "Ctrl: Connect tabular and language model for ctr prediction," arXiv preprint arXiv:2306.02841, 2023.
- [13] X. Yu, L. Zhang, X. Zhao, Y. Wang, and Z. Ma, "Ra-rec: An efficient id representation alignment framework for llm-based recommendation," arXiv preprint arXiv:2402.04527, 2024.
- [14] J. Hu, W. Xia, X. Zhang, C. Fu, W. Wu, Z. Huan, A. Li, Z. Tang, and J. Zhou, "Enhancing sequential recommendation via Ilm-based semantic embedding learning," in *Companion Proceedings of the ACM on Web Conference* 2024, 2024, pp. 103–111.
- [15] W. Luo, C. Song, L. Yi, and G. Cheng, "Kellmrec: Knowledge-enhanced large language models for recommendation," arXiv preprint arXiv:2403.06642, 2024.
- [16] W. Wei, X. Ren, J. Tang, Q. Wang, L. Su, S. Cheng, J. Wang, D. Yin, and C. Huang, "Llmrec: Large language models with graph augmentation for recommendation," in *Proceedings of the 17th ACM International Conference on Web Search and Data Mining*, 2024, pp. 806–815.
- [17] Y. Xi, W. Liu, J. Lin, J. Zhu, B. Chen, R. Tang, W. Zhang, R. Zhang, and Y. Yu, "Towards open-world recommendation with knowledge augmentation from large language models," arXiv preprint arXiv:2306.10933, 2023.
- [18] S. Luo, Y. Yao, B. He, Y. Huang, A. Zhou, X. Zhang, Y. Xiao, M. Zhan, and L. Song, "Integrating large language models into recommendation via mutual augmentation and adaptive aggregation," arXiv preprint arXiv:2401.13870, 2024.
- [19] S. Luo, B. He, H. Zhao, Y. Huang, A. Zhou, Z. Li, Y. Xiao, M. Zhan, and L. Song, "Recranker: Instruction tuning large language model as ranker for top-k recommendation," arXiv preprint arXiv:2312.16018, 2023.
- [20] K. Bao, J. Zhang, Y. Zhang, W. Wang, F. Feng, and X. He, "Tallrec: An effective and efficient tuning framework to align large language model with recommendation," in *Proceedings of the 17th ACM Conference on Recommender Systems*, 2023, pp. 1007–1014.

- [21] Y. Zhu, L. Wu, Q. Guo, L. Hong, and J. Li, "Collaborative large language model for recommender systems," arXiv preprint arXiv:2311.01343, 2023
- [22] C. Wang, Y. Yu, W. Ma, M. Zhang, C. Chen, Y. Liu, and S. Ma, "Towards representation alignment and uniformity in collaborative filtering," in Proceedings of the 28th ACM SIGKDD conference on knowledge discovery and data mining, 2022, pp. 1816–1825.
- [23] P. Bachman, R. D. Hjelm, and W. Buchwalter, "Learning representations by maximizing mutual information across views," *Advances in neural* information processing systems, vol. 32, 2019.
- [24] H. Cohn and A. Kumar, "Universally optimal distribution of points on spheres," *Journal of the American Mathematical Society*, vol. 20, no. 1, pp. 99–148, 2007.
- [25] M. Liu, K. Liang, Y. Zhao, W. Tu, S. Zhou, X. Gan, X. Liu, and K. He, "Self-supervised temporal graph learning with temporal and structural intensity alignment," *IEEE Transactions on Neural Networks* and Learning Systems, 2024.
- [26] M. Li, H. Wang, W. Zhang, J. Miao, Z. Zhao, S. Zhang, W. Ji, and F. Wu, "Winner: Weakly-supervised hierarchical decomposition and alignment for spatio-temporal video grounding," in *Proceedings of the IEEE/CVF* Conference on Computer Vision and Pattern Recognition, 2023, pp. 23 090–23 099.
- [27] H. Li, J. Zhao, J. Li, Z. Yu, and G. Lu, "Feature dynamic alignment and refinement for infrared-visible image fusion: Translation robust fusion," *Information Fusion*, vol. 95, pp. 26–41, 2023.
- [28] J. A. Hartigan and M. A. Wong, "Algorithm as 136: A k-means clustering algorithm," *Journal of the royal statistical society. series c* (applied statistics), vol. 28, no. 1, pp. 100–108, 1979.
- [29] X. Wang, X. He, M. Wang, F. Feng, and T.-S. Chua, "Neural graph collaborative filtering," in *Proceedings of the 42nd International ACM SIGIR Conference on Research and Development in Information Re-trieval*, 2019, p. 165–174.
- [30] L. Xia, C. Huang, Y. Xu, J. Zhao, D. Yin, and J. Huang, "Hyper-graph contrastive collaborative filtering," in *Proceedings of the 45th International ACM SIGIR conference on research and development in information retrieval*, 2022, pp. 70–79.
- [31] L. Chen, L. Wu, R. Hong, K. Zhang, and M. Wang, "Revisiting graph based collaborative filtering: A linear residual graph convolutional network approach," in *Proceedings of the AAAI Conference on Artificial Intelligence*, 2020, pp. 27–34.
- [32] X. He, K. Deng, X. Wang, Y. Li, Y. Zhang, and M. Wang, "Lightgcn: Simplifying and powering graph convolution network for recommendation," in *Proceedings of the 43rd International ACM SIGIR conference* on research and development in Information Retrieval, 2020, pp. 639– 648.
- [33] J. Wu, X. Wang, F. Feng, X. He, L. Chen, J. Lian, and X. Xie, "Self-supervised graph learning for recommendation," in *Proceedings* of the 44th International ACM SIGIR Conference on Research and Development in Information Retrieval, 2021, p. 726–735.
- [34] J. Yu, H. Yin, X. Xia, T. Chen, L. Cui, and Q. V. H. Nguyen, "Are graph augmentations necessary? simple graph contrastive learning for recommendation," in *Proceedings of the 45th international ACM SIGIR* conference on research and development in information retrieval, 2022, pp. 1294–1303.
- [35] X. Ren, L. Xia, J. Zhao, D. Yin, and C. Huang, "Disentangled contrastive collaborative filtering," in *Proceedings of the 46th International ACM SIGIR Conference on Research and Development in Information Retrieval*, 2023, pp. 1137–1146.
- [36] L. Xia, C. Huang, C. Huang, K. Lin, T. Yu, and B. Kao, "Automated self-supervised learning for recommendation," in *Proceedings of the ACM Web Conference* 2023, 2023, pp. 992–1002.
- [37] X. Wang, H. Jin, A. Zhang, X. He, T. Xu, and T.-S. Chua, "Disentangled graph collaborative filtering," in *Proceedings of the 43rd international* ACM SIGIR conference on research and development in information retrieval, 2020, pp. 1001–1010.
- [38] A. Neelakantan, T. Xu, R. Puri, A. Radford, J. M. Han, J. Tworek, Q. Yuan, N. Tezak, J. W. Kim, C. Hallacy et al., "Text and code embeddings by contrastive pre-training," arXiv preprint arXiv:2201.10005, 2022.
- [39] L. Van der Maaten and G. Hinton, "Visualizing data using t-sne." Journal of machine learning research, vol. 9, no. 11, 2008.
- [40] X. Yang, Y. Liu, S. Zhou, S. Wang, W. Tu, Q. Zheng, X. Liu, L. Fang, and E. Zhu, "Cluster-guided contrastive graph clustering network," in

- Proceedings of the AAAI conference on artificial intelligence, vol. 37, no. 9, 2023, pp. 10834–10842.
- [41] X. Yang, C. Tan, Y. Liu, K. Liang, S. Wang, S. Zhou, J. Xia, S. Z. Li, X. Liu, and E. Zhu, "Convert: Contrastive graph clustering with reliable augmentation," in *Proceedings of the 31st ACM International Conference on Multimedia*, 2023, pp. 319–327.
- [42] X. Yang, E. Min, K. LIANG, Y. Liu, S. Wang, H. Wu, X. Liu, E. Zhu et al., "Graphlearner: Graph node clustering with fully learnable augmentation," in Proceedings of the 32st ACM International Conference on Multimedia, 2024.
- [43] X. Yang, Y. Wang, Y. Liu, Y. Wen, L. Meng, S. Zhou, X. Liu, and E. Zhu, "Mixed graph contrastive network for semi-supervised node classification," ACM Trans. Knowl. Discov. Data, feb 2024. [Online]. Available: https://doi.org/10.1145/3641549
- [44] X. Yang, X. Hu, S. Zhou, X. Liu, and E. Zhu, "Interpolation-based contrastive learning for few-label semi-supervised learning," *IEEE Transactions on Neural Networks and Learning Systems*, pp. 1–12, 2022.
- [45] X. Yang, Y. Wang, J. Chen, W. Fan, X. Zhao, E. Zhu, X. Liu, and D. Lian, "Dual test-time training for out-of-distribution recommender system," arXiv preprint arXiv:2407.15620, 2024.
- [46] X. Yang, J. Jiaqi, S. Wang, K. Liang, Y. Liu, Y. Wen, S. Liu, S. Zhou, X. Liu, and E. Zhu, "Dealmvc: Dual contrastive calibration for multiview clustering," in *Proceedings of the 31st ACM International Confer*ence on Multimedia, 2023, pp. 337–346.
- [47] Q. Zheng, X. Yang, S. Wang, X. An, and Q. Liu, "Asymmetric double-winged multi-view clustering network for exploring diverse and consistent information," *Neural Networks*, p. 106563, 2024.
- [48] X. Cai, C. Huang, L. Xia, and X. Ren, "Lightgcl: Simple yet effective graph contrastive learning for recommendation," in *The Eleventh Inter*national Conference on Learning Representations, ICLR 2023, Kigali, Rwanda, May 1-5, 2023, 2023.
- [49] Z. Lin, C. Tian, Y. Hou, and W. X. Zhao, "Improving graph collaborative filtering with neighborhood-enriched contrastive learning," in *Proceedings of the ACM Web Conference* 2022, 2022, p. 2320–2329.
- [50] X. Liu, Y. Zheng, Z. Du, M. Ding, Y. Qian, Z. Yang, and J. Tang, "Gpt understands, too," AI Open, 2023.
- [51] J. Achiam, S. Adler, S. Agarwal, L. Ahmad, I. Akkaya, F. L. Aleman, D. Almeida, J. Altenschmidt, S. Altman, S. Anadkat *et al.*, "Gpt-4 technical report," *arXiv preprint arXiv:2303.08774*, 2023.
- [52] J. Liao, S. Li, Z. Yang, J. Wu, Y. Yuan, X. Wang, and X. He, "Llara: Large language-recommendation assistant," in *Proceedings of the 47th International ACM SIGIR Conference on Research and Development in Information Retrieval*, 2024, pp. 1785–1795.
- [53] Y. Du, D. Luo, R. Yan, X. Wang, H. Liu, H. Zhu, Y. Song, and J. Zhang, "Enhancing job recommendation through Ilm-based generative adversarial networks," in *Proceedings of the AAAI Conference on Artificial Intelligence*, vol. 38, no. 8, 2024, pp. 8363–8371.
- [54] X. Wang, L. Wu, L. Hong, H. Liu, and Y. Fu, "Llm-enhanced user-item interactions: Leveraging edge information for optimized recommendations," arXiv preprint arXiv:2402.09617, 2024.
- [55] Y. Li, X. Zhai, M. Alzantot, K. Yu, I. Vulić, A. Korhonen, and M. Hammad, "Calrec: Contrastive alignment of generative llms for sequential recommendation," arXiv preprint arXiv:2405.02429, 2024.
- [56] H. Wang, X. Guo, Z.-H. Deng, and Y. Lu, "Rethinking minimal sufficient representation in contrastive learning," in *Proceedings of the IEEE/CVF Conference on Computer Vision and Pattern Recognition*, 2022, pp. 16 041–16 050.