

## **Autumn 2020 Section 508 Program Maturity Report**

**Executive Supplemental** 

Government-wide IT Accessibility Program | Nov 2020

## **Overview**

This document is a companion reference to the August Section 508 Program Maturity Summary Report to Executives and is a collection of the charts included in agency-specific reports.

#### Included in this document:

- 1. Agency submitted data summary
- 2. Conformance of Self-reported Internet and Intranet Webpages Tested
- 3. Conformance of Self-reported Internet and Intranet Webpages Tested over 8 Reporting Cycles

#### **Department of Homeland Security**

Biannual Agency Section 508 Self Assessment Report to OMB – August 2020

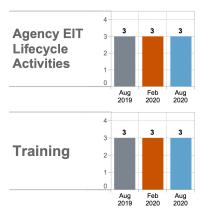
The OMB Section 508 Dashboard is a reflection of all federal departments/agencies capturing key Section 508 metrics. All metrics are reviewed by OMB and provided to individual agency executives. Agencies are required to provide metrics for Acquisition, Agency EIT Lifecycle Activities, Testing and Validation, Complaints Process, and Training and Section 508 Compliance for Intranet and Internet websites.

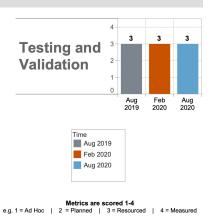
	Agency CIO: Karen Evans	Agency Section 508 Program Manager: Cynthia Clinton-Brown
	Agency Annual IT Budget: \$7.3B	Agency Submitter: Robert Baker
ſ	Number of Employees Supporting Agency Section 508 Program: 18	Number of Contractors Supporting Agency Section 508 Program: 32

- ✓ Number of Internet web pages evaluated & tested: 95,309
- ✓ Percentage of Internet web pages meeting technical standards of those evaluated / tested: 67%
- ✓ Number of Intranet web pages evaluated & tested: 0
- ✓ Percentage of Intranet web pages meeting technical standards of those evaluated / tested: 0%

#### AGENCY PROGRESS







#### **Department of Commerce**

Biannual Agency Section 508 Self Assessment Report to OMB - August 2020

The OMB Section 508 Dashboard is a reflection of all federal departments/agencies capturing key Section 508 metrics. All metrics are reviewed by OMB and provided to individual agency executives. Agencies are required to provide metrics for Acquisition, Agency EIT Lifecycle Activities, Testing and Validation, Complaints Process, and Training and Section 508 Compliance for Intranet and Internet websites.

	Agency CIO: Andre Mendez	Agency Section 508 Program Manager: Jennifer Jessup
	Agency Annual IT Budget: \$3.7B	Agency Submitter: Jennifer Jessup
Ī	Number of Employees Supporting Agency Section 508 Program: 10	Number of Contractors Supporting Agency Section 508 Program: 4

**AGENCY PROGRESS** 

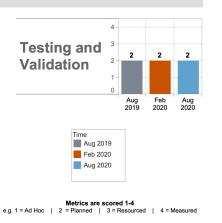
- ✓ Number of Internet web pages evaluated & tested: 100
- ✓ Percentage of Internet web pages meeting technical standards of those evaluated / tested: 95%
- ✓ Number of Intranet web pages evaluated & tested: 100
- ✓ Percentage of Intranet web pages meeting technical standards of those evaluated / tested: 92%



Feb

2020





#### **Department of Defense**

Biannual Agency Section 508 Self Assessment Report to OMB – August 2020

The OMB Section 508 Dashboard is a reflection of all federal departments/agencies capturing key Section 508 metrics. All metrics are reviewed by OMB and provided to individual agency executives. Agencies are required to provide metrics for Acquisition, Agency EIT Lifecycle Activities, Testing and Validation, Complaints Process, and Training and Section 508 Compliance for Intranet and Internet websites.

Agency CIO: Dana Deasy	Agency Section 508 Program Manager: Jen Haggarty
Agency Annual IT Budget: \$37B	Agency Submitter: Jen Haggarty
Number of Employees Supporting Agency Section 508 Program: 42	Number of Contractors Supporting Agency Section 508 Program: 42

**AGENCY PROGRESS** 


- ✓ Number of Internet web pages evaluated & tested: 49,661
- ✓ Percentage of Internet web pages meeting technical standards of those evaluated / tested: 63%
- ✓ Number of Intranet web pages evaluated & tested: 6,372
- ✓ Percentage of Intranet web pages meeting technical standards of those evaluated / tested: 86%



Feb

2020 2020





#### **Department of Energy**

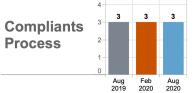
Biannual Agency Section 508 Self Assessment Report to OMB - August 2020

The OMB Section 508 Dashboard is a reflection of all federal departments/agencies capturing key Section 508 metrics. All metrics are reviewed by OMB and provided to individual agency executives. Agencies are required to provide metrics for Acquisition, Agency EIT Lifecycle Activities, Testing and Validation, Complaints Process, and Training and Section 508 Compliance for Intranet and Internet websites.

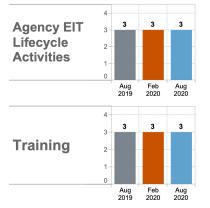
Agency CIO: Rocky Campione	Agency Section 508 Program Manager: Teddy Lee Dyer
Agency Annual IT Budget: \$2.6B	Agency Submitter: Teddy Lee Dyer
Number of Employees Supporting Agency Section 508 Program: 1	Number of Contractors Supporting Agency Section 508 Program: 1

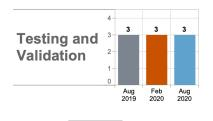
- ✓ Number of Internet web pages evaluated & tested: 98,322
- ✓ Percentage of Internet web pages meeting technical standards of those evaluated / tested: 75%
- ✓ Number of Intranet web pages evaluated & tested: 9,843
- ✓ Percentage of Intranet web pages meeting technical standards of those evaluated / tested: 73%

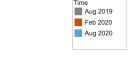
# Acquisition 2 Aug 2019 Feb 2020 2020



#### AGENCY PROGRESS







Metrics are scored 1-4
e.g. 1 = Ad Hoc | 2 = Planned | 3 = Resourced | 4 = Measured

#### **Department of the Interior**

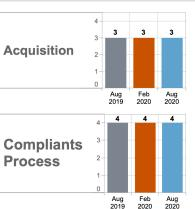
Biannual Agency Section 508 Self Assessment Report to OMB - August 2020

The OMB Section 508 Dashboard is a reflection of all federal departments/agencies capturing key Section 508 metrics. All metrics are reviewed by OMB and provided to individual agency executives. Agencies are required to provide metrics for Acquisition, Agency EIT Lifecycle Activities, Testing and Validation, Complaints Process, and Training and Section 508 Compliance for Intranet and Internet websites.

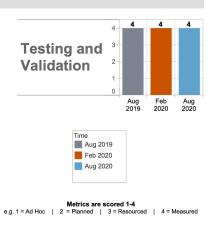
Agency CIO: Bill Vajda	Agency Section 508 Program Manager: Sid Sharma
Agency Annual IT Budget: \$1.4B	Agency Submitter: Sid Sharma
Number of Employees Supporting Agency Section 508 Program: 8	Number of Contractors Supporting Agency Section 508 Program: 1

- ✓ Number of Internet web pages evaluated & tested: 501,443
- ✓ Percentage of Internet web pages meeting technical standards of those evaluated / tested: 94%
- ✓ Number of Intranet web pages evaluated & tested: 4,882
- ✓ Percentage of Intranet web pages meeting technical standards of those evaluated / tested: 87%

### AGENCY PROGRESS







#### **Department of Justice**

Biannual Agency Section 508 Self Assessment Report to OMB – August 2020

The OMB Section 508 Dashboard is a reflection of all federal departments/agencies capturing key Section 508 metrics. All metrics are reviewed by OMB and provided to individual agency executives. Agencies are required to provide metrics for Acquisition, Agency EIT Lifecycle Activities, Testing and Validation, Complaints Process, and Training and Section 508 Compliance for Intranet and Internet websites.

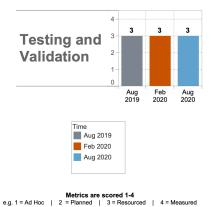
	Agency CIO: Melinda Rogers (Acting)	Agency Section 508 Program Manager: Melody Braswell
	Agency Annual IT Budget: \$3.1B	Agency Submitter: Melody Braswell
ſ	Number of Employees Supporting Agency Section 508 Program: 20	Number of Contractors Supporting Agency Section 508 Program: 11

- ✓ Number of Internet web pages evaluated & tested: 141
- ✔ Percentage of Internet web pages meeting technical standards of those evaluated / tested: 100%
- ✓ Number of Intranet web pages evaluated & tested: 172
- ✔ Percentage of Intranet web pages meeting technical standards of those evaluated / tested: 25%

## **AGENCY PROGRESS**








#### **Department of Labor**

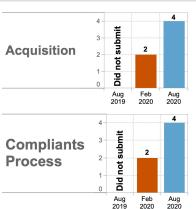
Biannual Agency Section 508 Self Assessment Report to OMB - August 2020

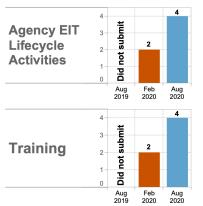
The OMB Section 508 Dashboard is a reflection of all federal departments/agencies capturing key Section 508 metrics. All metrics are reviewed by OMB and provided to individual agency executives. Agencies are required to provide metrics for Acquisition, Agency EIT Lifecycle Activities, Testing and Validation, Complaints Process, and Training and Section 508 Compliance for Intranet and Internet websites.

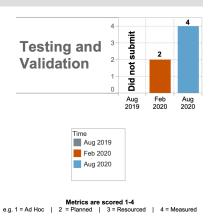
Agency CIO: Gundeep Ahluwalia	Agency Section 508 Program Manager: Brandon Jubar
Agency Annual IT Budget: \$779M	Agency Submitter: Brandon Jubar
Number of Employees Supporting Agency Section 508 Program: 59	Number of Contractors Supporting Agency Section 508 Program: 33

- ✓ Number of Internet web pages evaluated & tested: 22,744
- ✓ Percentage of Internet web pages meeting technical standards of those evaluated / tested: 48%
- ✓ Number of Intranet web pages evaluated & tested: 2,000
- ✓ Percentage of Intranet web pages meeting technical standards of those evaluated / tested: 23%









#### **Department of Transportation**

Biannual Agency Section 508 Self Assessment Report to OMB - August 2020

The OMB Section 508 Dashboard is a reflection of all federal departments/agencies capturing key Section 508 metrics. All metrics are reviewed by OMB and provided to individual agency executives. Agencies are required to provide metrics for Acquisition, Agency EIT Lifecycle Activities, Testing and Validation, Complaints Process, and Training and Section 508 Compliance for Intranet and Internet websites.

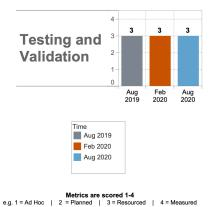
Agency CIO: Ryan Cote	Agency Section 508 Program Manager: Larry Slaughter
Agency Annual IT Budget: \$3.6B	Agency Submitter: Larry Slaughter
Number of Employees Supporting Agency Section 508 Program: 22	Number of Contractors Supporting Agency Section 508 Program: 2

- ✓ Number of Internet web pages evaluated & tested: 452,750
- ✔ Percentage of Internet web pages meeting technical standards of those evaluated / tested: 80%
- ✓ Number of Intranet web pages evaluated & tested: 22.000
- ✔ Percentage of Intranet web pages meeting technical standards of those evaluated / tested: 67%

## **AGENCY PROGRESS**







#### **Department of Education**

Biannual Agency Section 508 Self Assessment Report to OMB - August 2020

The OMB Section 508 Dashboard is a reflection of all federal departments/agencies capturing key Section 508 metrics. All metrics are reviewed by OMB and provided to individual agency executives. Agencies are required to provide metrics for Acquisition, Agency EIT Lifecycle Activities, Testing and Validation, Complaints Process, and Training and Section 508 Compliance for Intranet and Internet websites.

Agency CIO: Jason Gray	Agency Section 508 Program Manager: Jason Lautenbacher
Agency Annual IT Budget: \$844M	Agency Submitter: Jason Lautenbacher
Number of Employees Supporting Agency Section 508 Program: 4	Number of Contractors Supporting Agency Section 508 Program: 5

**AGENCY PROGRESS** 

- ✓ Number of Internet web pages evaluated & tested: 9
- ✓ Percentage of Internet web pages meeting technical standards of those evaluated / tested: 100%
- ✓ Number of Intranet web pages evaluated & tested: 30
- ✓ Percentage of Intranet web pages meeting technical standards of those evaluated / tested: 97%

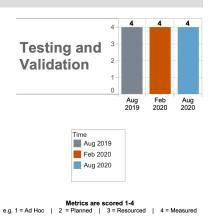


Feb

2020

2019





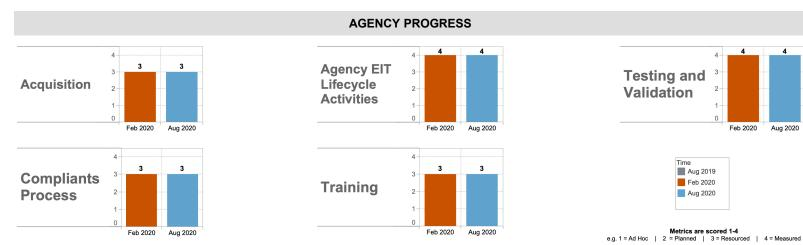
#### **Equal Employment Opportunity Commission**

Biannual Agency Section 508 Self Assessment Report to OMB – August 2020

The OMB Section 508 Dashboard is a reflection of all federal departments/agencies capturing key Section 508 metrics. All metrics are reviewed by OMB and provided to individual agency executives. Agencies are required to provide metrics for Acquisition, Agency EIT Lifecycle Activities, Testing and Validation, Complaints Process, and Training and Section 508 Compliance for Intranet and Internet websites.

	Agency CIO: Bryan Burnett	Agency Section 508 Program Manager: Pierrette McIntire
	Agency Annual IT Budget: \$N/A	Agency Submitter: Pierrette McIntire
Ī	Number of Employees Supporting Agency Section 508 Program: 1	Number of Contractors Supporting Agency Section 508 Program: 1

- ✓ Number of Internet web pages evaluated & tested: 25
- ✓ Percentage of Internet web pages meeting technical standards of those evaluated / tested: 99%
- ✓ Number of Intranet web pages evaluated & tested: 25
- ✓ Percentage of Intranet web pages meeting technical standards of those evaluated / tested: 98%



#### **Environmental Protection Agency**

Biannual Agency Section 508 Self Assessment Report to OMB - August 2020

The OMB Section 508 Dashboard is a reflection of all federal departments/agencies capturing key Section 508 metrics. All metrics are reviewed by OMB and provided to individual agency executives. Agencies are required to provide metrics for Acquisition, Agency EIT Lifecycle Activities, Testing and Validation, Complaints Process, and Training and Section 508 Compliance for Intranet and Internet websites.

Agency CIO: Vaughn Noga	Agency Section 508 Program Manager: Giselle Jasmin
Agency Annual IT Budget: \$370M	Agency Submitter: Solymar Grecco
Number of Employees Supporting Agency Section 508 Program: 3	Number of Contractors Supporting Agency Section 508 Program: 0

**AGENCY PROGRESS** 

- ✓ Number of Internet web pages evaluated & tested: 0
- ✔ Percentage of Internet web pages meeting technical standards of those evaluated / tested: 0%
- ✓ Number of Intranet web pages evaluated & tested: 0
- ✔ Percentage of Intranet web pages meeting technical standards of those evaluated / tested: 0%



Feb

2020

2019





e.g. 1 = Ad Hoc | 2 = Planned | 3 = Resourced | 4 = Measured

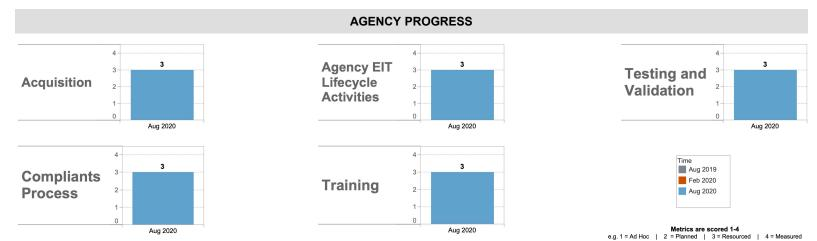
#### **Federal Communications Commission**

Biannual Agency Section 508 Self Assessment Report to OMB – August 2020

The OMB Section 508 Dashboard is a reflection of all federal departments/agencies capturing key Section 508 metrics. All metrics are reviewed by OMB and provided to individual agency executives. Agencies are required to provide metrics for Acquisition, Agency EIT Lifecycle Activities, Testing and Validation, Complaints Process, and Training and Section 508 Compliance for Intranet and Internet websites.

Agency CIO: Francisco Salguero	Agency Section 508 Program Manager: Rebecca Lovley
Agency Annual IT Budget: \$N/A	Agency Submitter: Rebecca Lovley
Number of Employees Supporting Agency Section 508 Program: 1	Number of Contractors Supporting Agency Section 508 Program: 6

- ✓ Number of Internet web pages evaluated & tested: 0
- ✓ Percentage of Internet web pages meeting technical standards of those evaluated / tested: 0%
- ✓ Number of Intranet web pages evaluated & tested: 0
- ✓ Percentage of Intranet web pages meeting technical standards of those evaluated / tested: 0%



#### **Federal Deposit Insurance Corporation**

Biannual Agency Section 508 Self Assessment Report to OMB - August 2020

The OMB Section 508 Dashboard is a reflection of all federal departments/agencies capturing key Section 508 metrics. All metrics are reviewed by OMB and provided to individual agency executives. Agencies are required to provide metrics for Acquisition, Agency EIT Lifecycle Activities, Testing and Validation, Complaints Process, and Training and Section 508 Compliance for Intranet and Internet websites.

Agency CIO: Sylvia Burns	Agency Section 508 Program Manager: Brooke Aiken
Agency Annual IT Budget: \$N/A	Agency Submitter: Brooke Aiken
Number of Employees Supporting Agency Section 508 Program: 1	Number of Contractors Supporting Agency Section 508 Program: 3

**AGENCY PROGRESS** 

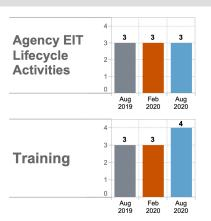
- ✓ Number of Internet web pages evaluated & tested: 40
- ✓ Percentage of Internet web pages meeting technical standards of those evaluated / tested: 94%
- ✓ Number of Intranet web pages evaluated & tested: 40
- ✓ Percentage of Intranet web pages meeting technical standards of those evaluated / tested: 93%

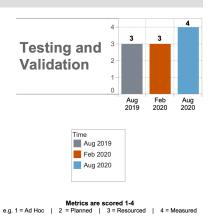


Feb

2020

2019





#### **General Services Administration**

Biannual Agency Section 508 Self Assessment Report to OMB – August 2020

The OMB Section 508 Dashboard is a reflection of all federal departments/agencies capturing key Section 508 metrics. All metrics are reviewed by OMB and provided to individual agency executives. Agencies are required to provide metrics for Acquisition, Agency EIT Lifecycle Activities, Testing and Validation, Complaints Process, and Training and Section 508 Compliance for Intranet and Internet websites.

Agency CIO: Dave Shive	Agency Section 508 Program Manager: Daniel G. Perkins
Agency Annual IT Budget: \$729M	Agency Submitter: Daniel G. Perkins
Number of Employees Supporting Agency Section 508 Program: 4	Number of Contractors Supporting Agency Section 508 Program: 0

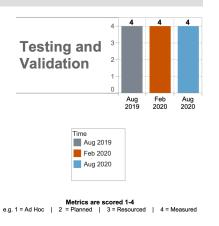
**AGENCY PROGRESS** 

- ✓ Number of Internet web pages evaluated & tested: 20,275
- ✓ Percentage of Internet web pages meeting technical standards of those evaluated / tested: 97%
- ✓ Number of Intranet web pages evaluated & tested: 9,558
- ✓ Percentage of Intranet web pages meeting technical standards of those evaluated / tested: 87%



2020





#### **Department of Health and Human Services**

Biannual Agency Section 508 Self Assessment Report to OMB - August 2020

The OMB Section 508 Dashboard is a reflection of all federal departments/agencies capturing key Section 508 metrics. All metrics are reviewed by OMB and provided to individual agency executives. Agencies are required to provide metrics for Acquisition, Agency EIT Lifecycle Activities, Testing and Validation, Complaints Process, and Training and Section 508 Compliance for Intranet and Internet websites.

Agency CIO: Perryn Ashmore (Acting)	Agency Section 508 Program Manager: Kate Maynor Sweeney
Agency Annual IT Budget: \$6.6B	Agency Submitter: Kate maynor Sweeney
Number of Employees Supporting Agency Section 508 Program: 100	Number of Contractors Supporting Agency Section 508 Program: 54

**AGENCY PROGRESS** 

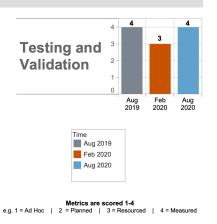
- ✓ Number of Internet web pages evaluated & tested: 0
- ✓ Percentage of Internet web pages meeting technical standards of those evaluated / tested: 0%
- ✓ Number of Intranet web pages evaluated & tested: 0
- ✓ Percentage of Intranet web pages meeting technical standards of those evaluated / tested: 0%



Feb

2020





#### **Department of Housing and Urban Development**

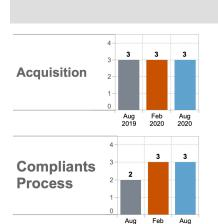
Biannual Agency Section 508 Self Assessment Report to OMB – August 2020

The OMB Section 508 Dashboard is a reflection of all federal departments/agencies capturing key Section 508 metrics. All metrics are reviewed by OMB and provided to individual agency executives. Agencies are required to provide metrics for Acquisition, Agency EIT Lifecycle Activities, Testing and Validation, Complaints Process, and Training and Section 508 Compliance for Intranet and Internet websites.

	Agency CIO: David Chow	Agency Section 508 Program Manager: Jeffery Salit
	Agency Annual IT Budget: \$437M	Agency Submitter: Jeffrey Salit
Ī	Number of Employees Supporting Agency Section 508 Program: 3	Number of Contractors Supporting Agency Section 508 Program: 1


**AGENCY PROGRESS** 

- ✓ Number of Internet web pages evaluated & tested: 100
- ✓ Percentage of Internet web pages meeting technical standards of those evaluated / tested: 97%
- ✓ Number of Intranet web pages evaluated & tested: 65
- ✓ Percentage of Intranet web pages meeting technical standards of those evaluated / tested: 90%



2020





#### **National Archives and Records Administration**

Biannual Agency Section 508 Self Assessment Report to OMB - August 2020

The OMB Section 508 Dashboard is a reflection of all federal departments/agencies capturing key Section 508 metrics. All metrics are reviewed by OMB and provided to individual agency executives. Agencies are required to provide metrics for Acquisition, Agency EIT Lifecycle Activities, Testing and Validation, Complaints Process, and Training and Section 508 Compliance for Intranet and Internet websites.


Agency CIO: Swarnali Haldar	Agency Section 508 Program Manager: Uttam Kumar
Agency Annual IT Budget: \$N/A	Agency Submitter: Frank Samuels
Number of Employees Supporting Agency Section 508 Program: 2	Number of Contractors Supporting Agency Section 508 Program: 0

- ✓ Number of Internet web pages evaluated & tested: 10
- ✓ Percentage of Internet web pages meeting technical standards of those evaluated / tested: 100%
- ✓ Number of Intranet web pages evaluated & tested: 10
- ✓ Percentage of Intranet web pages meeting technical standards of those evaluated / tested: 100%

## AGENCY PROGRESS







#### **National Aeronautics and Space Administration**

Biannual Agency Section 508 Self Assessment Report to OMB - August 2020

The OMB Section 508 Dashboard is a reflection of all federal departments/agencies capturing key Section 508 metrics. All metrics are reviewed by OMB and provided to individual agency executives. Agencies are required to provide metrics for Acquisition, Agency EIT Lifecycle Activities, Testing and Validation, Complaints Process, and Training and Section 508 Compliance for Intranet and Internet websites.

Agency CIO: Jeffery Seaton (Acting)	Agency Section 508 Program Manager: Travis Krantz
Agency Annual IT Budget: \$2.3B	Agency Submitter: Roger Kantz
Number of Employees Supporting Agency Section 508 Program: 10	Number of Contractors Supporting Agency Section 508 Program: 3

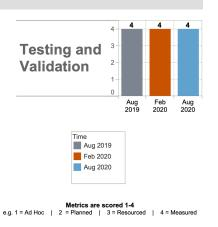
**AGENCY PROGRESS** 

- ✓ Number of Internet web pages evaluated & tested: 821
- ✓ Percentage of Internet web pages meeting technical standards of those evaluated / tested: 56%
- ✓ Number of Intranet web pages evaluated & tested: 1,981
- ✓ Percentage of Intranet web pages meeting technical standards of those evaluated / tested: 60%



2020





#### **National Credit Union Administration**

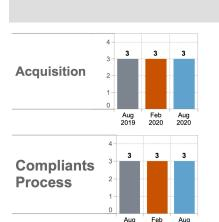
Biannual Agency Section 508 Self Assessment Report to OMB - August 2020

The OMB Section 508 Dashboard is a reflection of all federal departments/agencies capturing key Section 508 metrics. All metrics are reviewed by OMB and provided to individual agency executives. Agencies are required to provide metrics for Acquisition, Agency EIT Lifecycle Activities, Testing and Validation, Complaints Process, and Training and Section 508 Compliance for Intranet and Internet websites.

Agency CIO: Robert Foster	Agency Section 508 Program Manager: Nickol Davenport
Agency Annual IT Budget: \$N/A	Agency Submitter: Nickol Davenport
Number of Employees Supporting Agency Section 508 Program: 1	Number of Contractors Supporting Agency Section 508 Program: 1

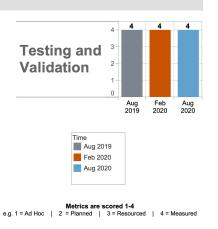
**AGENCY PROGRESS** 

- ✓ Number of Internet web pages evaluated & tested: 6,324
- ✓ Percentage of Internet web pages meeting technical standards of those evaluated / tested: 96%
- ✓ Number of Intranet web pages evaluated & tested: 635
- ✓ Percentage of Intranet web pages meeting technical standards of those evaluated / tested: 12%



2020





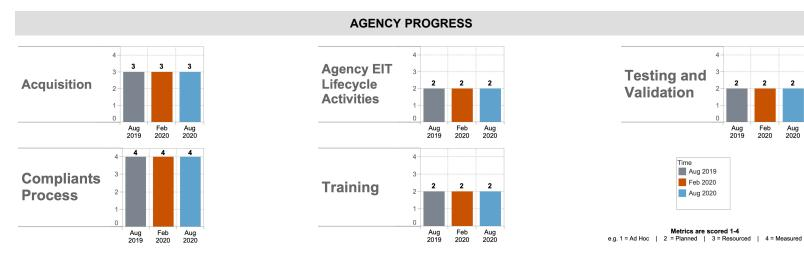
#### **Nuclear Regulatory Commission**

Biannual Agency Section 508 Self Assessment Report to OMB - August 2020

The OMB Section 508 Dashboard is a reflection of all federal departments/agencies capturing key Section 508 metrics. All metrics are reviewed by OMB and provided to individual agency executives. Agencies are required to provide metrics for Acquisition, Agency EIT Lifecycle Activities, Testing and Validation, Complaints Process, and Training and Section 508 Compliance for Intranet and Internet websites.

Agency CIO: David Nelson	Agency Section 508 Program Manager: John D. Beatty
Agency Annual IT Budget: \$163M	Agency Submitter: John D. Beatty
Number of Employees Supporting Agency Section 508 Program: 1	Number of Contractors Supporting Agency Section 508 Program: 0

- ✓ Number of Internet web pages evaluated & tested: 5
- ✓ Percentage of Internet web pages meeting technical standards of those evaluated / tested: 0%
- ✓ Number of Intranet web pages evaluated & tested: 10
- ✓ Percentage of Intranet web pages meeting technical standards of those evaluated / tested: 0%



#### **National Science Foundation**

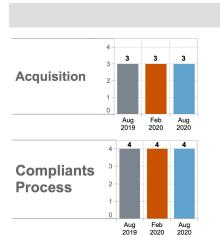
Biannual Agency Section 508 Self Assessment Report to OMB - August 2020

The OMB Section 508 Dashboard is a reflection of all federal departments/agencies capturing key Section 508 metrics. All metrics are reviewed by OMB and provided to individual agency executives. Agencies are required to provide metrics for Acquisition, Agency EIT Lifecycle Activities, Testing and Validation, Complaints Process, and Training and Section 508 Compliance for Intranet and Internet websites.

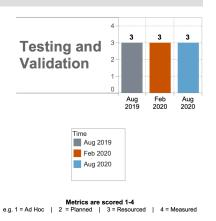
Agency CIO: Dorothy Aronson	Agency Section 508 Program Manager: Katherine Otts
Agency Annual IT Budget: \$132M	Agency Submitter: Katherine Otts
Number of Employees Supporting Agency Section 508 Program: 2	Number of Contractors Supporting Agency Section 508 Program:

**AGENCY PROGRESS** 

- ✓ Number of Internet web pages evaluated & tested: 25
- ✓ Percentage of Internet web pages meeting technical standards of those evaluated / tested: 73%
- ✓ Number of Intranet web pages evaluated & tested: 0
- ✓ Percentage of Intranet web pages meeting technical standards of those evaluated / tested: 0%








#### **Office of Personnel Management**

Biannual Agency Section 508 Self Assessment Report to OMB - August 2020

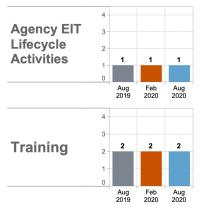
The OMB Section 508 Dashboard is a reflection of all federal departments/agencies capturing key Section 508 metrics. All metrics are reviewed by OMB and provided to individual agency executives. Agencies are required to provide metrics for Acquisition, Agency EIT Lifecycle Activities, Testing and Validation, Complaints Process, and Training and Section 508 Compliance for Intranet and Internet websites.

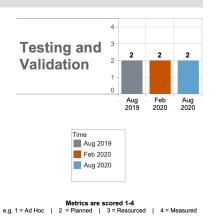
Agency CIO: Claire Mantorana	Agency Section 508 Program Manager: Bethany Letanlien
Agency Annual IT Budget: \$147M	Agency Submitter: Bethany Letanlien
Number of Employees Supporting Agency Section 508 Program: 5	Number of Contractors Supporting Agency Section 508 Program: 5

- ✓ Number of Internet web pages evaluated & tested: 2,245
- ✓ Percentage of Internet web pages meeting technical standards of those evaluated / tested: 97%
- ✓ Number of Intranet web pages evaluated & tested: 50
- ✓ Percentage of Intranet web pages meeting technical standards of those evaluated / tested: 100%









#### **Small Business Administration**

Biannual Agency Section 508 Self Assessment Report to OMB - August 2020

The OMB Section 508 Dashboard is a reflection of all federal departments/agencies capturing key Section 508 metrics. All metrics are reviewed by OMB and provided to individual agency executives. Agencies are required to provide metrics for Acquisition, Agency EIT Lifecycle Activities, Testing and Validation, Complaints Process, and Training and Section 508 Compliance for Intranet and Internet websites.

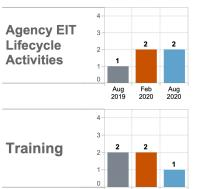
	Agency CIO: Keith Bluestein	Agency Section 508 Program Manager: Shawn Garmer
	Agency Annual IT Budget: \$117M	Agency Submitter: Shawn Garmer
Ī	Number of Employees Supporting Agency Section 508 Program: 1	Number of Contractors Supporting Agency Section 508 Program: 1

**AGENCY PROGRESS** 

- ✓ Number of Internet web pages evaluated & tested: 935
- ✓ Percentage of Internet web pages meeting technical standards of those evaluated / tested: 30%
- ✓ Number of Intranet web pages evaluated & tested: 10
- ✓ Percentage of Intranet web pages meeting technical standards of those evaluated / tested: 20%









e.g. 1 = Ad Hoc | 2 = Planned | 3 = Resourced | 4 = Measured

#### **Securities and Exchange Commission**

Biannual Agency Section 508 Self Assessment Report to OMB - August 2020

The OMB Section 508 Dashboard is a reflection of all federal departments/agencies capturing key Section 508 metrics. All metrics are reviewed by OMB and provided to individual agency executives. Agencies are required to provide metrics for Acquisition, Agency EIT Lifecycle Activities, Testing and Validation, Complaints Process, and Training and Section 508 Compliance for Intranet and Internet websites.

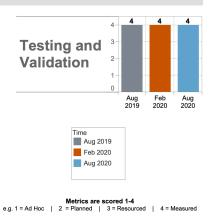
Agency CIO: David Bottom	Agency Section 508 Program Manager: Sharvon Jones
Agency Annual IT Budget: \$N/A	Agency Submitter: Sharvon Jones
Number of Employees Supporting Agency Section 508 Program: 2	Number of Contractors Supporting Agency Section 508 Program: 0

**AGENCY PROGRESS** 

- ✓ Number of Internet web pages evaluated & tested: 8
- ✓ Percentage of Internet web pages meeting technical standards of those evaluated / tested: 94%
- ✓ Number of Intranet web pages evaluated & tested: 28
- ✓ Percentage of Intranet web pages meeting technical standards of those evaluated / tested: 93%







#### **Social Security Administration**

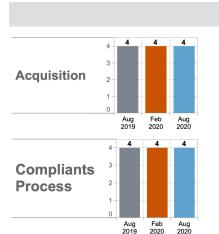
Biannual Agency Section 508 Self Assessment Report to OMB - August 2020

The OMB Section 508 Dashboard is a reflection of all federal departments/agencies capturing key Section 508 metrics. All metrics are reviewed by OMB and provided to individual agency executives. Agencies are required to provide metrics for Acquisition, Agency EIT Lifecycle Activities, Testing and Validation, Complaints Process, and Training and Section 508 Compliance for Intranet and Internet websites.

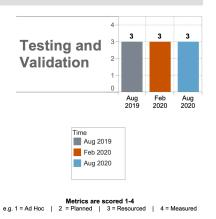
Agency CIO: Rajive Mathur	Agency Section 508 Program Manager: Pierce Crowell
Agency Annual IT Budget: \$2B	Agency Submitter: Pierce Crowell
Number of Employees Supporting Agency Section 508 Program: 31	Number of Contractors Supporting Agency Section 508 Program: 9

**AGENCY PROGRESS** 

- ✓ Number of Internet web pages evaluated & tested: 25,009
- ✓ Percentage of Internet web pages meeting technical standards of those evaluated / tested: 99%
- ✓ Number of Intranet web pages evaluated & tested: 49,054
- ✓ Percentage of Intranet web pages meeting technical standards of those evaluated / tested: 88%







#### **Department of State**

Biannual Agency Section 508 Self Assessment Report to OMB - August 2020

The OMB Section 508 Dashboard is a reflection of all federal departments/agencies capturing key Section 508 metrics. All metrics are reviewed by OMB and provided to individual agency executives. Agencies are required to provide metrics for Acquisition, Agency EIT Lifecycle Activities, Testing and Validation, Complaints Process, and Training and Section 508 Compliance for Intranet and Internet websites.

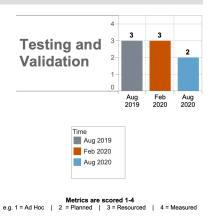
Agency CIO: Stuart McGuigan	Agency Section 508 Program Manager: David Conner
Agency Annual IT Budget: \$2.4B	Agency Submitter: David Conner
Number of Employees Supporting Agency Section 508 Program: 2	Number of Contractors Supporting Agency Section 508 Program: 1

**AGENCY PROGRESS** 

- ✓ Number of Internet web pages evaluated & tested: 12
- ✓ Percentage of Internet web pages meeting technical standards of those evaluated / tested: 100%
- ✓ Number of Intranet web pages evaluated & tested: 12
- ✓ Percentage of Intranet web pages meeting technical standards of those evaluated / tested: 100%







#### **Department of the Treasury**

Biannual Agency Section 508 Self Assessment Report to OMB - August 2020

The OMB Section 508 Dashboard is a reflection of all federal departments/agencies capturing key Section 508 metrics. All metrics are reviewed by OMB and provided to individual agency executives. Agencies are required to provide metrics for Acquisition, Agency EIT Lifecycle Activities, Testing and Validation, Complaints Process, and Training and Section 508 Compliance for Intranet and Internet websites.

Agency CIO: Eric Olson	Agency Section 508 Program Manager: Vacant (Jan 2020)
Agency Annual IT Budget: \$4.8B	Agency Submitter: Katelyn Foreman
Number of Employees Supporting Agency Section 508 Program: 21	Number of Contractors Supporting Agency Section 508 Program: 12

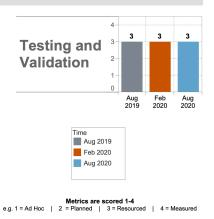
**AGENCY PROGRESS** 

- ✓ Number of Internet web pages evaluated & tested: 11,826
- ✓ Percentage of Internet web pages meeting technical standards of those evaluated / tested: 94%
- ✓ Number of Intranet web pages evaluated & tested: 3,131
- ✓ Percentage of Intranet web pages meeting technical standards of those evaluated / tested: 61%



2019





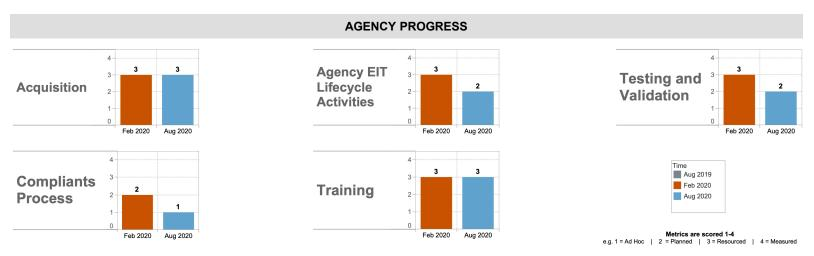
#### **United States Access Board**

Biannual Agency Section 508 Self Assessment Report to OMB - August 2020

The OMB Section 508 Dashboard is a reflection of all federal departments/agencies capturing key Section 508 metrics. All metrics are reviewed by OMB and provided to individual agency executives. Agencies are required to provide metrics for Acquisition, Agency EIT Lifecycle Activities, Testing and Validation, Complaints Process, and Training and Section 508 Compliance for Intranet and Internet websites.

Agency CIO: Gretchen Jacobs	Agency Section 508 Program Manager: Bruce Bailey
Agency Annual IT Budget: \$N/A	Agency Submitter: Susan Little
Number of Employees Supporting Agency Section 508 Program: 1	Number of Contractors Supporting Agency Section 508 Program: 0

- ✓ Number of Internet web pages evaluated & tested: 50
- ✓ Percentage of Internet web pages meeting technical standards of those evaluated / tested: 99%
- ✓ Number of Intranet web pages evaluated & tested: 10
- ✓ Percentage of Intranet web pages meeting technical standards of those evaluated / tested: 100%



#### **Unites States Agency for International Development**

Biannual Agency Section 508 Self Assessment Report to OMB - August 2020

The OMB Section 508 Dashboard is a reflection of all federal departments/agencies capturing key Section 508 metrics. All metrics are reviewed by OMB and provided to individual agency executives. Agencies are required to provide metrics for Acquisition, Agency EIT Lifecycle Activities, Testing and Validation, Complaints Process, and Training and Section 508 Compliance for Intranet and Internet websites.

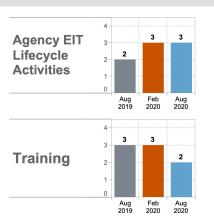
Agency CIO: Jay Mahanand	Agency Section 508 Program Manager: William Morgan
Agency Annual IT Budget: \$217M	Agency Submitter: William Morgan
Number of Employees Supporting Agency Section 508 Program: 3	Number of Contractors Supporting Agency Section 508 Program: 1

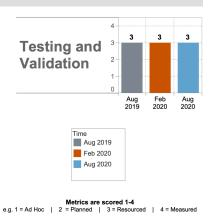
**AGENCY PROGRESS** 

- ✓ Number of Internet web pages evaluated & tested: 48
- ✓ Percentage of Internet web pages meeting technical standards of those evaluated / tested: 47%
- ✓ Number of Intranet web pages evaluated & tested: 0
- ✓ Percentage of Intranet web pages meeting technical standards of those evaluated / tested: 0%



2020





#### **Department of Agriculture**

Biannual Agency Section 508 Self Assessment Report to OMB – August 2020

The OMB Section 508 Dashboard is a reflection of all federal departments/agencies capturing key Section 508 metrics. All metrics are reviewed by OMB and provided to individual agency executives. Agencies are required to provide metrics for Acquisition, Agency EIT Lifecycle Activities, Testing and Validation, Complaints Process, and Training and Section 508 Compliance for Intranet and Internet websites.

Agency CIO: Gary Washington	Agency Section 508 Program Manager: Angela Williams
Agency Annual IT Budget: \$2.4B	Agency Submitter: Angela Williams
Number of Employees Supporting Agency Section 508 Program: 31	Number of Contractors Supporting Agency Section 508 Program: 6

**AGENCY PROGRESS** 


- ✓ Number of Internet web pages evaluated & tested: 249,087
- ✓ Percentage of Internet web pages meeting technical standards of those evaluated / tested: 75%
- ✓ Number of Intranet web pages evaluated & tested: 6,258
- ✓ Percentage of Intranet web pages meeting technical standards of those evaluated / tested: 52%



2019

2020





#### **United States International Trade Commission**

Biannual Agency Section 508 Self Assessment Report to OMB - August 2020

The OMB Section 508 Dashboard is a reflection of all federal departments/agencies capturing key Section 508 metrics. All metrics are reviewed by OMB and provided to individual agency executives. Agencies are required to provide metrics for Acquisition, Agency EIT Lifecycle Activities, Testing and Validation, Complaints Process, and Training and Section 508 Compliance for Intranet and Internet websites.

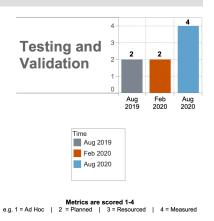
Agency CIO: Keith B. Vaughn	Agency Section 508 Program Manager: Carrin Brown
Agency Annual IT Budget: \$N/A	Agency Submitter: Carrin Brown
Number of Employees Supporting Agency Section 508 Program: 2	Number of Contractors Supporting Agency Section 508 Program: 0

**AGENCY PROGRESS** 

- ✓ Number of Internet web pages evaluated & tested: 3,948
- ✓ Percentage of Internet web pages meeting technical standards of those evaluated / tested: 96%
- ✓ Number of Intranet web pages evaluated & tested: 185
- ✓ Percentage of Intranet web pages meeting technical standards of those evaluated / tested: 70%







#### **Department of Veterans Affairs**

Biannual Agency Section 508 Self Assessment Report to OMB – August 2020

The OMB Section 508 Dashboard is a reflection of all federal departments/agencies capturing key Section 508 metrics. All metrics are reviewed by OMB and provided to individual agency executives. Agencies are required to provide metrics for Acquisition, Agency EIT Lifecycle Activities, Testing and Validation, Complaints Process, and Training and Section 508 Compliance for Intranet and Internet websites.

Agency CIO: James Gfrerer	Agency Section 508 Program Manager: Pat Sheehan
Agency Annual IT Budget: \$6.1B	Agency Submitter: Derrick Curtis
Number of Employees Supporting Agency Section 508 Program: 25	Number of Contractors Supporting Agency Section 508 Program: 39

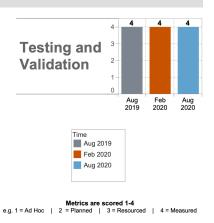
**AGENCY PROGRESS** 

- ✓ Number of Internet web pages evaluated & tested: 178,465
- ✔ Percentage of Internet web pages meeting technical standards of those evaluated / tested: 0%
- ✓ Number of Intranet web pages evaluated & tested: 232,280
- ✔ Percentage of Intranet web pages meeting technical standards of those evaluated / tested: 0%



2020



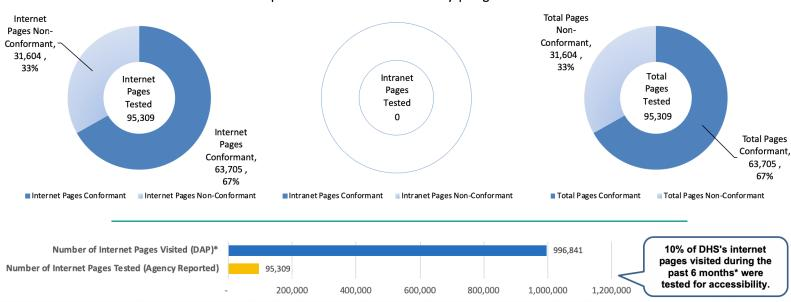


## Webpage Conformance: Snapshot

## Department of Homeland Security

Conformance of Self-reported Internet and Intranet Webpages Tested

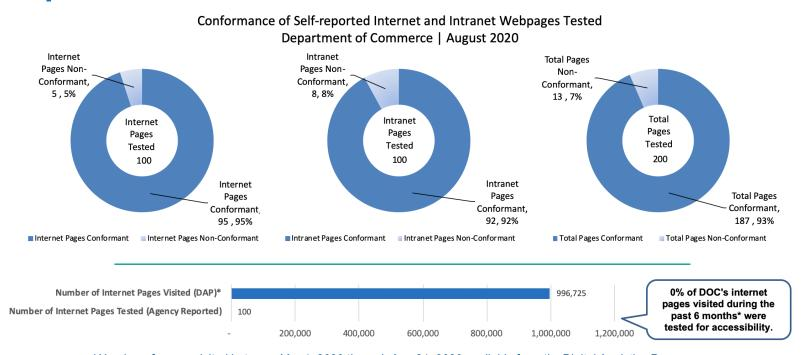
Department of Homeland Security | August 2020



<sup>\*</sup>Number of pages visited between Mar 1, 2020 through Aug 31, 2020 available from the Digital Analytics Program.

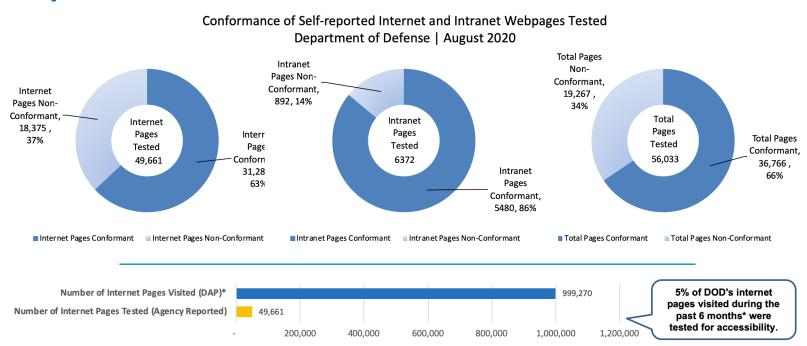
## Webpage Conformance: Snapshot

## **Department of Commerce**



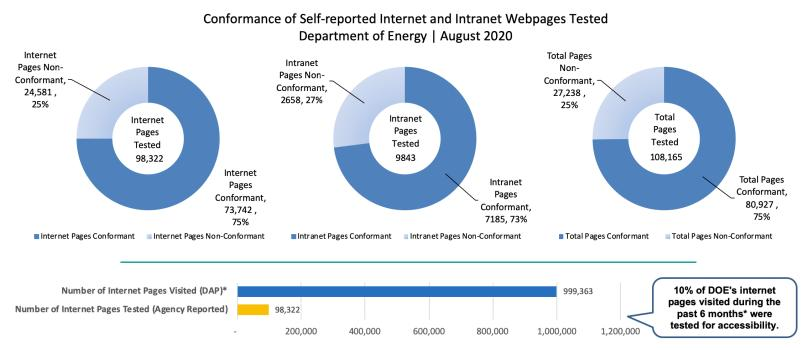
<sup>\*</sup>Number of pages visited between Mar 1, 2020 through Aug 31, 2020 available from the Digital Analytics Program.

#### **Department of Defense**

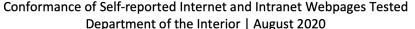


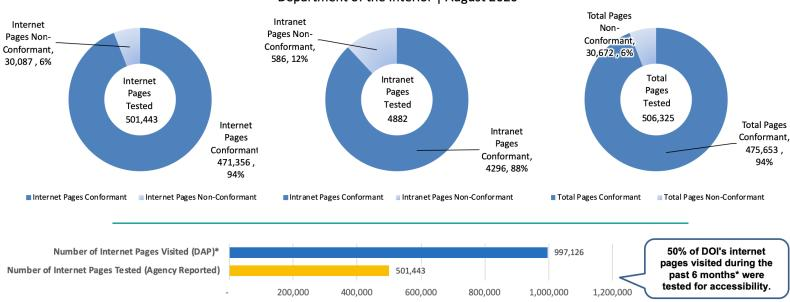
<sup>\*</sup>Number of pages visited between Mar 1, 2020 through Aug 31, 2020 available from the Digital Analytics Program.

### **Department of Energy**

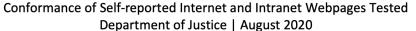


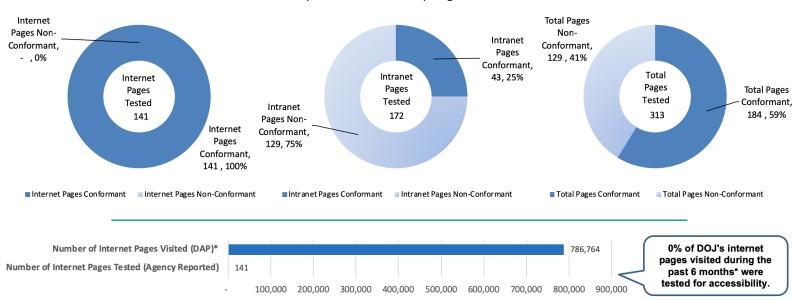
### Department of the Interior



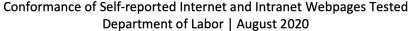


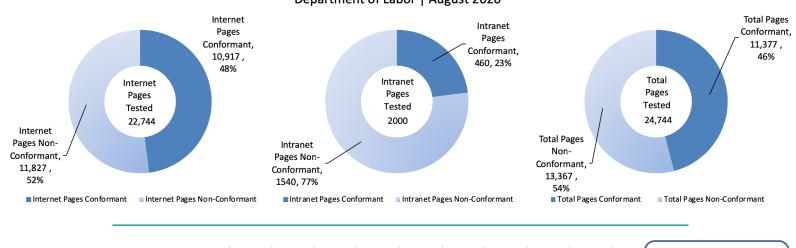
### **Department of Justice**

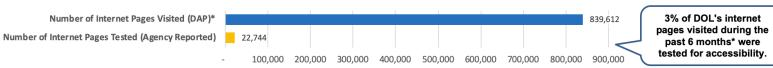




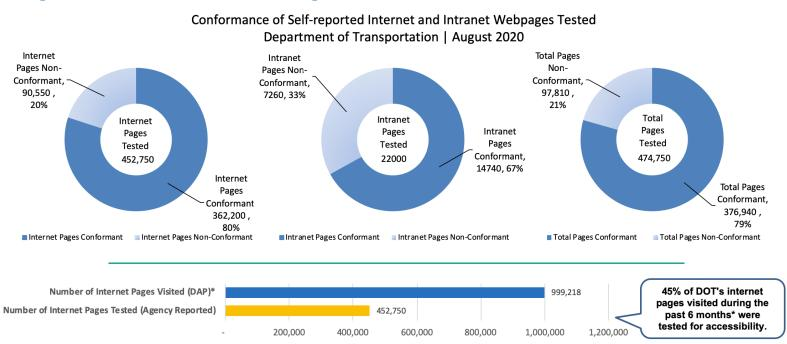
### **Department of Labor**





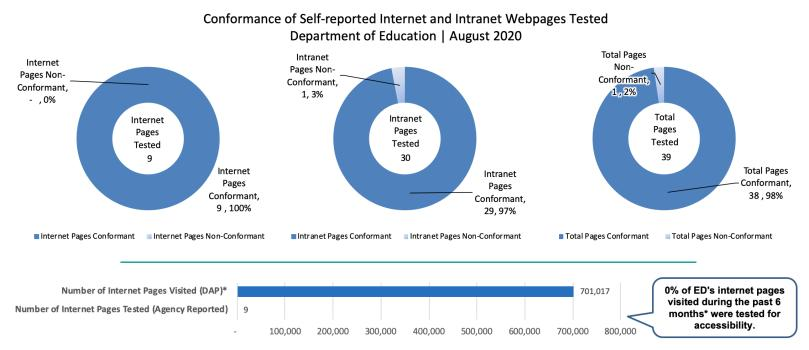


### Department of Transportation



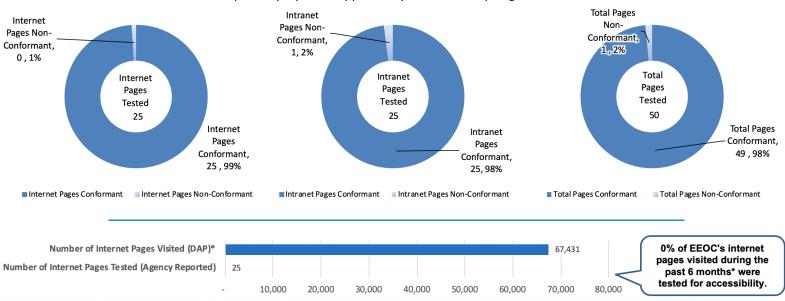
<sup>\*</sup>Number of pages visited between Mar 1, 2020 through Aug 31, 2020 available from the Digital Analytics Program.

### Department of Education



### **Equal Employment Opportunity Commission**

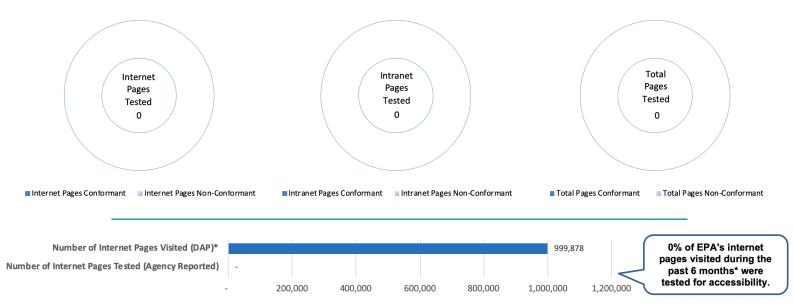
Conformance of Self-reported Internet and Intranet Webpages Tested
Equal Employment Opportunity Commission | August 2020



<sup>\*</sup>Number of pages visited between Mar 1, 2020 through Aug 31, 2020 available from the Digital Analytics Program.

### **Environmental Protection Agency**


Conformance of Self-reported Internet and Intranet Webpages Tested
Environmental Protection Agency | August 2020



<sup>\*</sup>Number of pages visited between Mar 1, 2020 through Aug 31, 2020 available from the Digital Analytics Program.

#### Federal Communications Commission

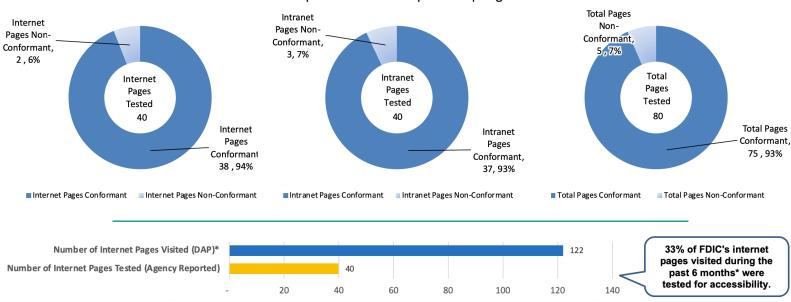
Conformance of Self-reported Internet and Intranet Webpages Tested
Federal Communication Commission | August 2020



<sup>\*</sup>Number of pages visited between Mar 1, 2020 through Aug 31, 2020 available from the Digital Analytics Program.

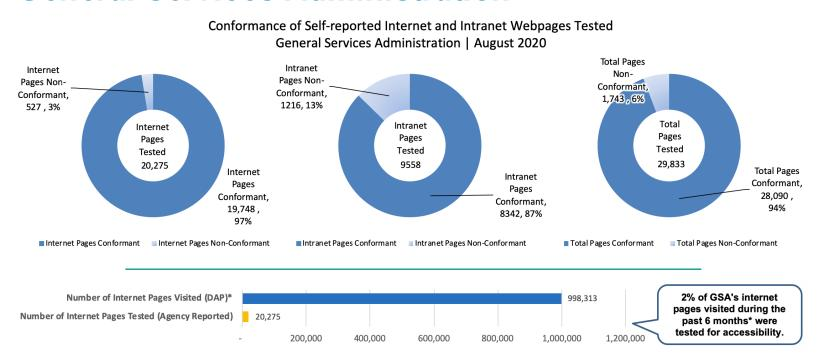
### Federal Deposit Insurance Corporation

Conformance of Self-reported Internet and Intranet Webpages Tested
Federal Deposit Insurance Corporation | August 2020



<sup>\*</sup>Number of pages visited between Mar 1, 2020 through Aug 31, 2020 available from the Digital Analytics Program.

#### General Services Administration

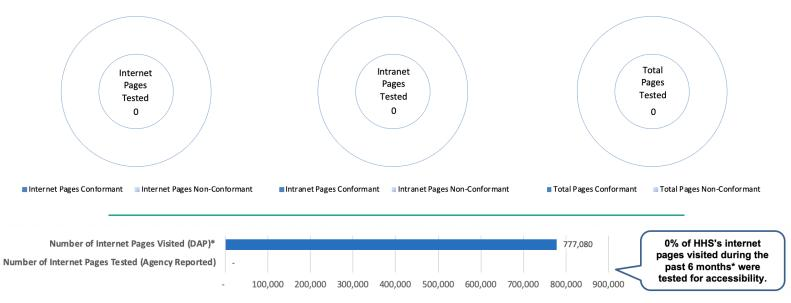


<sup>\*</sup>Number of pages visited between Mar 1, 2020 through Aug 31, 2020 available from the Digital Analytics Program.

### Department of Health and Human Services

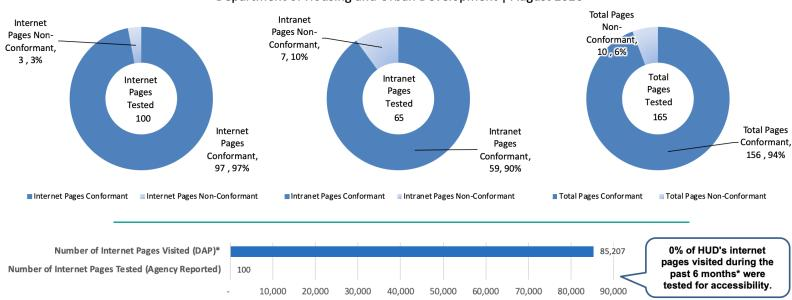
Conformance of Self-reported Internet and Intranet Webpages Tested

Department of Health and Human Services | August 2020



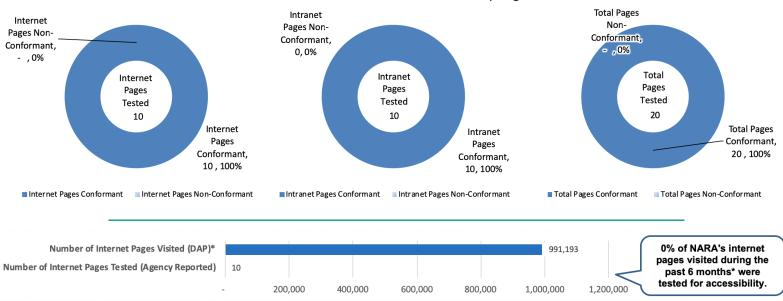
### Department of Housing and Urban Development

Conformance of Self-reported Internet and Intranet Webpages Tested
Department of Housing and Urban Development | August 2020



#### National Archives and Records Administration

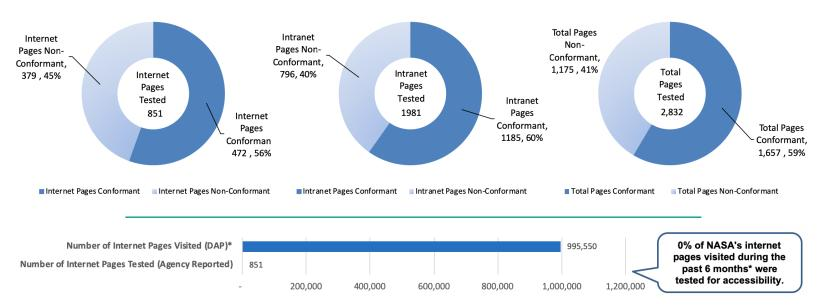
Conformance of Self-reported Internet and Intranet Webpages Tested
National Archives and Records Administration | August 2020



<sup>\*</sup>Number of pages visited between Mar 1, 2020 through Aug 31, 2020 available from the Digital Analytics Program.

### National Aeronautics and Space Administration

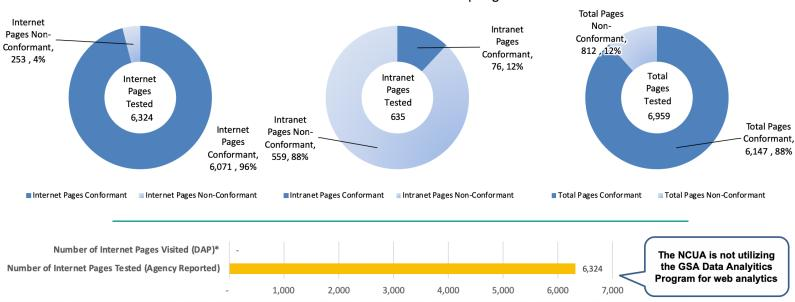
Conformance of Self-reported Internet and Intranet Webpages Tested
National Aeronautics and Space Administration | August 2020



<sup>\*</sup>Number of pages visited between Mar 1, 2020 through Aug 31, 2020 available from the Digital Analytics Program.

#### National Credit Union Administration

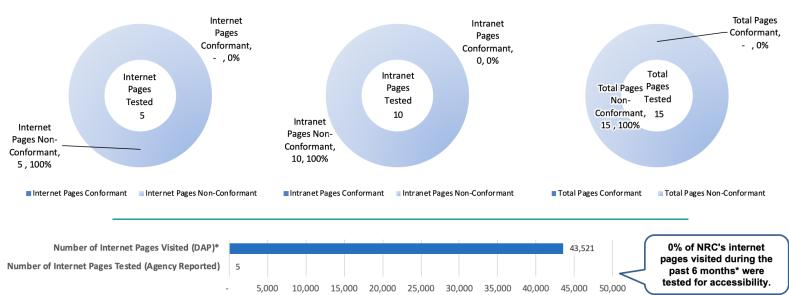




<sup>\*</sup>Number of pages visited between Mar 1, 2020 through Aug 31, 2020 available from the Digital Analytics Program.

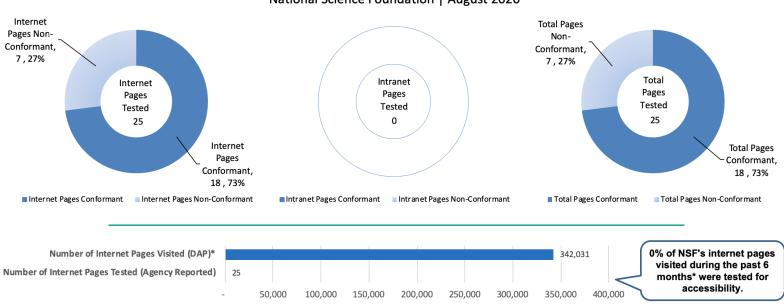
### **Nuclear Regulatory Commission**

Conformance of Self-reported Internet and Intranet Webpages Tested
Nuclear Regulatory Commission | August 2020



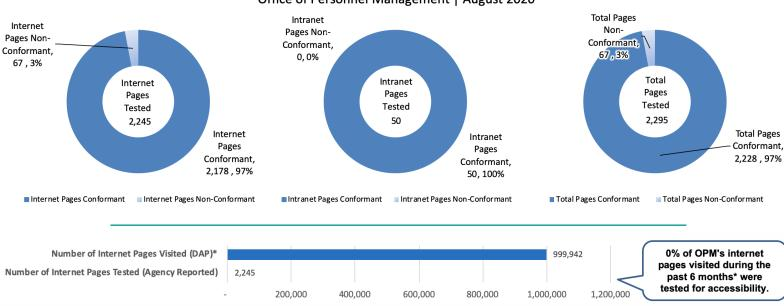
#### National Science Foundation



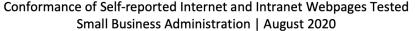


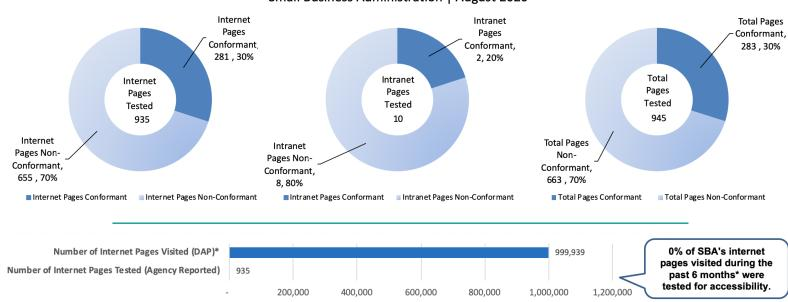
### Office of Personnel Management





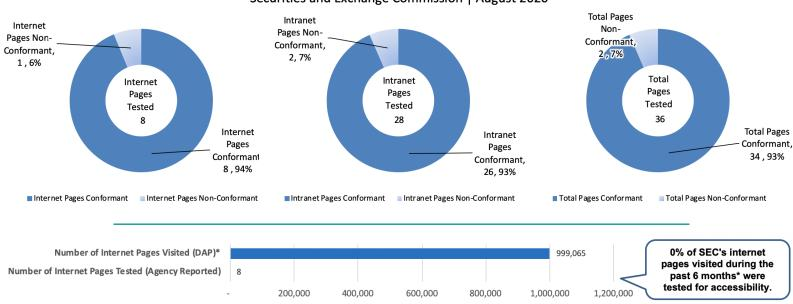
#### Small Business Administration



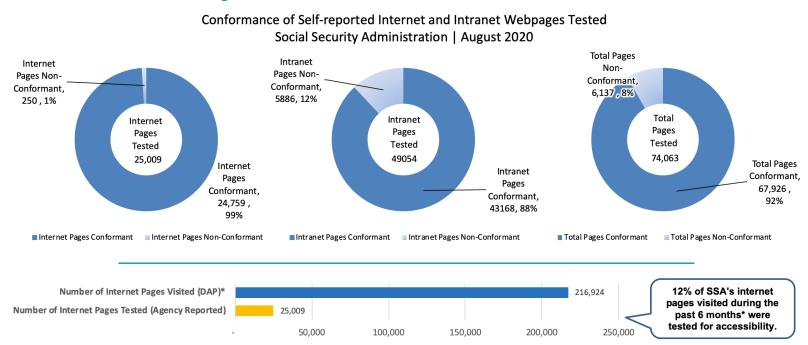


### Securities and Exchange Commission



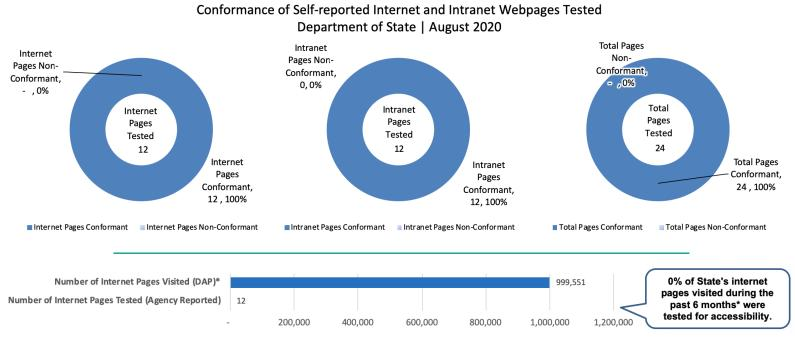


### Social Security Administration



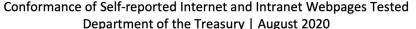
<sup>\*</sup>Number of pages visited between Mar 1, 2020 through Aug 31, 2020 available from the Digital Analytics Program.

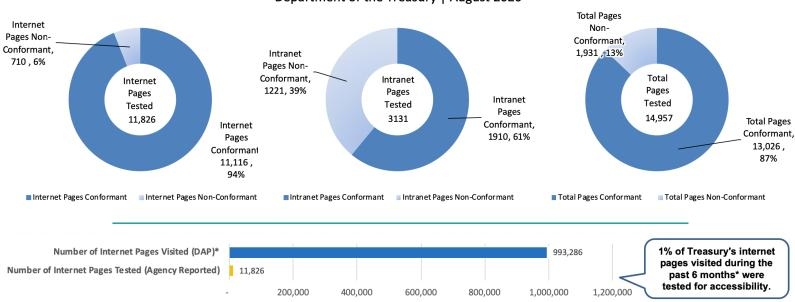
### **Department of State**



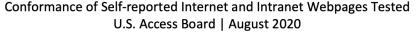
<sup>\*</sup>Number of pages visited between Mar 1, 2020 through Aug 31, 2020 available from the Digital Analytics Program.

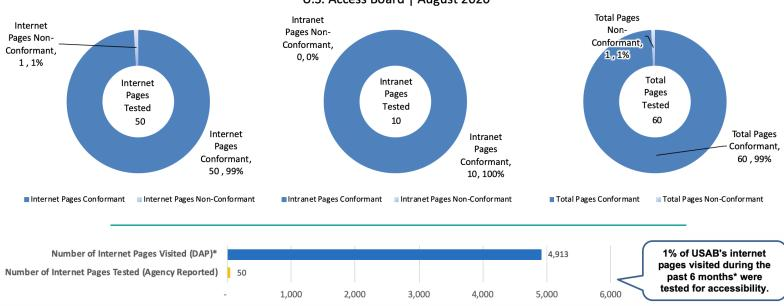
### Department of the Treasury





#### United States Access Board

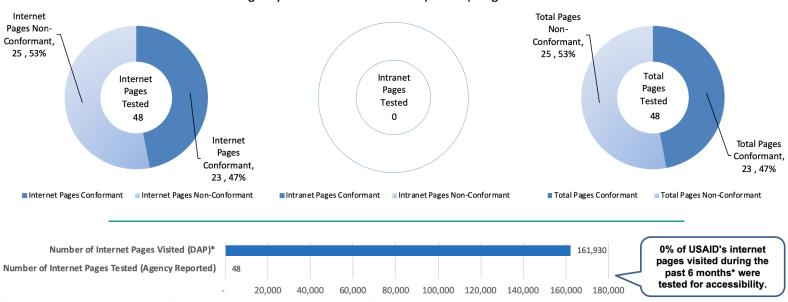




<sup>\*</sup>Number of pages visited between Mar 1, 2020 through Aug 31, 2020 available from the Digital Analytics Program.

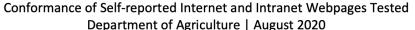
### United States Agency for International Development

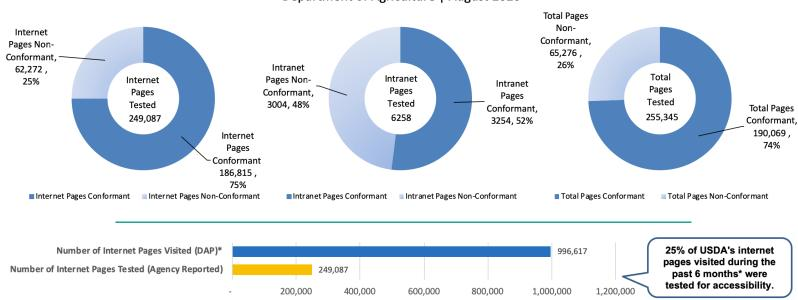
Conformance of Self-reported Internet and Intranet Webpages Tested
Agency for International Development | August 2020



<sup>\*</sup>Number of pages visited between Mar 1, 2020 through Aug 31, 2020 available from the Digital Analytics Program.

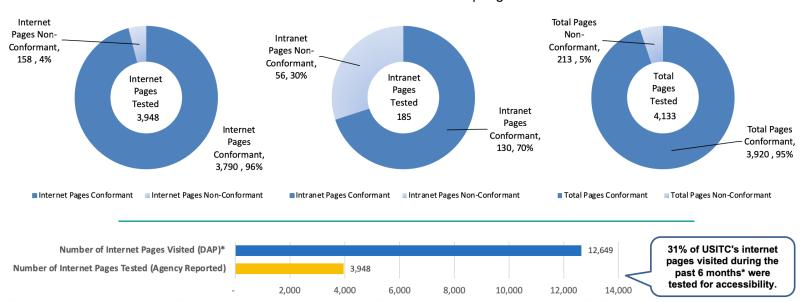
### Department of Agriculture





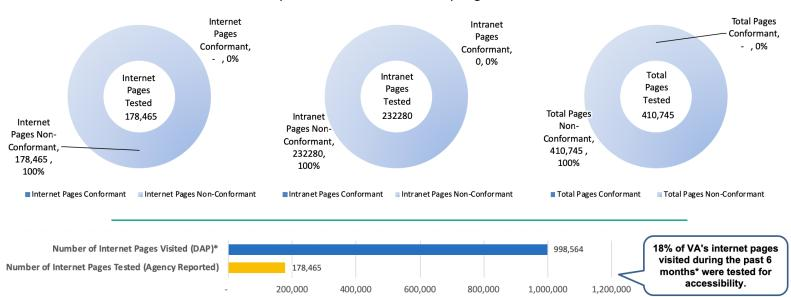
#### United States International Trade Commission

Conformance of Self-reported Internet and Intranet Webpages Tested
U.S. International Trade Commission | August 2020



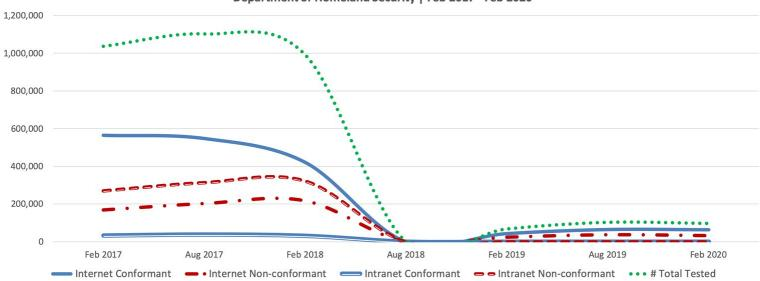
### Department of Veterans Affairs

Conformance of Self-reported Internet and Intranet Webpages Tested
Department of Veterans Affairs | August 2020

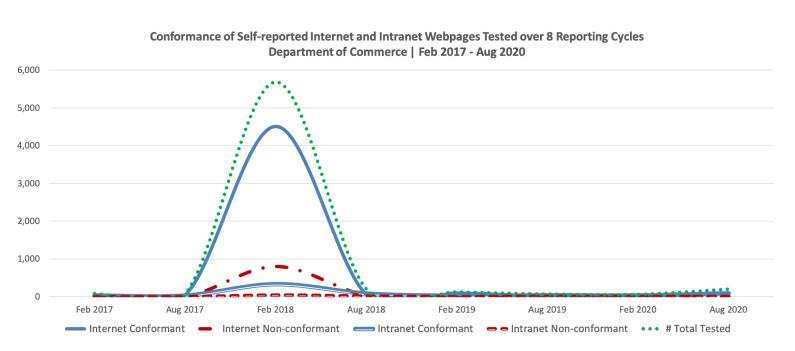


### **Department of Homeland Security**



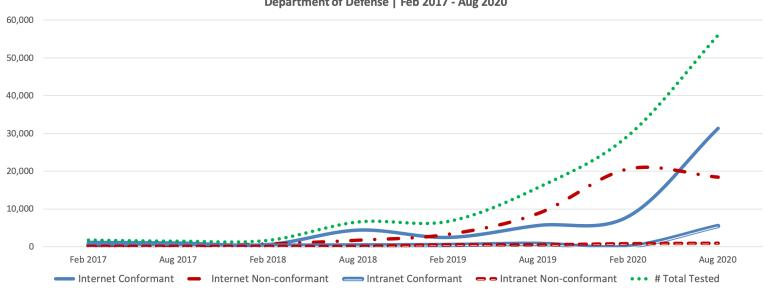


### **Department of Commerce**

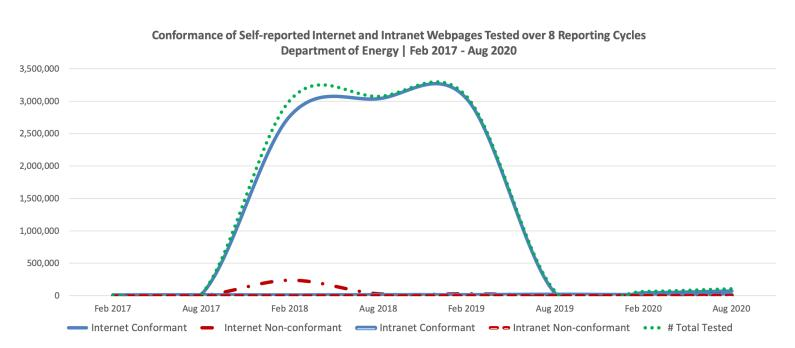


### **Department of Defense**

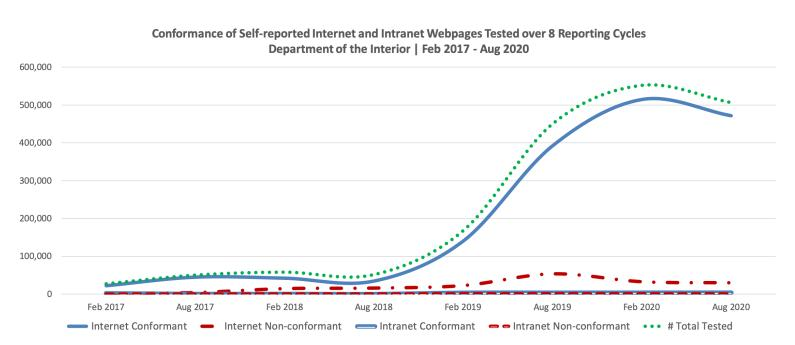




### **Department of Energy**

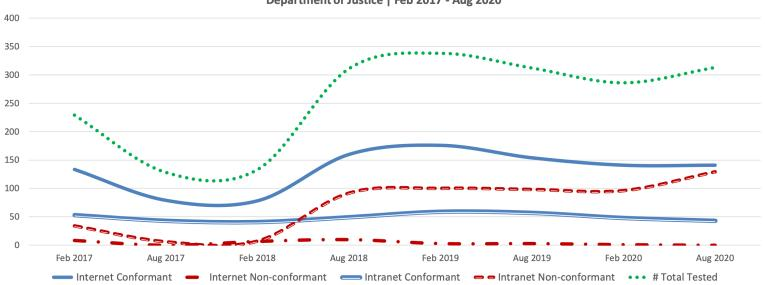


### Department of the Interior



### **Department of Justice**





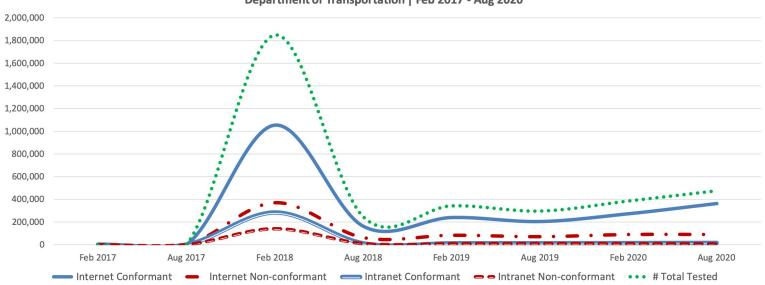
### **Department of Labor**





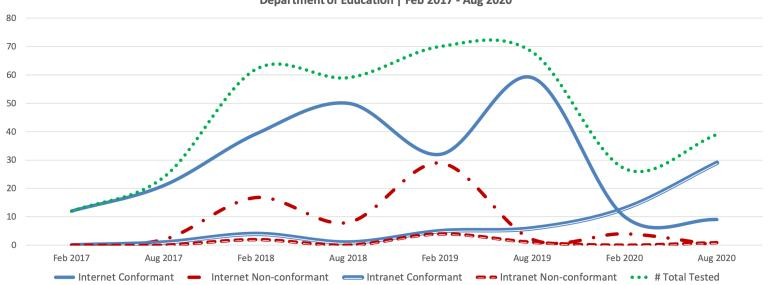
#### Department of Transportation





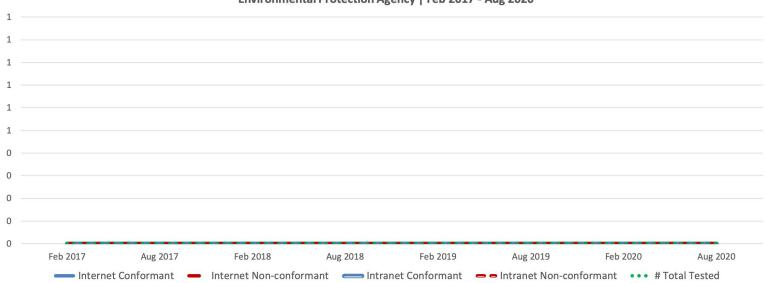
#### Department of Education





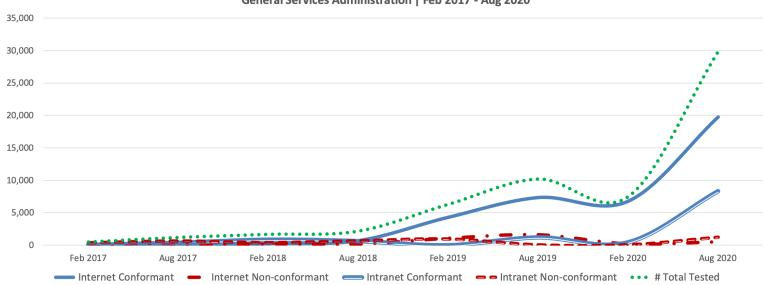
### **Environmental Protection Agency**

Conformance of Self-reported Internet and Intranet Webpages Tested over 8 Reporting Cycles
Environmental Protection Agency | Feb 2017 - Aug 2020



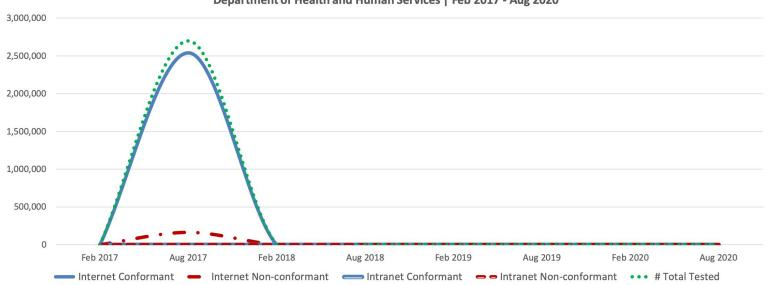
#### General Services Administration





#### Department of Health and Human Services

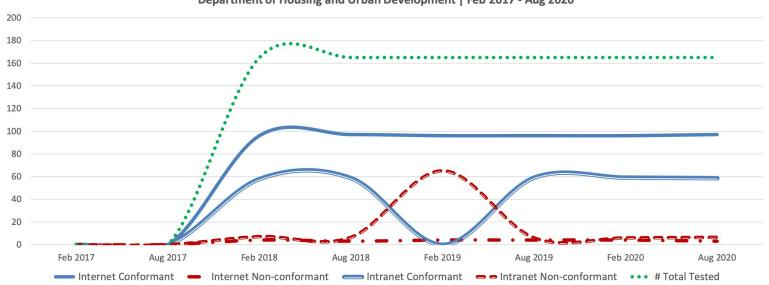
Conformance of Self-reported Internet and Intranet Webpages Tested over 8 Reporting Cycles
Department of Health and Human Services | Feb 2017 - Aug 2020



#### Department of Housing and Urban Development

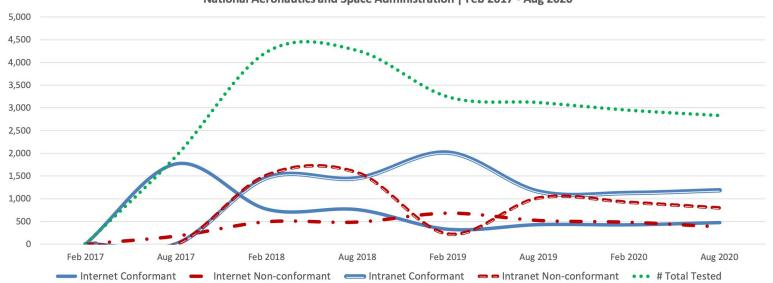
Conformance of Self-reported Internet and Intranet Webpages Tested over 8 Reporting Cycles

Department of Housing and Urban Development | Feb 2017 - Aug 2020



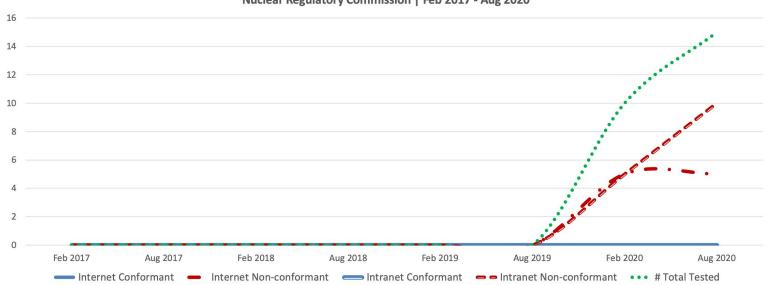
#### National Aeronautics and Space Administration

Conformance of Self-reported Internet and Intranet Webpages Tested over 8 Reporting Cycles
National Aeronautics and Space Administration | Feb 2017 - Aug 2020



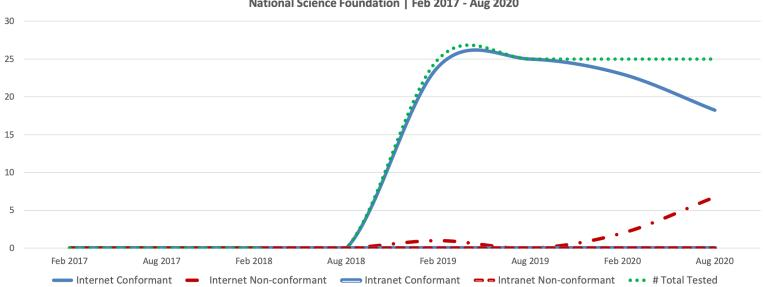
### **Nuclear Regulatory Commission**

Conformance of Self-reported Internet and Intranet Webpages Tested over 8 Reporting Cycles
Nuclear Regulatory Commission | Feb 2017 - Aug 2020



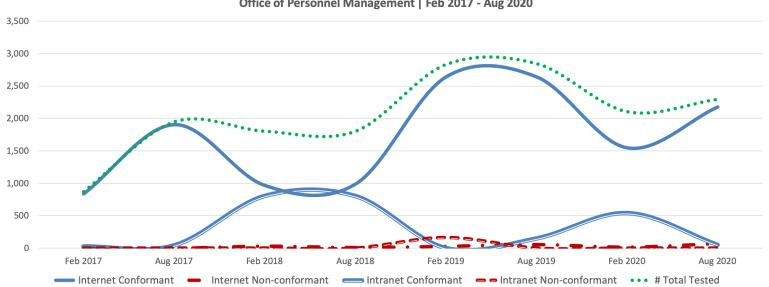
#### **National Science Foundation**





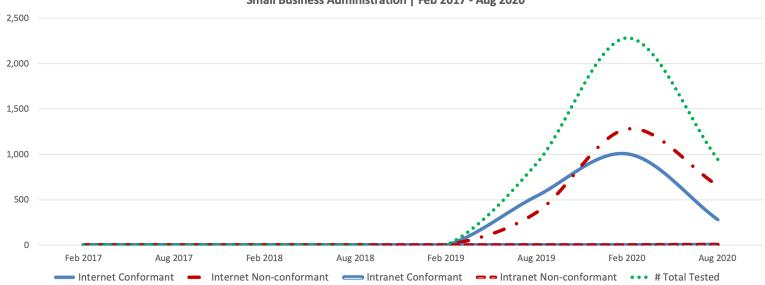
### Office of Personnel Management





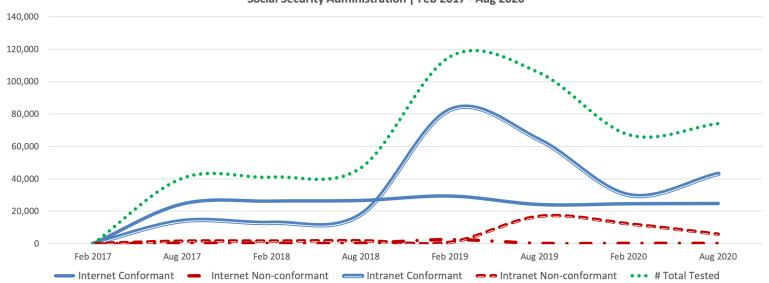
#### Small Business Administration

Conformance of Self-reported Internet and Intranet Webpages Tested over 8 Reporting Cycles
Small Business Administration | Feb 2017 - Aug 2020



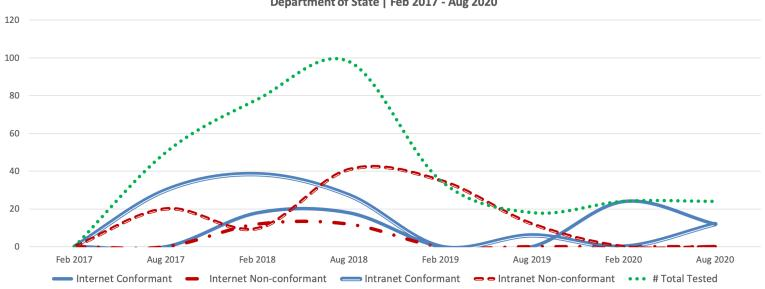
### Social Security Administration

Conformance of Self-reported Internet and Intranet Webpages Tested over 8 Reporting Cycles
Social Security Administration | Feb 2017 - Aug 2020



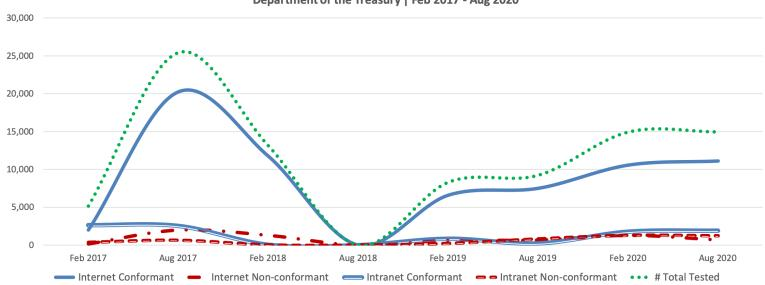
### **Department of State**





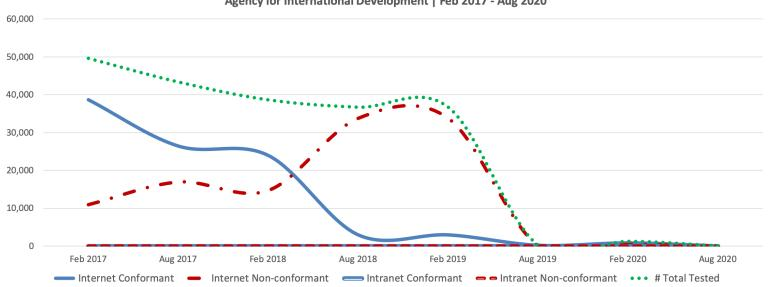
### Department of the Treasury



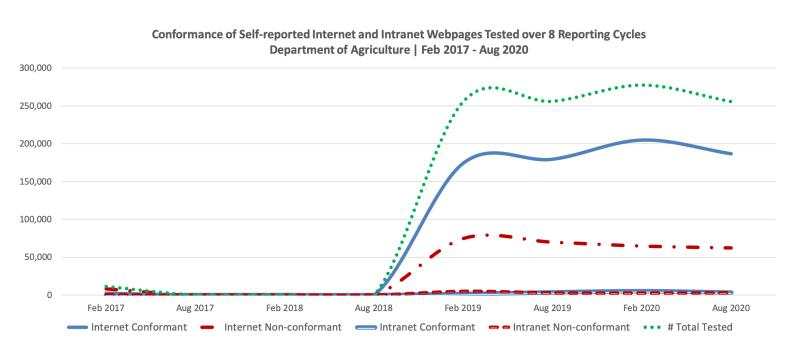


### United States Agency for International Development



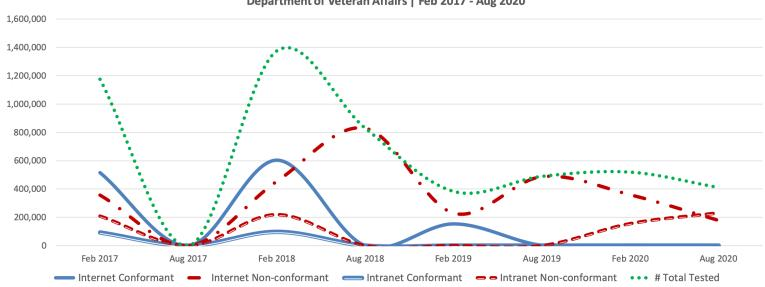


### **Department of Agriculture**

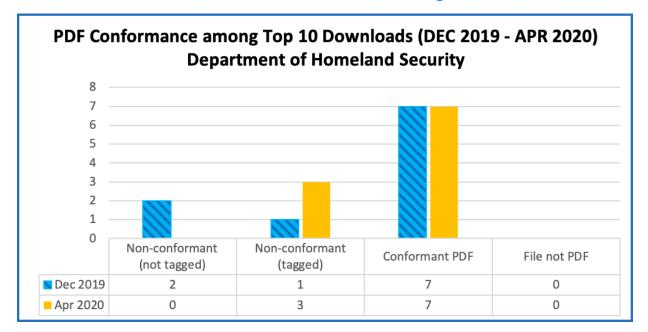


### Department of Veterans Affairs

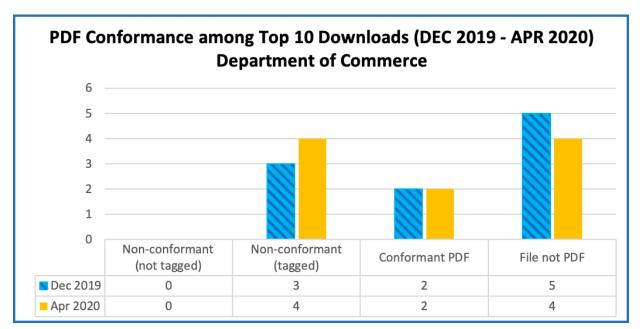




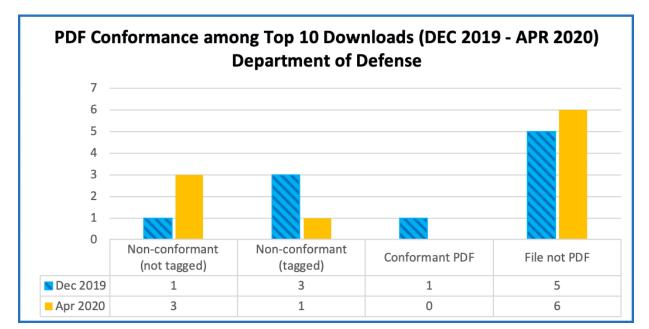
### **Department of Homeland Security**



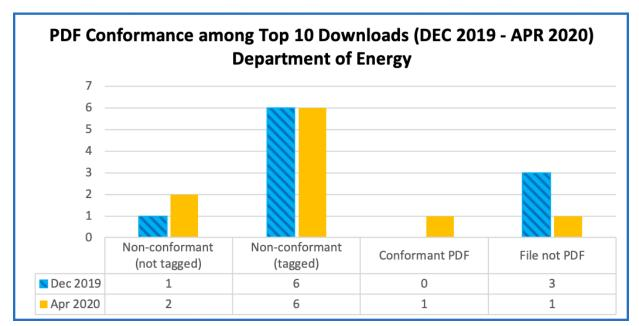
#### **Department of Commerce**



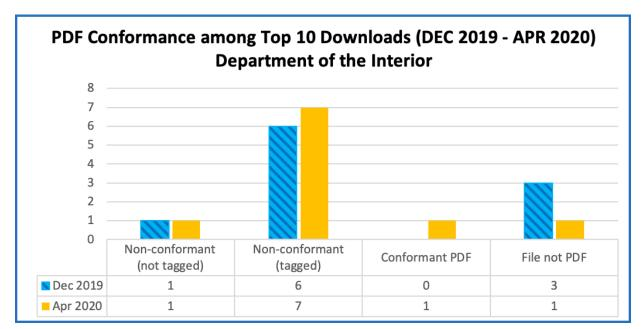
#### **Department of Defense**



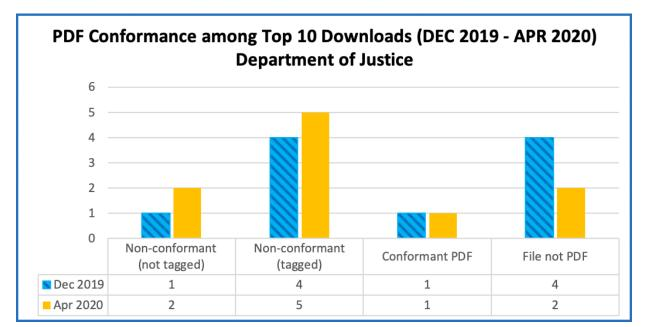
### Department of Energy



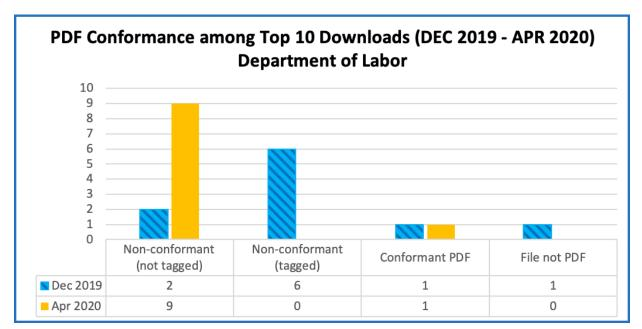
### Department of the Interior



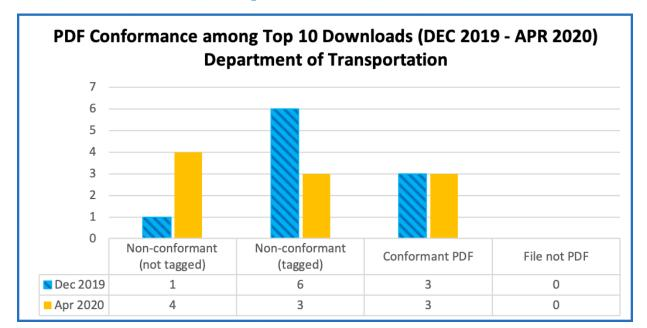
### **Department of Justice**



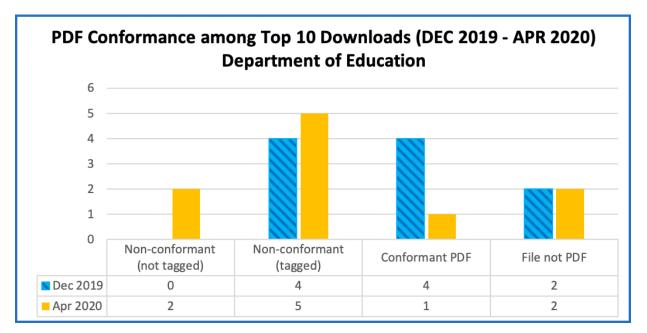
### **Department of Labor**



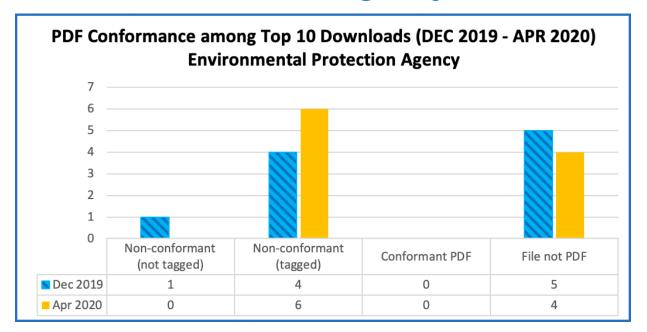
### Department of Transportation



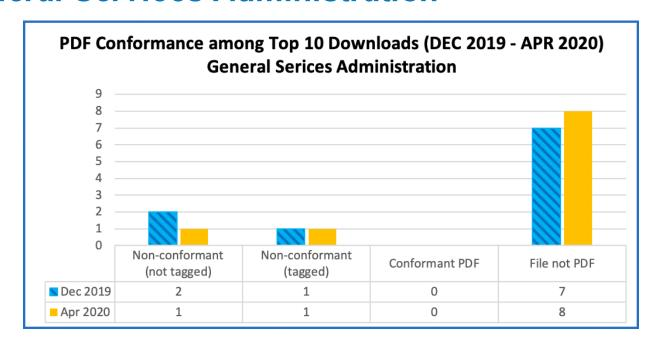
### Department of Education



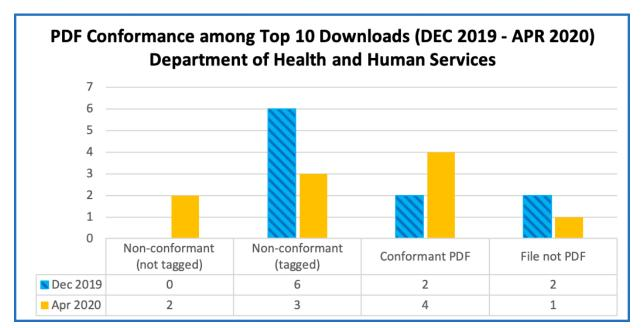
### **Environmental Protection Agency**



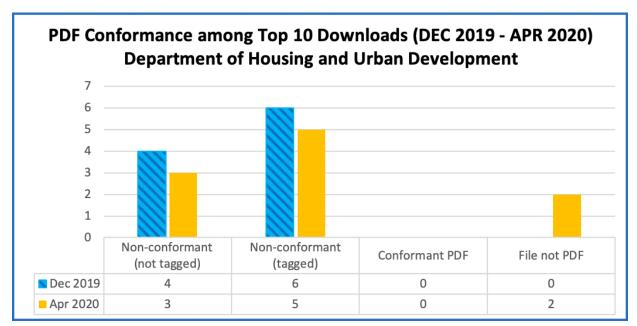
#### General Services Administration



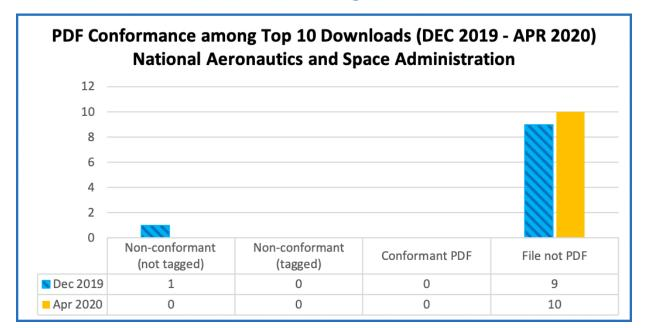
### Department of Health and Human Services



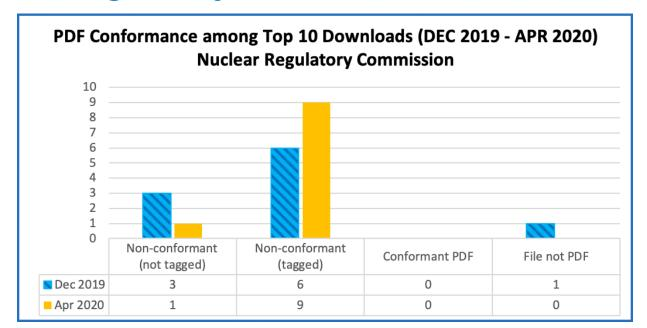
### Department of Housing and Urban Development



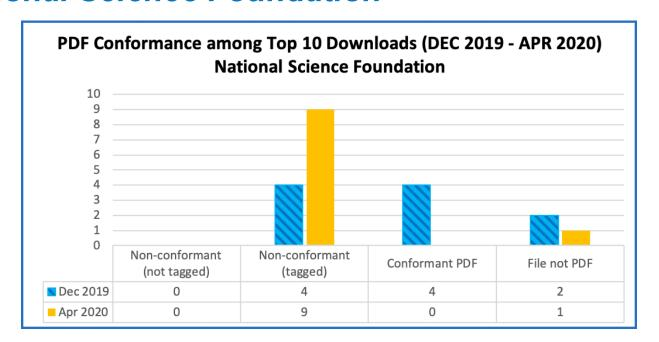
### National Aeronautics and Space Administration



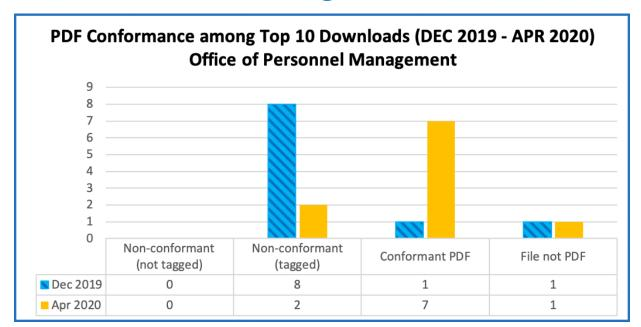
### **Nuclear Regulatory Commission**



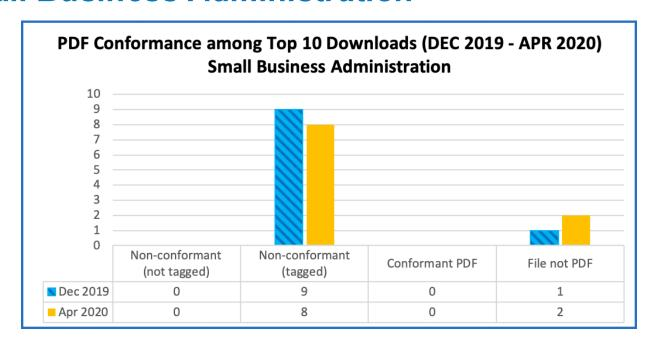
#### **National Science Foundation**



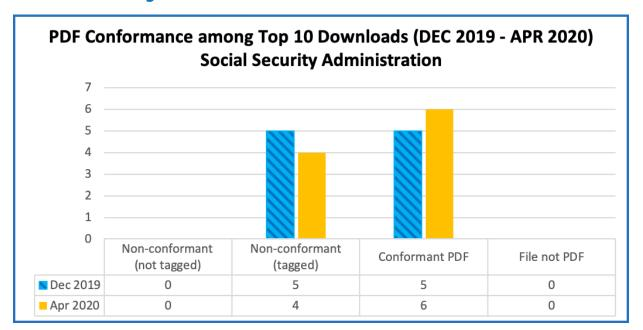
### Office of Personnel Management



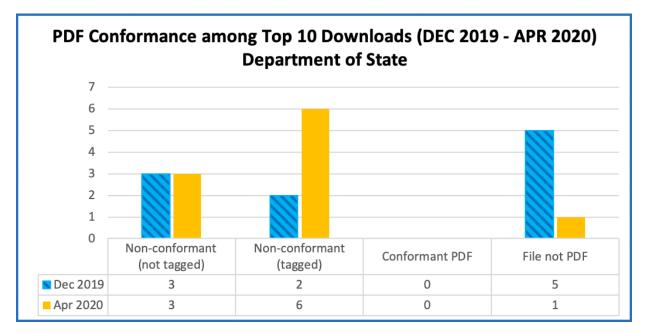
#### Small Business Administration



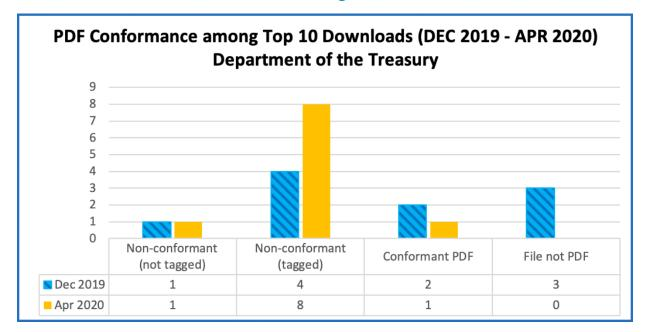
#### Social Security Administration



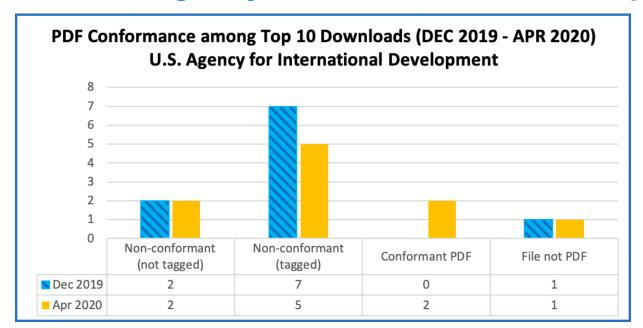
#### **Department of State**



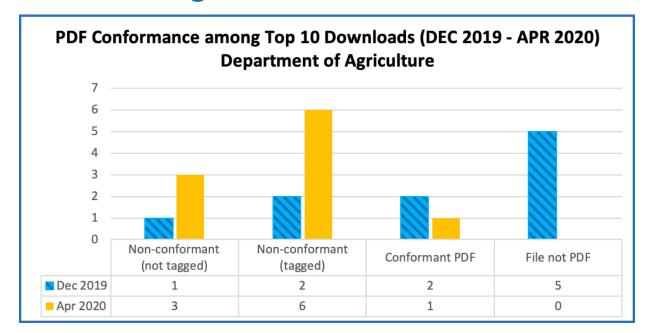
#### Department of the Treasury



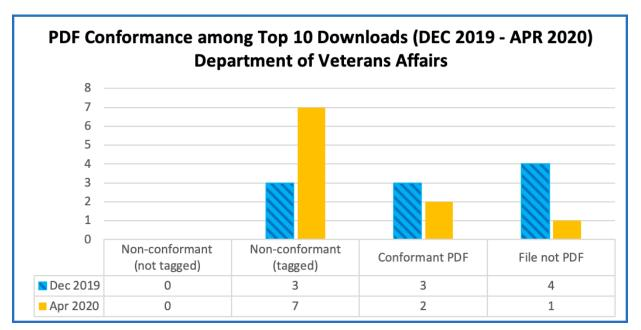
#### United States Agency for International Development



#### **Department of Agriculture**



#### Department of Veterans Affairs



## Appendix A: Conformance of Self-reported Internet and Intranet Webpages Tested over 8 Reporting Cycles for DHS (Aug 2020)

Test Category	Feb 2017	Aug 2017	Feb 2018	Aug 2018	Feb 2019	Aug 2019	Feb 2020	Aug 2020
Internet Tested	734,265	751,074	639,259	0	68,220	103,235	97,322	95,309
Internet Conformant	565,384	548,284	421,911	0	43,661	65,368	64,233	63,705
Internet Non-conformant	168,881	202,790	217,348	0	24,559	37,867	33,089	31,604
Intranet Tested	303,178	352,028	353,610	0	0	0	0	0
Intranet Conformant	33,350	38,723	31,825	0	0	0	0	0
Intranet Non-conformant	269,828	313,305	321,785	0	0	0	0	0
# Total Tested	1,037,443	1,103,102	992,869	0	68,220	103,235	97,322	95,309
# Total C	598,734	587,007	453,736	0	43,661	65,368	64,233	63,705
# Total NC	438,709	516,095	539,133	0	24,559	37,867	33,089	31,604
% Total C	58%	53%	46%	N/A	64%	63%	66%	67%
% Total NC	42%	47%	54%	N/A	36%	37%	34%	33%

## **Appendix B: Conformance of Self-reported Internet and Intranet Webpages Tested over 8 Reporting Cycles for DOC (Aug 2020)**

Test Category	Feb 2017	Aug 2017	Feb 2018	Aug 2018	Feb 2019	Aug 2019	Feb 2020	Aug 2020
Internet Tested	50	50	5,306	100	100	20	20	100
Internet Conformant	50	50	4,510	60	98	17	18	95
Internet Non-conformant	0	0	796	40	2	3	2	5
Intranet Tested	30	30	376	100	25	50	40	100
Intranet Conformant	30	30	335	85	25	38	34	92
Intranet Non-conformant	0	0	41	15	0	12	6	8
# Total Tested	80	80	5,682	200	125	70	60	200
# Total C	80	80	4,845	145	123	55	52	187
# Total NC	0	0	837	55	2	15	8	13
% Total C	100%	100%	85%	73%	98%	79%	87%	94%
% Total NC	0%	0%	15%	28%	2%	21%	13%	7%

# **Appendix C: Conformance of Self-reported Internet and Intranet Webpages Tested over 8 Reporting Cycles for DOD (Aug 2020)**

Test Category	Feb 2017	Aug 2017	Feb 2018	Aug 2018	Feb 2019	Aug 2019	Feb 2020	Aug 2020
Internet Tested	1,184	1,093	1,315	6,109	5,734	14,409	28,544	49,661
Internet Conformant	1,148	973	592	4,398	2,466	5,620	7,992	31,286
Internet Non-conformant	36	120	723	1,711	3,268	8,789	20,552	18,375
Intranet Tested	569	378	368	459	967	1,274	836	6,372
Intranet Conformant	467	310	302	386	484	790	59	5,480
Intranet Non-conformant	102	68	66	73	483	484	777	892
# Total Tested	1,753	1,471	1,683	6,568	6,701	15,683	29,380	56,033
# Total C	1,615	1,283	894	4,784	2,950	6,410	8,051	36,766
# Total NC	138	188	789	1,784	3,751	9,273	21,329	19,267
% Total C	92%	87%	53%	73%	44%	41%	27%	66%
% Total NC	8%	13%	47%	27%	56%	59%	73%	34%

## **Appendix D: Conformance of Self-reported Internet and Intranet Webpages Tested over 8 Reporting Cycles for DOE (Aug 2020)**

Test Category	Feb 2017	Aug 2017	Feb 2018	Aug 2018	Feb 2019	Aug 2019	Feb 2020	Aug 2020
Internet Tested	12,736	22,783	3,008,057	3,067,487	3,067,487	58,321	59,594	98,322
Internet Conformant	10,571	22,100	2,767,412	3,036,812	3,036,812	42,574	45,291	73,742
Internet Non-conformant	2,165	683	240,645	30,675	30,675	15,747	14,303	24,581
Intranet Tested	1,816	4,544	2,279	5,088	5,088	11,965	6,370	9,843
Intranet Conformant	1,762	4,408	2,097	4,732	4,732	11,247	5,351	7,185
Intranet Non-conformant	54	136	182	356	356	718	1,019	2,658
# Total Tested	14,552	27,327	3,010,336	3,072,575	3,072,575	70,286	65,964	108,165
# Total C	12,332	26,508	2,769,509	3,041,544	3,041,544	53,821	50,642	80,927
# Total NC	2,220	819	240,827	31,031	31,031	16,465	15,322	27,238
% Total C	85%	97%	92%	99%	99%	77%	77%	75%
% Total NC	15%	3%	8%	1%	1%	23%	23%	25%

# **Appendix E: Conformance of Self-reported Internet and Intranet Webpages Tested over 8 Reporting Cycles for DOI (Aug 2020)**

Test Category	Feb 2017	Aug 2017	Feb 2018	Aug 2018	Feb 2019	Aug 2019	Feb 2020	Aug 2020
Internet Tested	24,147	49,011	56,631	50,498	163,043	445,221	547,048	501,443
Internet Conformant	21,974	44,600	41,907	34,339	140,217	391,794	514,225	471,356
Internet Non-conformant	2,173	4,411	14,724	16,159	22,826	53,427	32,823	30,087
Intranet Tested	2,784	957	1,193	793	4,744	4,861	4,873	4,882
Intranet Conformant	2,617	833	954	563	3,985	4,132	4,240	4,296
Intranet Non-conformant	167	124	239	230	759	729	633	586
# Total Tested	26,931	49,968	57,824	51,291	167,787	450,082	551,921	506,325
# Total C	24,591	45,433	42,861	34,902	144,202	395,926	518,465	475,653
# Total NC	2,340	4,535	14,963	16,389	23,585	54,156	33,456	30,672
% Total C	91%	91%	74%	68%	86%	88%	94%	94%
% Total NC	9%	9%	26%	32%	14%	12%	6%	6%

# **Appendix F: Conformance of Self-reported Internet and Intranet Webpages Tested over 8 Reporting Cycles for DOJ (Aug 2020)**

Test Category	Feb 2017	Aug 2017	Feb 2018	Aug 2018	Feb 2019	Aug 2019	Feb 2020	Aug 2020
Internet Tested	142	79	85	170	179	157	142	141
Internet Conformant	133	79	78	160	176	154	141	141
Internet Non-conformant	9	0	7	10	3	3	1	0
Intranet Tested	87	49	48	141	159	155	144	172
Intranet Conformant	53	43	41	49	59	57	48	43
Intranet Non-conformant	34	6	7	92	100	98	96	129
# Total Tested	229	128	133	311	338	312	286	313
# Total C	187	122	119	209	235	211	189	184
# Total NC	42	6	14	102	103	101	97	129
% Total C	81%	95%	89%	67%	70%	68%	66%	59%
% Total NC	19%	5%	11%	33%	30%	32%	34%	41%

### **Appendix G: Conformance of Self-reported Internet and Intranet Webpages Tested over 8 Reporting Cycles for DOL (Aug 2020)**

Test Category	Feb 2017	Aug 2017	Feb 2018	Aug 2018	Feb 2019	Aug 2019	Feb 2020	Aug 2020
Internet Tested	23,046	30,000	30,250	20,769	23,500	0	94,290	22,744
Internet Conformant	14,058	16,800	8,773	10,177	11,280	0	44,316	10,917
Internet Non-conformant	8,988	13,200	21,478	10,592	12,220	0	49,974	11,827
Intranet Tested	2,000	2,000	2,000	2,000	2,000	0	11,733	2,000
Intranet Conformant	500	1,140	360	1,820	380	0	3,168	460
Intranet Non-conformant	1,500	860	1,640	180	1,620	0	8,565	1,540
# Total Tested	25,046	32,000	32,250	22,769	25,500	0	106,023	24,744
# Total C	14,558	17,940	9,133	11,997	11,660	0	47,484	11,377
# Total NC	10,488	14,060	23,118	10,772	13,840	0	58,539	13,367
% Total C	58%	56%	28%	53%	46%	N/A	45%	46%
% Total NC	42%	44%	72%	47%	54%	N/A	55%	54%

## **Appendix H: Conformance of Self-reported Internet and Intranet Webpages Tested over 8 Reporting Cycles for DOT (Aug 2020)**

Test Category	Feb 2017	Aug 2017	Feb 2018	Aug 2018	Feb 2019	Aug 2019	Feb 2020	Aug 2020
Internet Tested	0	0	1,424,256	225,346	322,545	275,000	362,600	452,750
Internet Conformant	0	0	1,053,949	162,249	238,683	203,500	271,950	362,200
Internet Non-conformant	0	0	370,307	63,097	83,862	71,500	90,650	90,550
Intranet Tested	0	0	423,342	20,784	19,347	21,000	22,000	22,000
Intranet Conformant	0	0	283,639	11,016	11,221	11,340	12,760	14,740
Intranet Non-conformant	0	0	139,703	9,768	8,126	9,660	9,240	7,260
# Total Tested	0	0	1,847,598	246,130	341,892	296,000	384,600	474,750
# Total C	0	0	1,337,589	173,265	249,904	214,840	284,710	376,940
# Total NC	0	0	510,009	72,865	91,988	81,160	99,890	97,810
% Total C	N/A	N/A	72%	70%	73%	73%	74%	79%
% Total NC	N/A	N/A	28%	30%	27%	27%	26%	21%

## **Appendix I: Conformance of Self-reported Internet and Intranet Webpages Tested over 8 Reporting Cycles for ED (Aug 2020)**

Test Category	Feb 2017	Aug 2017	Feb 2018	Aug 2018	Feb 2019	Aug 2019	Feb 2020	Aug 2020
Internet Tested	12	23	56	58	61	61	14	9
Internet Conformant	12	21	39	50	32	59	10	9
Internet Non-conformant	0	2	17	8	29	2	4	0
Intranet Tested	0	1	6	1	9	7	13	30
Intranet Conformant	0	1	4	1	5	6	13	29
Intranet Non-conformant	0	0	2	0	4	1	0	1
# Total Tested	12	24	62	59	70	68	27	39
# Total C	12	22	43	51	37	65	23	38
# Total NC	0	2	19	8	33	3	4	1
% Total C	100%	92%	70%	86%	53%	96%	85%	98%
% Total NC	0%	8%	30%	14%	47%	4%	15%	2%

### **Appendix J: Conformance of Self-reported Internet and Intranet Webpages Tested over 8 Reporting Cycles for EPA (Aug 2020)**

Test Category	Feb 2017	Aug 2017	Feb 2018	Aug 2018	Feb 2019	Aug 2019	Feb 2020	Aug 2020
Internet Tested	0	0	0	0	0	0	0	0
Internet Conformant	0	0	0	0	0	0	0	0
Internet Non-conformant	0	0	0	0	0	0	0	0
Intranet Tested	0	0	0	0	0	0	0	0
Intranet Conformant	0	0	0	0	0	0	0	0
Intranet Non-conformant	0	0	0	0	0	0	0	0
# Total Tested	0	0	0	0	0	0	0	0
# Total C	0	0	0	0	0	0	0	0
# Total NC	0	0	0	0	0	0	0	0
% Total C	N/A							
% Total NC	N/A							

## Appendix K: Conformance of Self-reported Internet and Intranet Webpages Tested over 8 Reporting Cycles for GSA (Aug 2020)

Test Category	Feb 2017	Aug 2017	Feb 2018	Aug 2018	Feb 2019	Aug 2019	Feb 2020	Aug 2020
Internet Tested	66	171	427	861	5,348	8,937	6,970	20,275
Internet Conformant	25	55	201	672	4,278	7,328	6,761	19,748
Internet Non-conformant	41	116	226	189	1,070	1,609	209	527
Intranet Tested	421	1,018	1,240	1,298	944	1,260	502	9,558
Intranet Conformant	55	377	856	636	0	1,210	447	8,342
Intranet Non-conformant	366	641	384	662	944	50	55	1,216
# Total Tested	487	1,189	1,667	2,159	6,292	10,197	7,472	29,833
# Total C	80	432	1,056	1,308	4,278	8,538	7,208	28,090
# Total NC	407	757	611	851	2,014	1,659	264	1,743
% Total C	16%	36%	63%	61%	68%	84%	96%	94%
% Total NC	84%	64%	37%	39%	32%	16%	4%	6%

# **Appendix L: Conformance of Self-reported Internet and Intranet Webpages Tested over 8 Reporting Cycles for HHS (Aug 2020)**

Test Category	Feb 2017	Aug 2017	Feb 2018	Aug 2018	Feb 2019	Aug 2019	Feb 2020	Aug 2020
Internet Tested	0	2,700,000	0	0	0	0	0	0
Internet Conformant	0	2,538,000	0	0	0	0	0	0
Internet Non-conformant	0	162,000	0	0	0	0	0	0
Intranet Tested	0	0	0	0	0	0	0	0
Intranet Conformant	0	0	0	0	0	0	0	0
Intranet Non-conformant	0	0	0	0	0	0	0	0
# Total Tested	0	2,700,000	0	0	0	0	0	0
# Total C	0	2,538,000	0	0	0	0	0	0
# Total NC	0	162,000	0	0	0	0	0	0
% Total C	N/A	94%	N/A	N/A	N/A	N/A	N/A	N/A
% Total NC	N/A	6%	N/A	N/A	N/A	N/A	N/A	N/A

### **Appendix M: Conformance of Self-reported Internet and Intranet Webpages Tested over 8 Reporting Cycles for HUD (Aug 2020)**

Test Category	Feb 2017	Aug 2017	Feb 2018	Aug 2018	Feb 2019	Aug 2019	Feb 2020	Aug 2020
Internet Tested	0	0	100	100	100	100	100	100
Internet Conformant	0	0	96	97	96	96	96	97
Internet Non-conformant	0	0	4	3	4	4	4	3
Intranet Tested	0	0	65	65	65	65	65	65
Intranet Conformant	0	0	58	59	0	59	59	59
Intranet Non-conformant	0	0	7	7	65	6	6	7
# Total Tested	0	0	165	165	165	165	165	165
# Total C	0	0	154	156	96	155	155	156
# Total NC	0	0	11	10	69	10	10	10
% Total C	N/A	N/A	93%	94%	58%	94%	94%	94%
% Total NC	N/A	N/A	7%	6%	42%	6%	6%	6%

## **Appendix N: Conformance of Self-reported Internet and Intranet Webpages Tested over 8 Reporting Cycles for NASA (Aug 2020)**

Test Category	Feb 2017	Aug 2017	Feb 2018	Aug 2018	Feb 2019	Aug 2019	Feb 2020	Aug 2020
Internet Tested	0	1,940	1,258	1,242	1,006	946	903	851
Internet Conformant	0	1,765	767	758	326	428	424	472
Internet Non-conformant	0	175	491	484	680	518	479	379
Intranet Tested	0	0	2,974	3,021	2,236	2,172	2,045	1,981
Intranet Conformant	0	0	1,457	1,450	2,012	1,156	1,125	1,185
Intranet Non-conformant	0	0	1,517	1,571	224	1,016	920	796
# Total Tested	0	1,940	4,232	4,263	3,242	3,118	2,948	2,832
# Total C	0	1,765	2,225	2,208	2,338	1,584	1,549	1,657
# Total NC	0	175	2,007	2,055	904	1,534	1,399	1,175
% Total C	N/A	91%	53%	52%	72%	51%	53%	59%
% Total NC	N/A	9%	47%	48%	28%	49%	47%	41%

## **Appendix O: Conformance of Self-reported Internet and Intranet Webpages Tested over 8 Reporting Cycles for NRC (Aug 2020)**

Test Category	Feb 2017	Aug 2017	Feb 2018	Aug 2018	Feb 2019	Aug 2019	Feb 2020	Aug 2020
Internet Tested	0	0	0	0	0	0	5	5
Internet Conformant	0	0	0	0	0	0	0	0
Internet Non-conformant	0	0	0	0	0	0	5	5
Intranet Tested	0	0	0	0	0	0	5	10
Intranet Conformant	0	0	0	0	0	0	0	0
Intranet Non-conformant	0	0	0	0	0	0	5	10
# Total Tested	0	0	0	0	0	0	10	15
# Total C	0	0	0	0	0	0	0	0
# Total NC	0	0	0	0	0	0	10	15
% Total C	N/A	N/A	N/A	N/A	N/A	N/A	0%	0%
% Total NC	N/A	N/A	N/A	N/A	N/A	N/A	100%	100%

## **Appendix P: Conformance of Self-reported Internet and Intranet Webpages Tested over 8 Reporting Cycles for NSF (Aug 2020)**

Test Category	Feb 2017	Aug 2017	Feb 2018	Aug 2018	Feb 2019	Aug 2019	Feb 2020	Aug 2020
Internet Tested	0	0	0	0	25	25	25	25
Internet Conformant	0	0	0	0	24	25	23	18
Internet Non-conformant	0	0	0	0	1	0	2	7
Intranet Tested	0	0	0	0	0	0	0	0
Intranet Conformant	0	0	0	0	0	0	0	0
Intranet Non-conformant	0	0	0	0	0	0	0	0
# Total Tested	0	0	0	0	25	25	25	25
# Total C	0	0	0	0	24	25	23	18
# Total NC	0	0	0	0	1	0	2	7
% Total C	N/A	N/A	N/A	N/A	96%	100%	92%	73%
% Total NC	N/A	N/A	N/A	N/A	4%	0%	8%	27%

## **Appendix Q: Conformance of Self-reported Internet and Intranet Webpages Tested over 8 Reporting Cycles for OPM (Aug 2020)**

Test Category	Feb 2017	Aug 2017	Feb 2018	Aug 2018	Feb 2019	Aug 2019	Feb 2020	Aug 2020
Internet Tested	846	1,905	998	998	2,668	2,696	1,564	2,245
Internet Conformant	838	1,905	968	988	2,641	2,642	1,548	2,178
Internet Non-conformant	8	0	30	10	27	54	16	67
Intranet Tested	25	41	804	803	163	148	540	50
Intranet Conformant	25	41	804	803	0	148	540	50
Intranet Non-conformant	0	0	0	0	163	0	0	0
# Total Tested	871	1,946	1,802	1,801	2,831	2,844	2,104	2,295
# Total C	863	1,946	1,772	1,791	2,641	2,790	2,088	2,228
# Total NC	8	0	30	10	190	54	16	67
% Total C	99%	100%	98%	99%	93%	98%	99%	97%
% Total NC	1%	0%	2%	1%	7%	2%	1%	3%

## Appendix R: Conformance of Self-reported Internet and Intranet Webpages Tested over 8 Reporting Cycles for SBA (Aug 2020)

Test Category	Feb 2017	Aug 2017	Feb 2018	Aug 2018	Feb 2019	Aug 2019	Feb 2020	Aug 2020
Internet Tested	0	0	0	0	0	900	2,283	935
Internet Conformant	0	0	0	0	0	540	1,005	281
Internet Non-conformant	0	0	0	0	0	360	1,278	655
Intranet Tested	0	0	0	0	0	0	0	10
Intranet Conformant	0	0	0	0	0	0	0	2
Intranet Non-conformant	0	0	0	0	0	0	0	8
# Total Tested	0	0	0	0	0	900	2,283	945
# Total C	0	0	0	0	0	540	1,005	283
# Total NC	0	0	0	0	0	360	1,278	663
% Total C	N/A	N/A	N/A	N/A	N/A	60%	44%	30%
% Total NC	N/A	N/A	N/A	N/A	N/A	40%	56%	70%

# **Appendix S: Conformance of Self-reported Internet and Intranet Webpages Tested over 8 Reporting Cycles for SSA (Aug 2020)**

Test Category	Feb 2017	Aug 2017	Feb 2018	Aug 2018	Feb 2019	Aug 2019	Feb 2020	Aug 2020
Internet Tested	0	24,727	26,489	26,917	31,905	24,379	24,843	25,009
Internet Conformant	0	24,480	26,224	26,648	29,353	24,135	24,595	24,759
Internet Non-conformant	0	247	265	269	2,552	244	248	250
Intranet Tested	0	15,633	14,558	19,907	83,549	80,972	42,323	49,054
Intranet Conformant	0	14,070	12,957	18,115	82,714	63,968	30,049	43,168
Intranet Non-conformant	0	1,563	1,601	1,792	835	17,004	12,274	5,886
# Total Tested	0	40,360	41,047	46,824	115,454	105,351	67,166	74,063
# Total C	0	38,550	39,181	44,763	112,067	88,103	54,644	67,926
# Total NC	0	1,810	1,866	2,061	3,387	17,248	12,522	6,137
% Total C	N/A	96%	95%	96%	97%	84%	81%	92%
% Total NC	N/A	4%	5%	4%	3%	16%	19%	8%

# **Appendix T: Conformance of Self-reported Internet and Intranet Webpages Tested over 8 Reporting Cycles for State (Aug 2020)**

Test Category	Feb 2017	Aug 2017	Feb 2018	Aug 2018	Feb 2019	Aug 2019	Feb 2020	Aug 2020
Internet Tested	0	0	30	30	0	0	24	12
Internet Conformant	0	0	18	18	0	0	24	12
Internet Non-conformant	0	0	12	12	0	0	0	0
Intranet Tested	0	50	48	68	35	18	0	12
Intranet Conformant	0	30	38	27	0	6	0	12
Intranet Non-conformant	0	20	10	41	35	12	0	0
# Total Tested	0	50	78	98	35	18	24	24
# Total C	0	30	56	45	0	6	24	24
# Total NC	0	20	22	53	35	12	0	0
% Total C	N/A	60%	72%	46%	0%	33%	100%	100%
% Total NC	N/A	40%	28%	54%	100%	67%	0%	0%

# **Appendix U: Conformance of Self-reported Internet and Intranet Webpages Tested over 8 Reporting Cycles for Treasury (Aug 2020)**

Test Category	Feb 2017	Aug 2017	Feb 2018	Aug 2018	Feb 2019	Aug 2019	Feb 2020	Aug 2020
Internet Tested	2,170	22,262	13,060	0	7,245	8,175	11,878	11,826
Internet Conformant	1,996	20,258	11,754	0	6,593	7,505	10,571	11,116
Internet Non-conformant	174	2,004	1,306	0	652	670	1,307	710
Intranet Tested	2,992	3,166	69	0	1,060	1,047	3,058	3,131
Intranet Conformant	2,633	2,533	57	0	848	237	1,774	1,910
Intranet Non-conformant	359	633	12	0	212	810	1,284	1,221
# Total Tested	5,162	25,428	13,129	0	8,305	9,222	14,936	14,957
# Total C	4,629	22,791	11,811	0	7,441	7,742	12,345	13,026
# Total NC	533	2,637	1,318	0	864	1,480	2,591	1,931
% Total C	90%	90%	90%	N/A	90%	84%	83%	87%
% Total NC	10%	10%	10%	N/A	10%	16%	17%	13%

# **Appendix V: Conformance of Self-reported Internet and Intranet Webpages Tested over 8 Reporting Cycles for USAID (Aug 2020)**

Test Category	Feb 2017	Aug 2017	Feb 2018	Aug 2018	Feb 2019	Aug 2019	Feb 2020	Aug 2020
Internet Tested	49,600	43,339	38,620	36,678	36,678	191	1,229	48
Internet Conformant	38,688	26,437	23,944	2,934	2,934	189	811	23
Internet Non-conformant	10,912	16,902	14,676	33,744	33,744	2	418	25
Intranet Tested	0	0	0	0	0	0	0	0
Intranet Conformant	0	0	0	0	0	0	0	0
Intranet Non-conformant	0	0	0	0	0	0	0	0
# Total Tested	49,600	43,339	38,620	36,678	36,678	191	1,229	48
# Total C	38,688	26,437	23,944	2,934	2,934	189	811	23
# Total NC	10,912	16,902	14,676	33,744	33,744	2	418	25
% Total C	78%	61%	62%	8%	8%	99%	66%	47%
% Total NC	22%	39%	38%	92%	92%	1%	34%	53%

# **Appendix W: Conformance of Self-reported Internet and Intranet Webpages Tested over 8 Reporting Cycles for USDA (Aug 2020)**

Test Category	Feb 2017	Aug 2017	Feb 2018	Aug 2018	Feb 2019	Aug 2019	Feb 2020	Aug 2020
Internet Tested	10,700	0	0	20	249,078	249,378	269,578	249,087
Internet Conformant	2,354	0	0	1	174,355	179,552	204,879	186,815
Internet Non-conformant	8,346	0	0	19	74,723	69,826	64,699	62,272
Intranet Tested	591	0	0	8	6,369	6,401	7,605	6,258
Intranet Conformant	41	0	0	0	1,401	3,521	5,019	3,254
Intranet Non-conformant	550	0	0	8	4,968	2,880	2,586	3,004
# Total Tested	11,291	0	0	28	255,447	255,779	277,183	255,345
# Total C	2,395	0	0	1	175,756	183,073	209,898	190,069
# Total NC	8,896	0	0	27	79,691	72,706	67,285	65,276
% Total C	21%	N/A	N/A	5%	69%	72%	76%	74%
% Total NC	79%	N/A	N/A	95%	31%	28%	24%	26%

# **Appendix X: Conformance of Self-reported Internet and Intranet Webpages Tested over 8 Reporting Cycles for VA (Aug 2020)**

Test Category	Feb 2017	Aug 2017	Feb 2018	Aug 2018	Feb 2019	Aug 2019	Feb 2020	Aug 2020
Internet Tested	872,398	0	1,057,469	830,233	383,504	489,976	363,363	178,465
Internet Conformant	514,715	0	602,757	0	153,402	1,960	3,634	0
Internet Non-conformant	357,683	0	454,712	830,233	230,102	488,016	359,729	178,465
Intranet Tested	303,058	0	318,389	0	0	0	156,211	232,280
Intranet Conformant	93,948	0	98,701	0	0	0	0	0
Intranet Non-conformant	209,110	0	219,688	0	0	0	156,211	232,280
# Total Tested	1,175,456	0	1,375,858	830,233	383,504	489,976	519,574	410,745
# Total C	608,663	0	701,458	0	153,402	1,960	3,634	0
# Total NC	566,793	0	674,400	830,233	230,102	488,016	515,940	410,745
% Total C	52%	N/A	51%	0%	40%	0%	1%	0%
% Total NC	48%	N/A	49%	100%	60%	100%	99%	100%