

HeRAMS Country implementations SNAPSHOT JUNE 2024



28





6004

Data contributors





HSDU MONITORING



12 months.

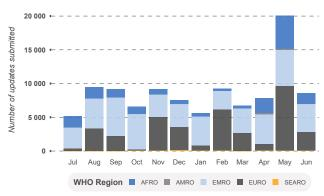
58 104

HSDUs with completed baseline

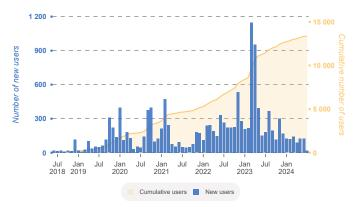


105 159 Updates

Since July 2023, four new projects were initiated in Haiti, Nepal, occupied Palestinian territory (Gaza) and Northeast Syria. Across all active projects, a thorough baseline, including information on the availability of essential health services, has been established for more than 58 000 HSDUs. Furthermore, the continuous monitoring approach has resulted in the submission of **over 100 000 new HSDU updates** over the last



Number of HSDU updates submitted by month and WHO region



Evolution of the HeRAMS platform user community

USER COMMUNITY



2054 New platform users



13 350 Cumulative platform users

In the last 12 months, the HeRAMS platform has seen significant growth, with over 2000 new users joining. This represents a notable 18% increase in the total user community, bringing the cumulative number of registered users to over 13000.

CAPACITY BUILDING

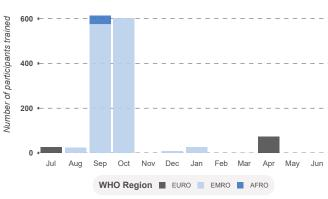


15 Training events



1370 Participants trained

Over the last 12 months, a total of 15 training events were conducted across 9 countries, reaching close to 1400 participants. Through a mix of on-site, online, and hybrid formats, key informants were trained in the HeRAMS methodology, equipping them to contribute and use data effectively.



Number of participants trained by month and WHO region

COUNTRY OVERVIEW

| Country | Status | Master plan | Descriptive reports published | Accessiblity models | HSDUs ¹ | Number of HSDU updates submitted ² | | |
|--|------------|----------------|-------------------------------------|------------------------|--------------------|--|-------|------|
| Afghanistan | \bigcirc | (4) | <u>report</u> | \bigcirc | 4774 | 8345 | | |
| Bangladesh (Cox's Bazar) | \bigcirc | | <u>report</u> | | 168 | 261 | | |
| Burkina Faso | | (4) | (0) | | 3199 | 620 | | |
| Cameroon | (4) | \bigcirc | | | 0 | 0 | | |
| Central African Republic | \bigcirc | \bigcirc | <u>report</u> | (4) | 1168 | 5364 | | |
| Chad | 0 | | | | 1827 | 0 | | |
| Comoros | 0 | | | | 92 | 0 | | |
| Democratic Republic of the Congo (Ituri) | \bigcirc | | <u>report</u> | | 1080 | 141 | | |
| Ethiopia (Northern) | \bigcirc | | <u>Afar</u> Tigray | | 1373 | 480 | | |
| Georgia | 0 | | <u>report</u> | | 58 | 58 | | |
| Haiti | \bigcirc | | (4) | | 359 | 432 | | |
| Iraq | | (3) | <u>report</u> | (4) | 5379 | 3717 | - | |
| Libya | \bigcirc | | | | 193 | 187 | | |
| Madagascar | (0) | (\$) | | | 0 | 0 | | |
| Mali | \bigcirc | (4) | <u>report</u> | (4) | 7395 | 9437 | | |
| Mozambique (Cabo Delgado, Nampula, Zambezia) | \bigcirc | \bigcirc | Cabo Delgado Nampula | (4) | 604 | 1278 | | = |
| Nepal | \bigcirc | | | | 83 | 86 | 100 | |
| Niger | | | <u>report</u> | | 3567 | 32 | | |
| Nigeria (North East) | \bigcirc | | | | 3237 | 0 | | |
| occupied Palestinian territory (Gaza) | | | <u>infographic</u> | | 45 | 127 | _ | |
| Pakistan (Balochistan) | • | | report | | 1647 | 0 | | |
| Philippines (NCR, Mindanao) | 0 | | report | | 1270 | 0 | | |
| Somalia | \bigcirc | | | | 418 | 114 | _ | |
| Sudan | \bigcirc | (4) | (| | 1990 | 1984 | | |
| Syria (Northeast) | \bigcirc | | | | 72 | 72 | | |
| Ukraine | \bigcirc | Ø | <u>report</u> | \bigcirc | 12 406 | 37 194 | | |
| Yemen | \bigcirc | (4) | <u>report</u> | (\$) | 5613 | | | |
| Zimbabwe | 0 | | | | 87 | 0 | | |
| active / available (in process) | stand-by | / | AFRO | EMRO | EURO | PAHO | SEARO | WPRO |

 $^{\rm 1}$ Includes all modalities through which services are provided (e.g., health facilities, mobile clinics, community health workers). Only considers HSDUs for which a comprehensive baseline has been established.

Further information:



The HeRAMS project is supported by WHO's Health Emergencies
Programme
For more information, visit the website at www.who.int/initiatives/herams
or access the HeRAMS platform at www.herams.org
If you have any questions or comments, please contact herams@who.int
Date created: 05 July 2024

The designations employed and the presentation of the material in this document do not imply the expression of any opinion whatsoever on the part of WHO concerning the legal status of any country, territory, city or area or of its authorities, or concerning the

It should be noted that while HeRAMS deployments are active, data reporting, including data verification and validation are ongoing. Hence, the results presented here are not final and were produced solely for the purpose of informing operations.





