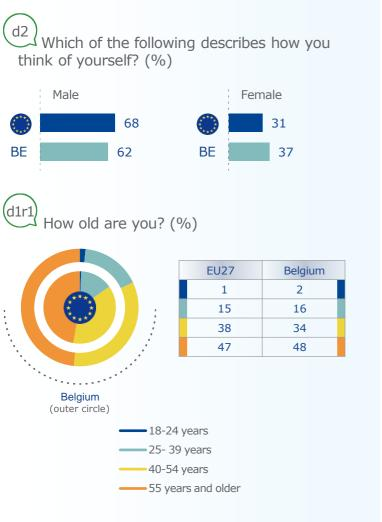


Belgium

## **Regional and Local Barometer**

Interviews: EU27 - 2 907 | BE - 122 (Fieldwork: 25.5-31.7.2023) Methodology

### Profile of surveyed local and regional representatives

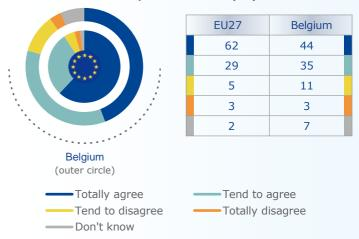


# \*Methodological note

Email invitations were sent to local politicians from all different political levels and affiliations. However, due to variations in available contact details and response rates, as well as limitations in terms of sample size, full representativity cannot be guaranteed.

### Influence of regions and cities

q7 In general, do you agree or disagree that regions and cities should have more influence in EU policy-making and in the debate on the future of the European Union? (%)



q8

In your view, in which of the following areas should regions and cities have a greater say in EU policy-making? (Multiple answers allowed, %)

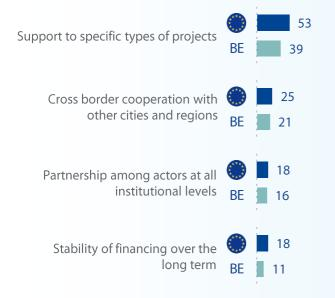
52 A stronger economy, social justice and jobs BE 41 51 Climate crisis and the environment BE 58 51 Education, culture, youth and sport BE 37



### **Regional and Local Barometer**

# EU funding for regions and cities

q5 Does the Cohesion Policy funding bring added value to your city or region, compared to other funding streams (national or regional)? If yes, in what form? (Multiple answers allowed, %)



### Russia's war of aggression against Ukraine: EU, regional and local responses

(1) What were the most important actions your local or regional authority has taken to respond to the emergency created by the war against Ukraine? (Multiple answers allowed, %)

