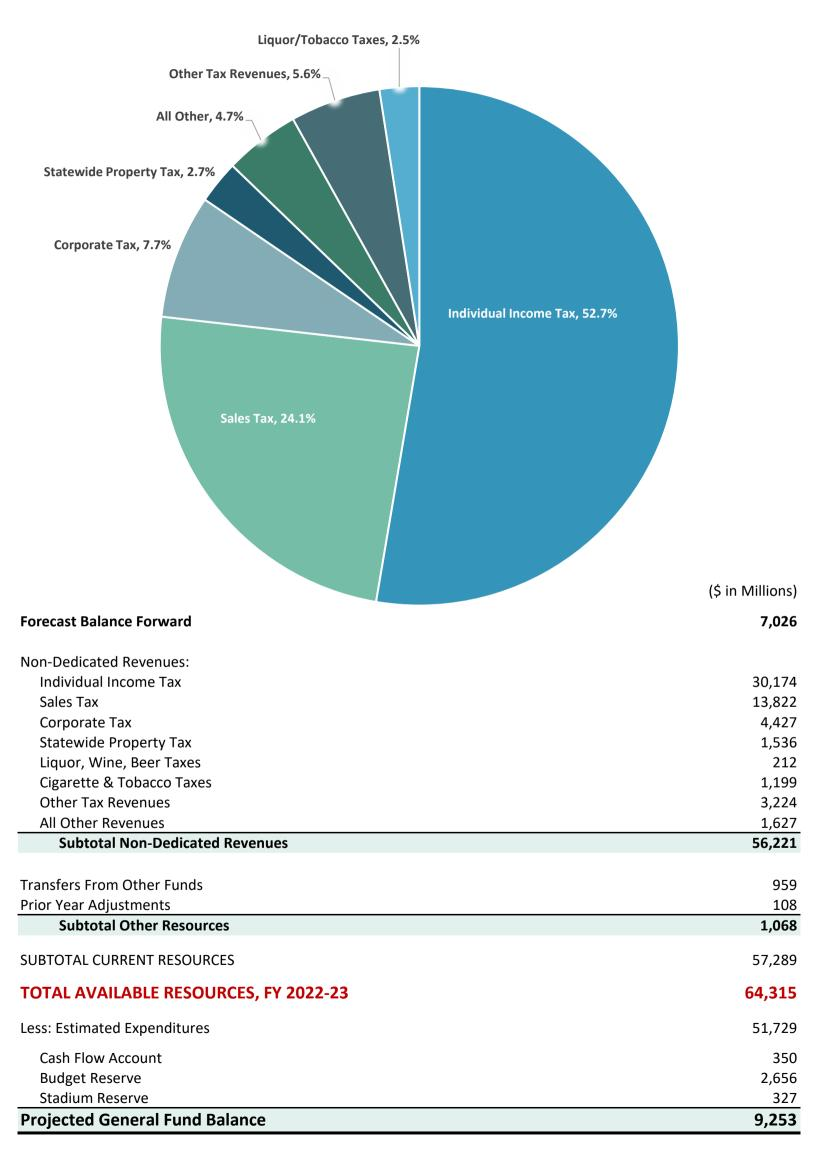


2022-23 Biennium

Where the General Fund Dollars Come From?

February 2022 Forecast

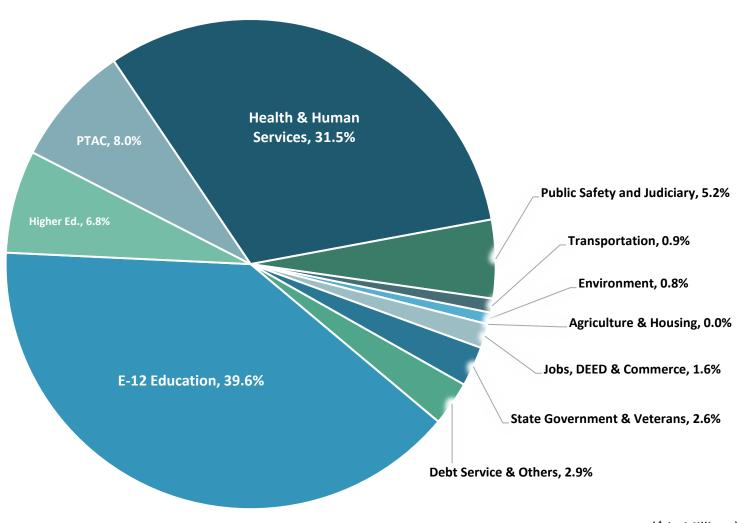




2022-23 Biennium

Where the General Fund Dollars Go?

February 2022 Forecast



(\$ in Millions)

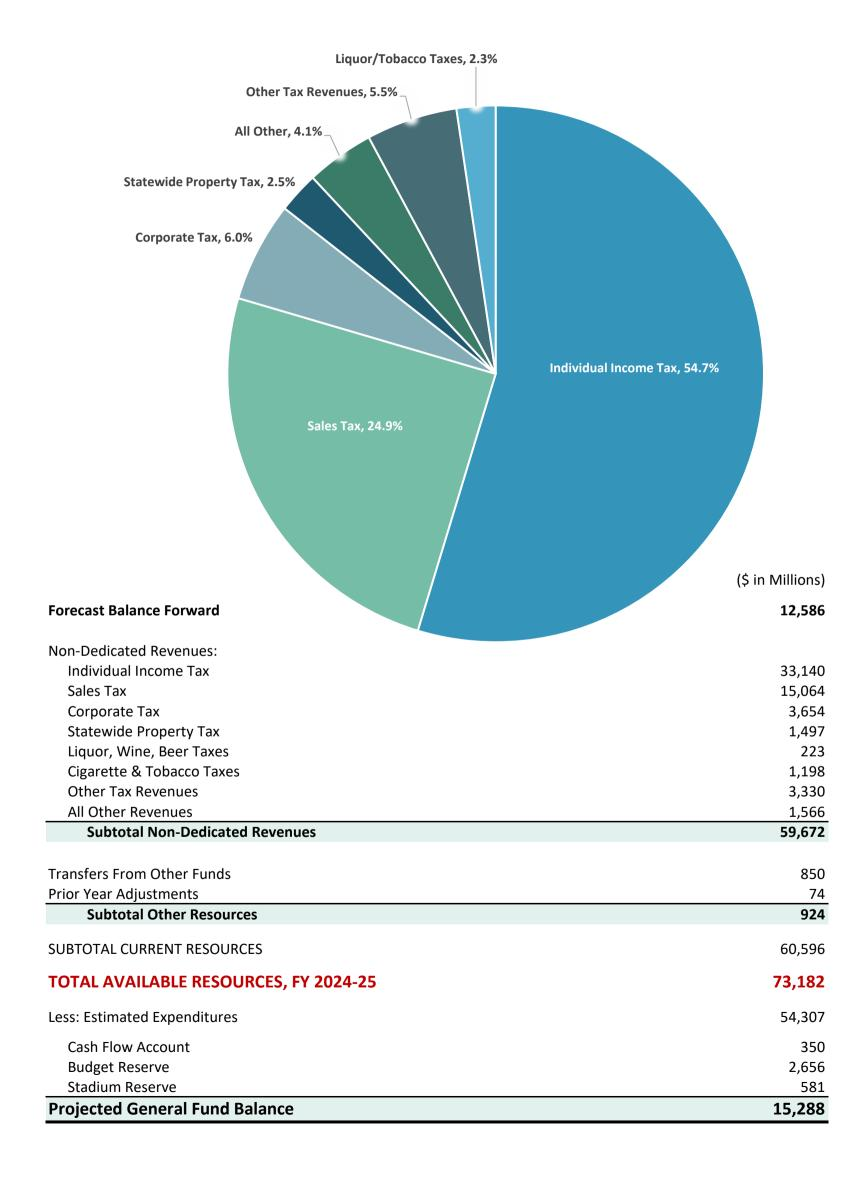
TOTAL ESTIMATED EXPENDITURES, FY 2022-23	64,315
Omnibus Bills:	
E-12 Education	20,503
Higher Education	3,512
Property Tax Aids & Credits	4,154
Health & Human Services	16,302
Public Safety & Judiciary	2,681
Transportation	477
Environment	398
Economic Development, Energy, Ag and Housing	826
State Government & Veterans	1,361
Debt Service	1,197
Capital Projects & Other	319
Subtotal-Omnibus Bills	51,729
TOTAL ESTIMATED EXPENDITURES, FY 2022-23	51,729
Cash Flow Account	350
Budget Reserve	2,656
Stadium Reserve	327
Projected General Fund Balance	9,253



2024-25 Biennium

Where the General Fund Dollars Come From?

February 2022 Forecast

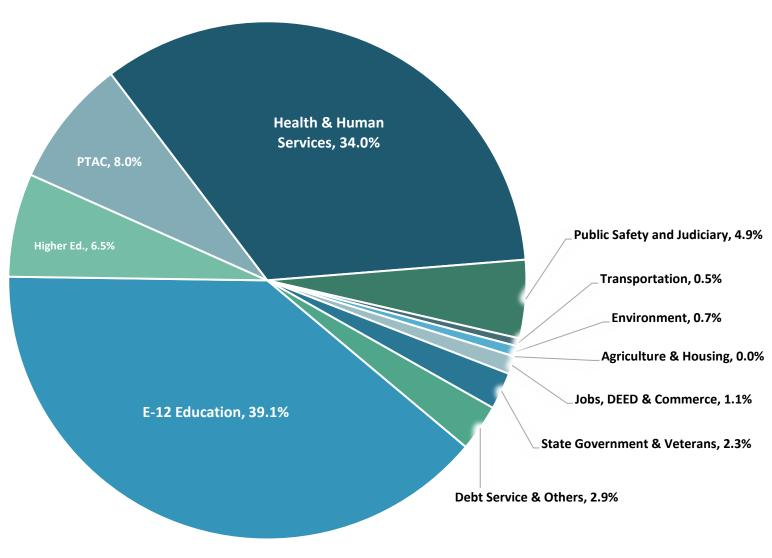




2024-25 Biennium

Where the General Fund Dollars Go?

February 2022 Forecast



(\$ in Millions)

TOTAL ESTIMATED EXPENDITURES, FY 2024-25	73,182
Omnibus Bills:	
E-12 Education	21,242
Higher Education	3,506
Property Tax Aids & Credits	4,343
Health & Human Services	18,488
Public Safety & Judiciary	2,649
Transportation	271
Environment	358
Economic Development, Energy, Ag and Housing	605
State Government & Veterans	1,257
Debt Service	1,257
Capital Projects & Other	330
Subtotal-Omnibus Bills	54,307
TOTAL ESTIMATED EXPENDITURES, FY 2024-25	54,307
Cash Flow Account	350
Budget Reserve	2,656
Stadium Reserve	581
Projected General Fund Balance	15,288