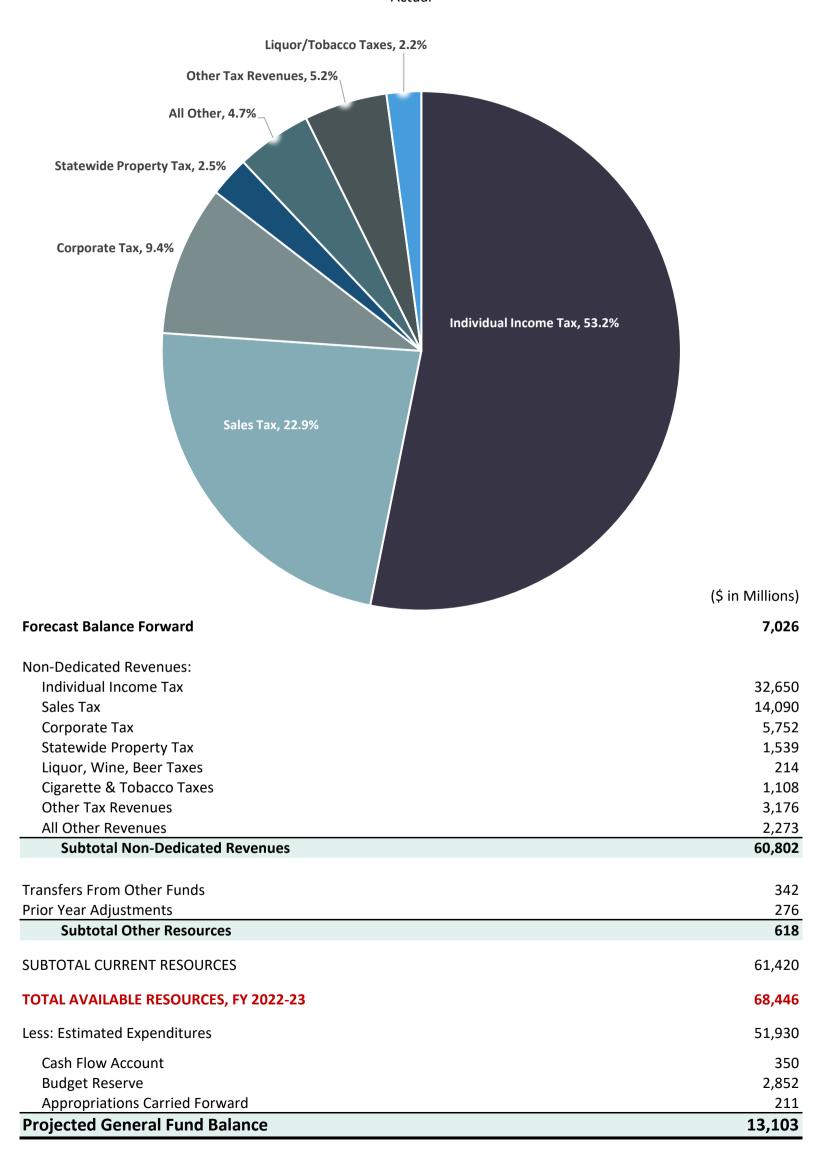


#### 2022-23 Biennium

## Where the General Fund Dollars Come From?

Actua

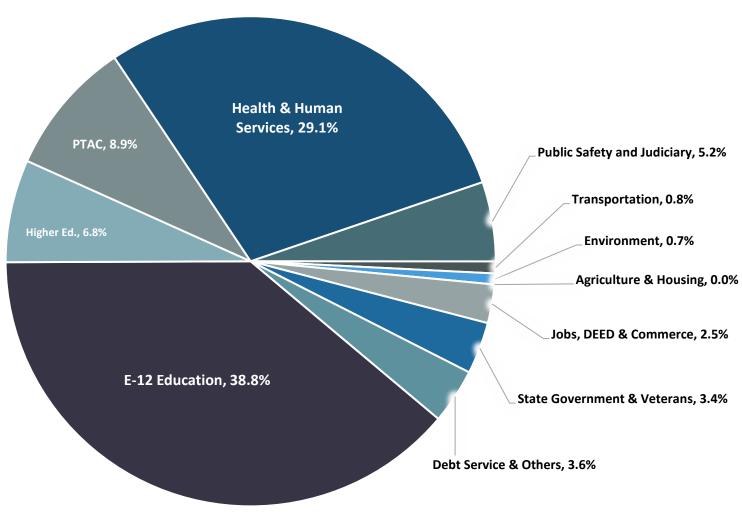




### 2022-23 Biennium

# Where the General Fund Dollars Go?

Actual



(\$ in Millions)

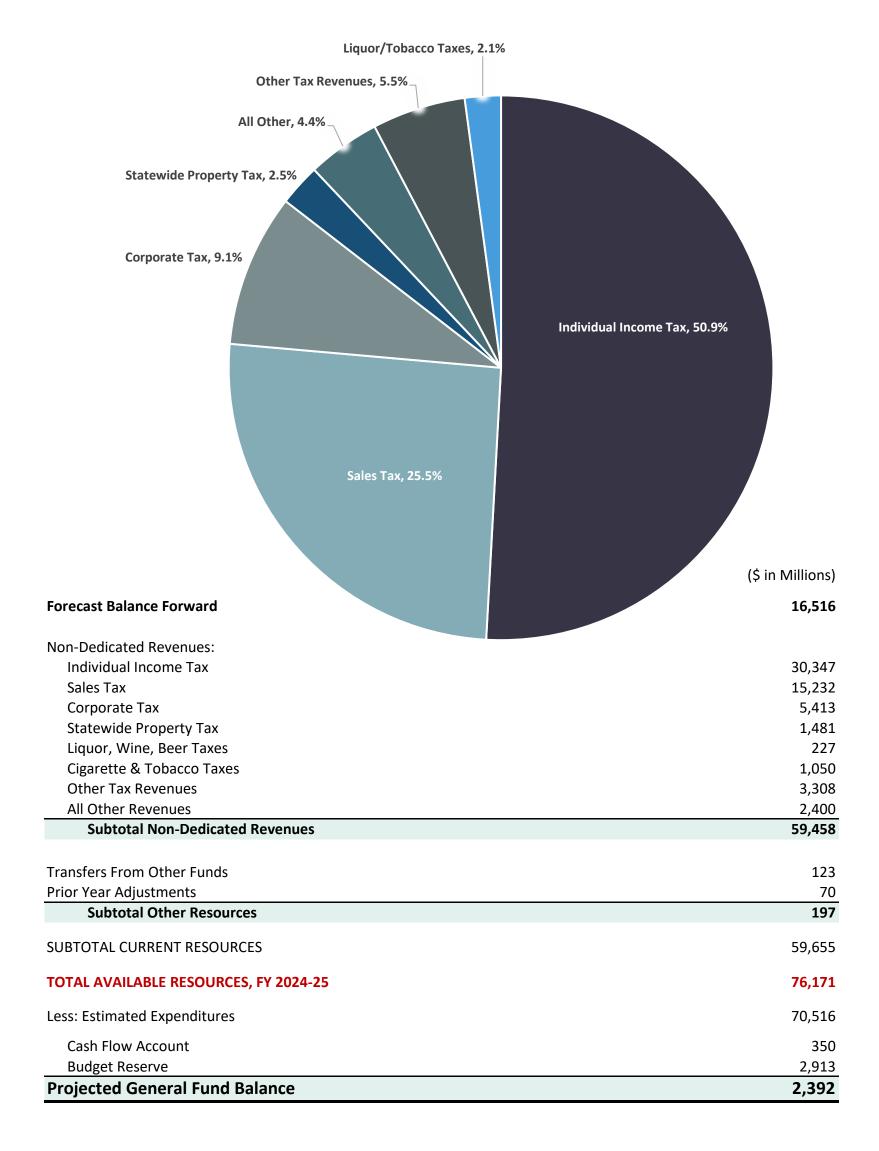
TOTAL AVAILABLE RESOURCES, FY 2022-23	68,446
Omnibus Bills:	
E-12 Education	20,164
Higher Education	3,518
Property Tax Aids & Credits	4,622
Health & Human Services	15,137
Public Safety & Judiciary	2,723
Transportation	407
Environment & Energy	374
Jobs, Commerce, Ag and Housing	1,323
State Government & Veterans	1,777
Debt Service	1,140
Capital Projects & Other	743
Subtotal-Omnibus Bills	51,930
TOTAL ESTIMATED EXPENDITURES, FY 2022-23	51,930
Cash Flow Account	350
Budget Reserve	2,852
Appropriations Carried Forward	211
Projected General Fund Balance	13,103



#### 2024-25 Biennium

## Where the General Fund Dollars Come From?

November 2023 Forecast

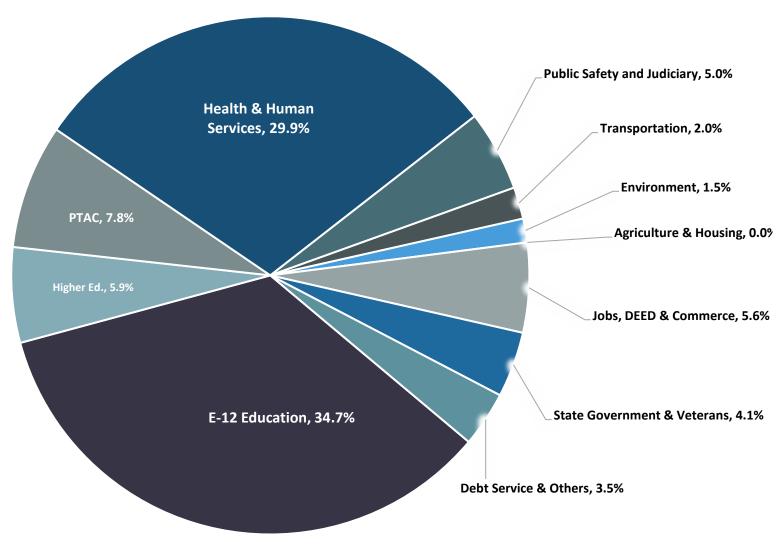




### 2024-25 Biennium

# Where the General Fund Dollars Go?

November 2023 Forecast



(\$ in Millions)

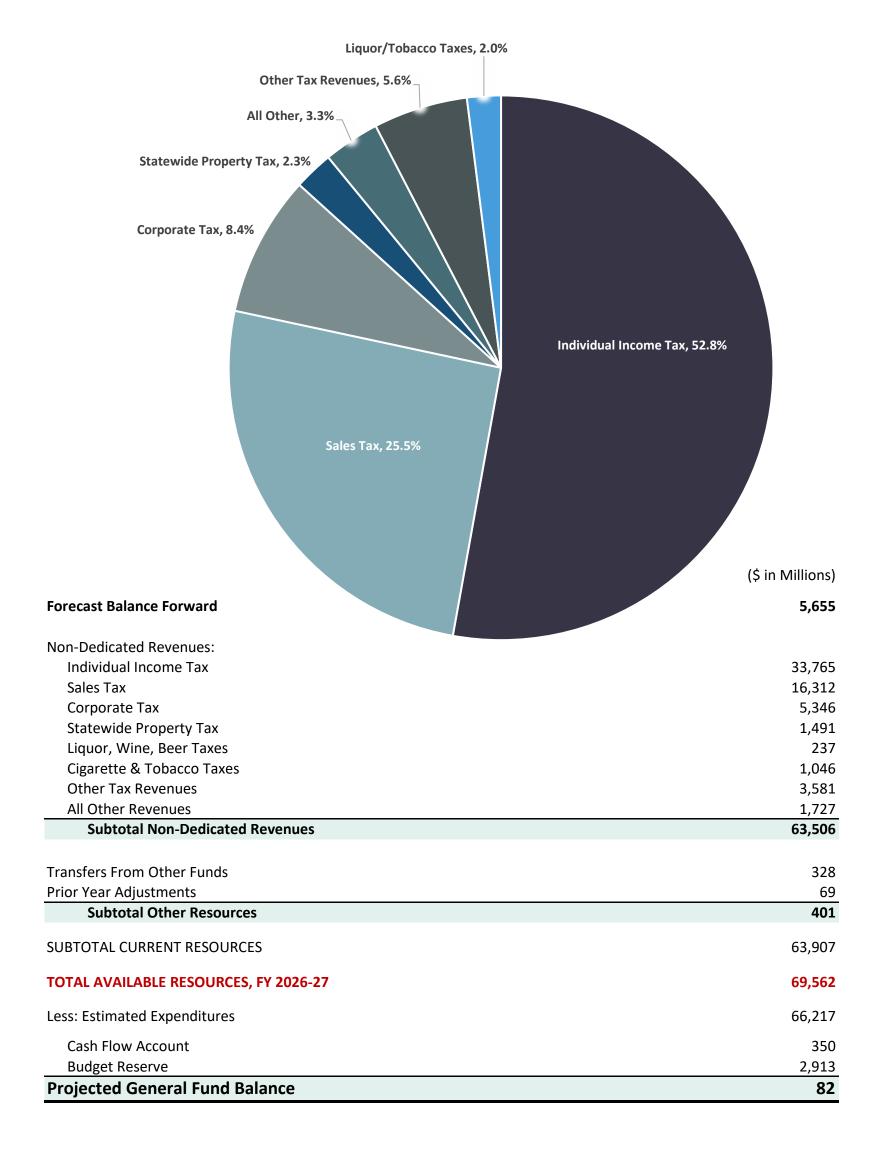
TOTAL AVAILABLE RESOURCES, FY 2024-25	76,171
Omnibus Bills:	
E-12 Education	24,464
Higher Education	4,194
Property Tax Aids & Credits	5,478
Health & Human Services	21,118
Public Safety & Judiciary	3,550
Transportation	1,395
Environment & Energy	1,048
Jobs, Commerce, Ag and Housing	3,944
State Government & Veterans	2,887
Debt Service	1,141
Capital Projects & Other	1,296
Subtotal-Omnibus Bills	70,516
TOTAL ESTIMATED EXPENDITURES, FY 2024-25	70,516
Cash Flow Account	350
Budget Reserve	2,913
Projected General Fund Balance	2,392



#### 2026-27 Biennium

## Where the General Fund Dollars Come From?

November 2023 Forecast

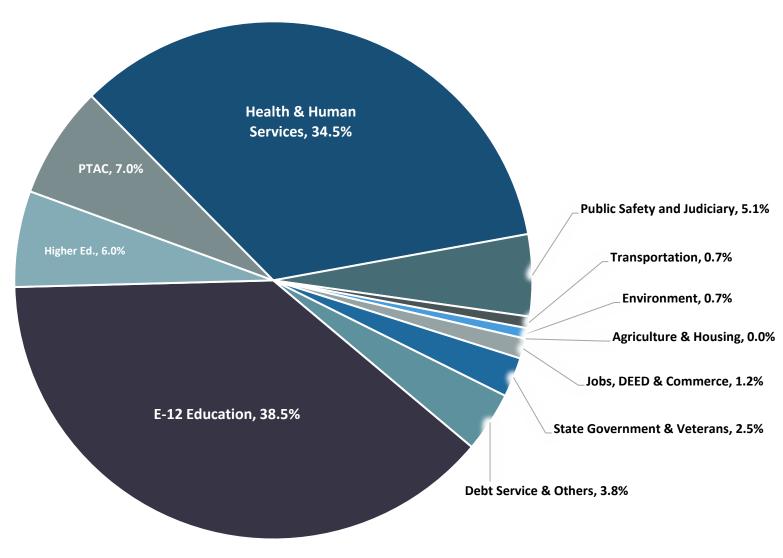




### 2026-27 Biennium

# Where the General Fund Dollars Go?

November 2023 Forecast



(\$ in Millions)

TOTAL AVAILABLE RESOURCES, FY 2026-27	69,562
Omnibus Bills:	
E-12 Education	25,479
Higher Education	3,970
Property Tax Aids & Credits	4,650
Health & Human Services	22,861
Public Safety & Judiciary	3,382
Transportation	482
Environment & Energy	435
Jobs, Commerce, Ag and Housing	828
State Government & Veterans	1,641
Debt Service	1,340
Capital Projects & Other	1,149
Subtotal-Omnibus Bills	66,217
TOTAL ESTIMATED EXPENDITURES, FY 2026-27	66,217
Cash Flow Account	350
Budget Reserve	2,913
Projected General Fund Balance	82