GLOBAL VIOLENT DEATHS IN 202



Global Violent Deaths: Rates per 100,000 population, 2004–20

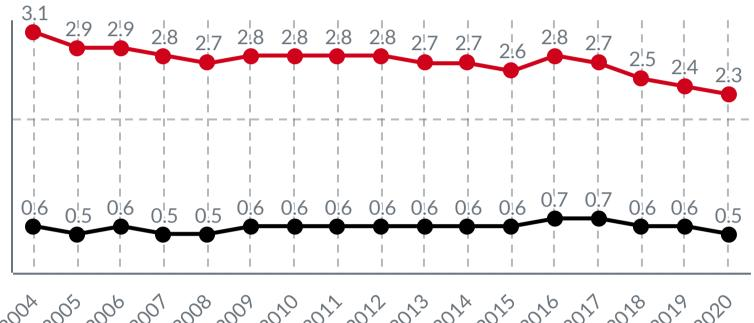


6.8 violent deaths per 100,000 in 2020 is the lowest violent death rate registered since 2004

PEOPLE DIED **VIOLENTLY IN 2020**

Global Violent Deaths in 2020: Women






2.3 female violent deaths per 100,000 in 2020 is the lowest violent death rate for women registered since 2004


- Global female violent death rate (per 100,000 women)
- Global rate of women killed by firearm (per 100,000 women)

Global Violent Deaths in 2020: Firearms



40% (211,000) of violent deaths in 2020 were committed by firearm**

**Not including suicides



Of these, **90% (190,000)** of victims were men; 10% (20,800) were women

Regions** with the highest proportion of firearms-related deaths

(Percentage of violent deaths inflicted by firearms)



(78%)

South **America (71%)**

South-East Asia

(60%)

The Caribbean (55%)

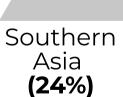
Southern

Europe (51%)

Western Asia (34%)

Eastern Africa (31%)

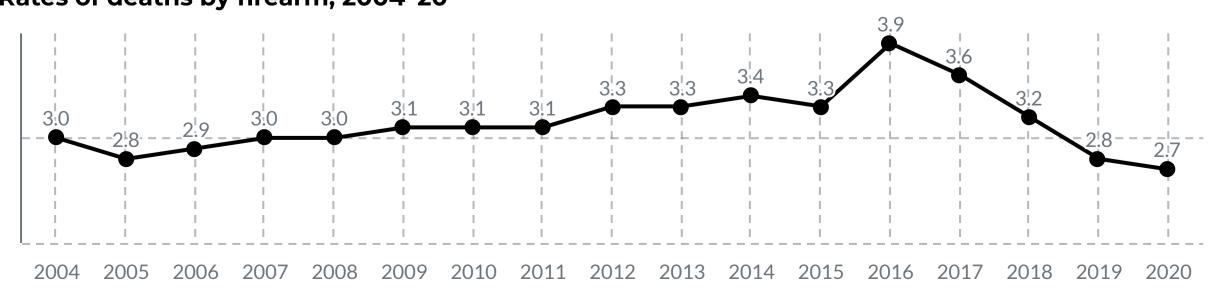
Western **Africa (27%)**



Central

America

Rates of deaths by firearm, 2004–20



The rate of firearm killings in 2020 was **2.7 per** 100,000 population which is the lowest rate registered since 2004



^(63%) ** The database refers to UN Statistics Division (UNSD)-designated subregions.

^{*} Updated in July 2022